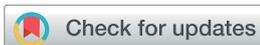


Title	Advances in the synthesis of acyclic peroxides
Authors	O'Sullivan, Timothy P.;Gandhi, Hirenkumar;O'Reilly, Kate;Gupta, Manoj K.;Horgan, Conor C.;O'Leary, Eileen M.
Publication date	2017-03-31
Original Citation	Gandhi, H., O'Reilly, K., Gupta, M. K., Horgan, C., O'Leary, E. M. and O'Sullivan, T. P. (2017) 'Advances in the synthesis of acyclic peroxides', RSC Advances, 7(32), pp. 19506-19556. doi:10.1039/C6RA28489B
Type of publication	Article (peer-reviewed)
Link to publisher's version	10.1039/C6RA28489B
Rights	© The Royal Society of Chemistry 2017. This Open Access Article is licensed under a Creative Commons Attribution 3.0 Unported Licence - <a href="https://creativecommons.org/licenses/by/3.0/">https://creativecommons.org/licenses/by/3.0/</a>
Download date	2025-01-18 02:45:48
Item downloaded from	<a href="https://hdl.handle.net/10468/3931">https://hdl.handle.net/10468/3931</a>



# UCC

**University College Cork, Ireland**  
Coláiste na hOllscoile Corcaigh



Cite this: *RSC Adv.*, 2017, 7, 19506

Received 20th December 2016

Accepted 22nd March 2017

DOI: 10.1039/c6ra28489b

[rsc.li/rsc-advances](http://rsc.li/rsc-advances)

# Advances in the synthesis of acyclic peroxides

H. Gandhi,<sup>ab</sup> K. O'Reilly,<sup>ab</sup> M. K. Gupta,<sup>†ab</sup> C. Horgan,<sup>a</sup> E. M. O'Leary<sup>abc</sup>  
 and T. P. O'Sullivan<sup>id\*abc</sup>

Peroxide-containing compounds are an attractive synthetic target, given their widespread abundance in nature, with many displaying potent antimalarial and antimicrobial properties. This review summarises the many developments in the synthesis of acyclic peroxides, with a particular focus on the past 20 years, and seeks to update organic chemists about these new approaches. The synthetic methodologies have been subdivided into metal-catalysed reactions, organocatalytic reactions, direct oxidation reactions, miscellaneous reactions and enzymatic routes to acyclic peroxides.

## 1 Introduction

Peroxide-containing compounds are an attractive synthetic target, given their widespread abundance in nature, with many displaying potent antimalarial and antimicrobial properties.<sup>1,2</sup> Reliable approaches to peroxide synthesis remain limited, especially for chiral peroxides. Several approaches to the synthesis of peroxide-containing substrates have been established over the years.<sup>3</sup> Schenck introduced the preparation of hydroperoxides in 1948 by the radical addition of singlet oxygen to alkenes.<sup>4,5</sup> Kharasch discovered that transition metals could be employed in the synthesis of hydroperoxides from alkenes, ketones and amines.<sup>6</sup> Lately, various metal-catalysed and organocatalytic routes have been established as highly successful methods for the formation of acyclic chiral and achiral peroxides. Syntheses of cyclic peroxides have been recently reviewed by Terent'ev.<sup>7</sup> This review covers the various breakthroughs in the synthesis of acyclic peroxides, with a focus on the past 20 years, and has been subdivided as follows: 2. Metal-mediated reactions; 3. Organocatalysed reactions; 4. Oxygen- or ozone-mediated reactions; 5. Miscellaneous reactions; 6. Enzymatic catalysis.

## 2 Metal-mediated reactions

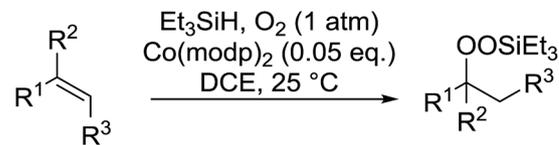
### 2.1 Isayama–Mukaiyama reaction

Much attention has been focused on the metal-catalysed, selective oxygenation of C=C double bonds by molecular oxygen. Isayama and Mukaiyama pioneered the direct peroxidation of olefins with molecular oxygen and triethylsilane

under cobalt catalysis. They were the first to report the smooth and regioselective conversion of alkenes into the corresponding triethylsilylperoxide derivatives in good yields, using a cobalt catalyst in the presence of oxygen and triethylsilane (Table 1).<sup>8</sup> Initial screening studies demonstrated that dichloroethane was the best medium for this reaction, with other solvents, such as benzene and ethyl acetate affording lower yields. Further optimization showed that cobalt 1-morpholinocarbonyl-4,4-dimethylpenta-1,3-dionate [Co(modp)<sub>2</sub>] was the most active among the catalysts tested. Several olefins were subjected to these conditions, and the corresponding triethylsilylperoxides were isolated in high yields (entries 1–5).

In their efforts to elucidate the exact mechanism at play in the Isayama–Mukaiyama reaction, Nojima *et al.* investigated whether Co(III)-alkylperoxy complexes could be employed in the peroxidation of alkene substrates.<sup>9</sup> They found that a Co(III)-cumylperoxy complex **2** did indeed effect the peroxidation of **1** affording silylperoxide **3** and hydroperoxide **4** in yields of 39% and 8% respectively, along with significant amounts of starting material (45%) (Scheme 1). Accordingly, they proposed a catalytic cycle as outlined in Scheme 2. The first step involves

Table 1 Co(II)-mediated peroxygenation of olefins



Entry	R <sup>1</sup>	R <sup>2</sup>	R <sup>3</sup>	Yield
1	Ph	Me	H	95%
2	<i>n</i> -Oct	H	H	80%
3	Me	Me	CH <sub>2</sub> OBz	99%
4	CH <sub>2</sub> NHBz	H	H	88%
5	H	Ph	Bz	85%

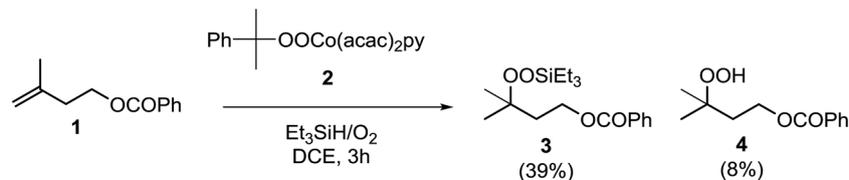
<sup>a</sup>Department of Chemistry, University College Cork, Cork, Ireland. E-mail: [tim.osullivan@ucc.ie](mailto:tim.osullivan@ucc.ie)

<sup>b</sup>Analytical and Biological Chemistry Research Facility, University College Cork, Cork, Ireland

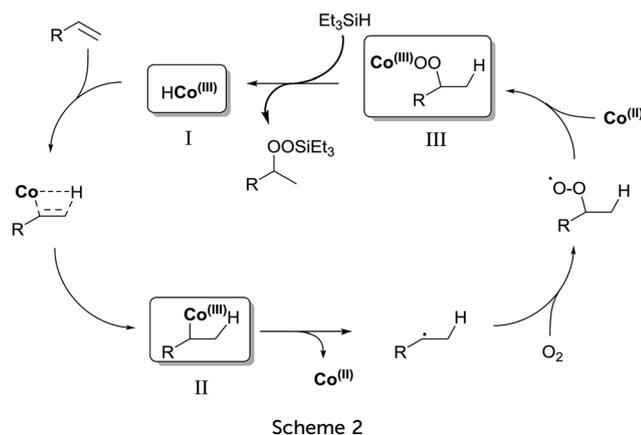
<sup>c</sup>School of Pharmacy, University College Cork, Cork, Ireland

<sup>†</sup> Current address: Department of Chemistry, School of Chemical Sciences, Central University of Haryana, Mahendergarh – 123 031 Haryana, India.





Scheme 1



Scheme 2

insertion of the alkene into the H–Co bond of Co(III)–hydride complex **I** to give Co(III)–alkyl complex **II**. This is followed by homolytic cleavage of the Co–C bond of **II** to give Co(III)–alkylperoxy complex **III**. Finally, **III** undergoes transmetalation with Et<sub>3</sub>SiH, leading to the formation of triethylsilyl peroxide and regeneration of Co(III)–hydride complex **I**.

One of the better catalysts employed in aerobic oxidations is bis(1-morpholinocarbamoyl-4,4-dimethyl-1,3-pentanedio-nato) cobalt(II), Co(modp)<sub>2</sub> (Fig. 1).<sup>10</sup> However, preparation of this catalyst involves a low yielding, three-step synthesis. O'Neill and co-workers reasoned that a structurally similar catalyst derived from 2,2,6,6-tetramethylheptane-3,5-dione, namely Co(thd)<sub>2</sub>, would have comparable electronic properties to Co(modp)<sub>2</sub> and would be easier to prepare.<sup>11</sup> The β-diketonate was prepared in a simple, one-step process and successfully induced the hydroperoxysilylation of unactivated alkenes, outperforming Co(acac)<sub>2</sub> for all substrates tested.

The use of Co(thd)<sub>2</sub> afforded the desired silylperoxides in excellent yields (68–90%) and with high Markovnikov regioselectivity (Table 2). By contrast, Co(acac)<sub>2</sub> was found to be a very poor catalyst for effecting oxidation of alkenes. Utilising different

Co(II) complexes, O'Neill attempted to introduce the hydroperoxysilyl group asymmetrically – however, no asymmetric induction was observed. The hydroperoxysilylation of cyclic allylic alcohols was possible using this methodology (entry 7), with the peroxide products serving as useful precursors to 1,2,4-trioxanes.

Nojima *et al.* investigated the competitive peroxidation of various dienes with a cobalt-derived catalyst and discovered that the relative reactivities of the alkene substrates are influenced by three major factors *i.e.* the stability of the intermediate radical; steric hindrance around the C=C bond; electron density in the C=C bond.<sup>12</sup> Peroxidation of various dienes afforded a mixture of acyclic and cyclic peroxides, with product distribution being dependent on the substitution pattern of the diene substrate (Table 3). Furthermore, by increasing the oxygen concentration, it was found that cyclic 1,2-dioxanes 7 could be formed preferentially (entries 1 *vs.* 2 and 5 *vs.* 6).

Table 2 Co(III)-mediated aerobic hydroperoxysilylation of alkenes

Entry	R <sup>1</sup>	R <sup>2</sup>	R <sup>3</sup>	Yield
1	Ph	H	H	72%
2	Bu	Me	H	80%
3	Me	Ph	H	79%
4	Ph	H	CH <sub>2</sub> OH	88%
5	Ph	H	CH <sub>2</sub> OBz	85%
6	Me	CH <sub>2</sub> OH	H	90%
7				72%

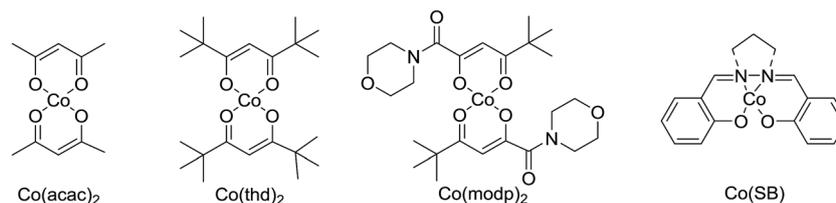


Fig. 1 Comparison of cobalt-based catalysts.



Table 3 Influence of substituents on cobalt-mediated peroxidation

Entry	R <sup>1</sup>	R <sup>2</sup>	Conv.	Yield 6	Yield 7	Yield 8
1	H	H	82%	13%	31%	—
2 <sup>a</sup>	H	H	61%	18%	45%	—
3	H	Me	83%	12%	13%	33%
4	H	Ph	75%	7%	27%	—
5	Me	Me	84%	—	31%	26%
6 <sup>a</sup>	Me	Me	62%	—	64%	8%

<sup>a</sup> 4 atm of oxygen pressure.

Nojima also used both  $\text{Co}(\text{acac})_2$  and  $\text{Co}(\text{modp})_2$  in the synthesis of antimalarial Yingzhaosu A analogues by peroxidation of dienes with atmospheric oxygen and triethylsilane.<sup>13</sup> Using (*S*)-limonene as the test substrate, it was observed that the nature of the solvents, concentration of the substrates and the nature of the catalyst significantly influence the product composition. Further work within the same group outlined the impact of different silane groups on product distribution.<sup>14</sup> The ratio of monocyclic hydroperoxide to bicyclic peroxide depends on the steric bulk on the silanes, with the least bulky silane favouring the formation of monocyclic hydroperoxide **10** (Table 4). The yield of **10** increases from 14% to 48% as the silane group decreases in bulk (entries 3 and 1). The effect of the silane group on product distribution is likely due to the change in rate of metal exchange between the Co-alkylperoxy complex and the silane. In the case of the less bulky  $\text{PhMeSiH}_2$ , the transmetalation with the Co-complex, derived from the regioselective oxidation of the less hindered double bond of limonene, occurs rapidly and as a result the monocyclic silyl peroxide is produced exclusively. The metal exchange with the bulky silane group must be slow for steric reasons and as such the reversible formation of

the peroxy radical, followed by intramolecular cyclisation, leads to the formation of the bicyclic product.

Dussault has successfully employed  $\text{Co}(\text{thd})_2$  in the synthesis of spiro-bisperoxyketals.<sup>15</sup> The key step involves the regioselective, cobalt-mediated hydroperoxysilylation of diene **12** (Scheme 3), affording bisperoxide **13** in 52% yield. DIBAL-H reduction of the acetate group, followed by oxidation to the ketone and subsequent intramolecular ketalisation of the carbonyl group under acidic conditions afforded the desired tetracyclic spiroketal. The authors further demonstrated that the Co-mediated bisdioxygenation could be directly executed on dienones for the synthesis of six- and seven-membered spirocycles.

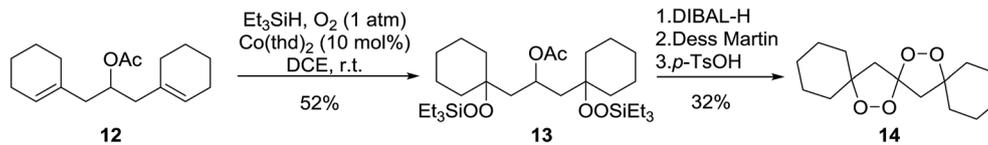
Gemma *et al.* synthesised dihydroplakortin and a series of C10-desethyl analogues using a similar approach.<sup>16</sup> Catalyst  $\text{Co}(\text{thd})_2$  was used for the regioselective hydroperoxysilylation of a quaternary olefinic carbon followed by a one-pot intramolecular ring closure to form a 1,2-dioxane ring. Gemma further extended this methodology to the formation of bicyclic cycloperoxides (Scheme 4).<sup>17</sup> Hydroperoxysilylation was again accomplished with  $\text{Co}(\text{thd})_2$  as the catalyst in the presence of oxygen and triethylsilane in moderate to excellent yields. Subsequent DIBAL-mediated reduction of the lactone, followed by addition of excess trimethylsilyl triflate resulted in simultaneous deprotection of the peroxide group and cyclisation to the target cycloperoxides. Similar synthetic strategies have been employed by Vatèle in the first total synthesis of *seco*-plakortolide E and (–)-*ent*-plakortide I<sup>18</sup> and for the total synthesis of andavadoic acid, a naturally occurring five-membered ring peroxide.<sup>19</sup>

Isayama demonstrated that the combination of  $\text{Co}(\text{acac})_2$  and TBHP efficiently promoted the peroxidation of  $\alpha,\beta$ -unsaturated carboxylic acids and esters (Table 5).<sup>20</sup> Transformation of the carboxylic acid and ester substrates under mild conditions afforded the corresponding  $\alpha$ -triethylsilylperoxy adducts which were then subjected to acidic desilylation to furnish the target  $\alpha$ -hydroperoxides in good yields (entries 1–5), along with smaller amount of the  $\beta$ -hydroperoxides. In the case of ethyl cinnamate, however, the observed regioselectivity was reversed (entry 6).

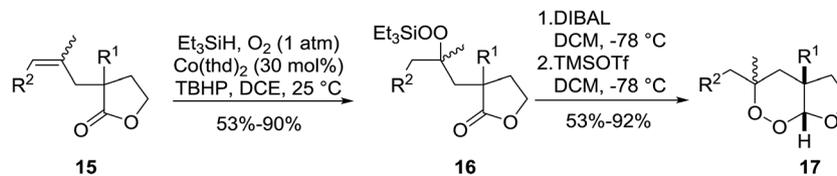
Table 4 Influence of different silane groups on product distribution

Entry	Silane	Reaction time (h)	Yield 10	Yield 11
1	$\text{PhMeSiH}_2$	2	48%	0%
2	$\text{Et}_3\text{SiH}$	2	36%	22%
3	$\text{Ph}_2\text{MeSiH}$	24	14%	21%



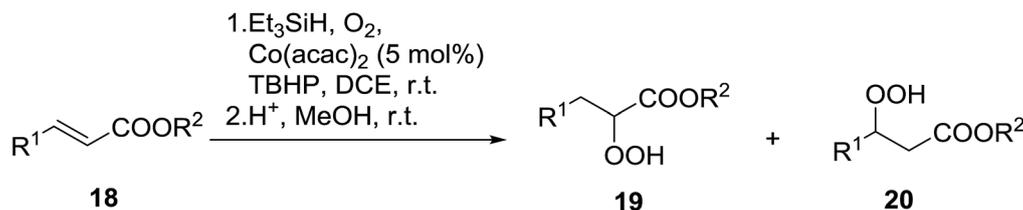


Scheme 3



R<sup>1</sup> = H, Me, Et, *i*-Bu  
 R<sup>2</sup> = H, *n*-Pr, *n*-Bu, 3-pentyl  
 cyclopentyl, cyclohexyl

Scheme 4

Table 5 Cobalt-mediated peroxidation of  $\alpha,\beta$ -unsaturated carboxylic acids and esters

Entry	R <sup>1</sup>	R <sup>2</sup>	Time (h)	Yield 19	Yield 20
1	H	Et	5	55%	0%
2	CH <sub>3</sub>	Et	21	58%	6%
3	CH <sub>3</sub> (CH <sub>2</sub> ) <sub>2</sub>	Me	21	70%	5%
4	CH <sub>3</sub> (CH <sub>2</sub> ) <sub>5</sub>	Me	21	83%	3%
5	CH <sub>3</sub> (CH <sub>2</sub> ) <sub>7</sub>	Me	21	71%	5%
6	Ph	Et	5	0%	82%

In their studies on the hydroperoxidation of conjugated dienes, Sugamoto *et al.* discovered that cobalt porphyrins were more effective catalysts than other cobalt-based systems such as Co(acac)<sub>2</sub>.<sup>21,22</sup> From the former group, cobalt 5,10,15,20-tetrakis(2,6-dichlorophenyl)porphine [Co(tdcpp)] proved the most active. Hydroperoxidation of a range of dienes with conjugated electron-withdrawing groups gave the corresponding  $\gamma$ -hydroperoxy- $\alpha,\beta$ -unsaturated products in moderate to good yields (Table 6). The reaction was highly regioselective for substrates incorporating esters (entries 1–4), amides (entry 5), aldehydes (entries 7–8) and ketones (entry 9). The absence of an electron-withdrawing group led to a dramatic decrease in selectivity and resulted in the formation of an inseparable mixture of products (entry 10). Suitably substituted cyclic dienes were also amenable to hydroperoxidation under these conditions.

In the same paper, the authors go on to describe the conversion of acrylic esters to their  $\alpha$ -hydroperoxy derivatives in consistently high yields (Table 7).

The cobalt-mediated peroxidation of alkenes is well established (*vide supra*). Woerpel *et al.* expanded the scope of this reaction to include silyl enol ethers.<sup>23</sup> Initial studies indicated that peroxidation of triethylsilyl enol ethers, rather than the more labile trimethyl silyl equivalents, resulted in fewer decomposition products, easier purification and higher yields. Further optimisation revealed that a combination of Co(thd)<sub>2</sub> in trifluorotoluene led to an additional increase in yield. Aromatic silyl enol ethers with electron-withdrawing groups afforded higher yields (Table 8, entries 2 and 3) whereas substrates with electron-donating group gave lower yields (entry 1) or complete decomposition (entry 10). This observation may be rationalised on the basis that electron-withdrawing groups stabilise the radical intermediates, thus giving higher yields of the target peroxides. It was also noted that the enolisation step need not be stereoselective, as each component of a mixture of isomeric silyl enol ethers furnished the same product (entries 8 & 9).



Table 6 Hydroperoxidation of conjugated dienes

Entry	R <sup>1</sup>	R <sup>2</sup>	R <sup>3</sup>	R <sup>4</sup>	Yield
1	Me	H	H	CO <sub>2</sub> Et	77%
2	<i>n</i> -Pr	H	H	CO <sub>2</sub> Et	68%
3	Me	Me	H	CO <sub>2</sub> Et	70%
4	Me	H	Et	CO <sub>2</sub> Et	74%
5	Me	H	Et	CONHC <sub>6</sub> H <sub>11</sub>	90%
6	MeO <sub>2</sub> C	H	H	CO <sub>2</sub> Me	65%
7	Me	H	H	CHO	49%
8	<i>n</i> -Bu	H	H	CHO	54%
9	<i>n</i> -Hex	H	H	CO- <i>t</i> -Bu	55%
10	Ph(CH <sub>2</sub> ) <sub>2</sub>	H	H	H	Mixture

Table 7 Hydroperoxidation of acrylic esters

Entry	R <sup>1</sup>	R <sup>2</sup>	Yield
1	H	Cy	72%
2	Me	Cy	80%
3	Bu	Et	78%
4	CO <sub>2</sub> Bu	Bu	81%

## 2.2 Kharasch and related reactions

Beginning in the 1950s, Kharasch and co-workers published a number of seminal papers on radical reactions of organic peroxides.<sup>24–37</sup> This work culminated in the development of a general methodology for the incorporation of peroxy groups

Table 8 Cobalt-catalysed peroxidation of silyl enol ethers

Entry	R <sup>1</sup>	R <sup>2</sup>	Yield
1	4-MeC <sub>6</sub> H <sub>4</sub>	H	67%
2	4-BrC <sub>6</sub> H <sub>4</sub>	H	92%
3	4-NO <sub>2</sub> C <sub>6</sub> H <sub>4</sub>	H	96%
4	2,4-DichloroC <sub>6</sub> H <sub>4</sub>	H	54%
5	CH <sub>2</sub> Bn	H	79%
6	<i>t</i> -Bu	H	76%
7	-CH=CH <sub>2</sub>	H	55%
8	Ph	Ph	63%
9	Ph	Me	69%
10	4-MeOC <sub>6</sub> H <sub>4</sub>	H	—

under transition metal catalysis, typically copper, iron or manganese salts. The versatility of this methodology is illustrated by the diverse range of substrates which can be converted to acyclic peroxides in good to excellent yields (Scheme 5).

Gade and Meder studied 1,3-bis(2-pyridylimino)- and 1,3-bis(2-thiazolylimino)isoindole copper complexes as catalysts for the allylic peroxidation of cyclohexene (Scheme 6).<sup>38</sup> Using commercially available 70% aqueous TBHP, they found that catalysts **29** and **30** effected the peroxidation of cyclohexene with conversions in the range of 80–90%. In general, pyridine-based catalyst **29** was found to more active than thiophene-containing **30** with turnover frequencies of 63 h<sup>-1</sup> and 18 h<sup>-1</sup> respectively. In the absence of the ligands, reactions proceeded very slowly and with poor chemoselectivity.

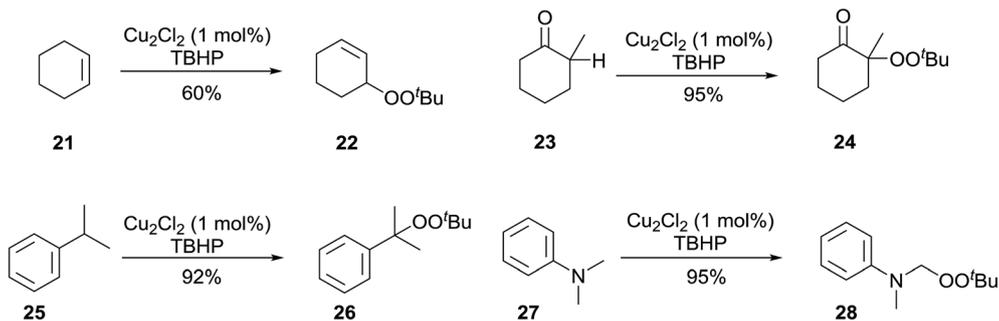
Schulz *et al.* reported one of the first examples for the direct asymmetric peroxidation of prochiral allylic and benzylic C–H substrates with *tert*-butyl hydroperoxide (TBHP) in combination with chiral bisoxazoline–copper complexes (Table 9).<sup>39</sup> A mixture of three, regioisomeric, optically active peroxides were isolated in moderate to good yields with minimal side product formation. Peroxidation of 1-methylcyclohexene (**31a**) with TBHP in the presence of copper(i) triflate and tridentate bisoxazoline ligand **35** led to mixtures of regioisomeric peroxides with (*S*)-**33a** being isolated in an enantiomeric excess of 84% under optimised conditions albeit in a low yield of 9% (Table 9, entry 3). It was observed that lower temperatures favoured isomer **32a** over **33a** while also resulting in higher enantioselectivities (entries 1–3). The reaction was found to be highly substrate dependent, with more sterically hindered substrates affording significantly lower ee's (entries 4 and 5).

Continuing from their work on the peroxidation of β-dicarbonyl compounds to form 1,2,4,5-tetraoxanes,<sup>40</sup> Terent'ev *et al.* observed that transition metals catalyse the selective peroxidation of β-dicarbonyl compounds at the α-position.<sup>41</sup> Following extensive screening studies and reaction optimization, it was discovered that Cu(ClO<sub>4</sub>)<sub>2</sub>·6H<sub>2</sub>O was the most efficient catalyst, outperforming Cu(acac)<sub>2</sub>, Fe(acac)<sub>2</sub> and Mn(OAc)<sub>2</sub>·4H<sub>2</sub>O. A selective, gram-scale method was developed for the synthesis of α-peroxidated derivatives of β-diketones, β-ketoesters and diethyl malonate, with the target compounds recovered in high yields from β-diketones (Table 10, entries 1–5), lower yields from β-keto esters (entries 6–10) and lowest yields from malonates (entries 11–14). The mechanism proceeds by initial complexation of the dicarbonyl with Cu(II), followed by reaction with the *tert*-butylperoxy radical to form the target peroxide and monovalent copper. Subsequent oxidation of Cu(I) by TBHP completes the catalytic cycle.

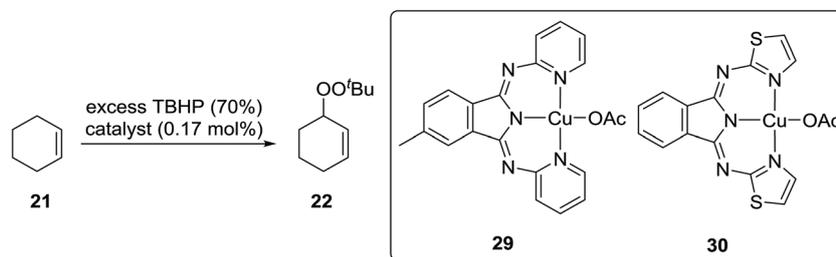
This work was expanded to include aliphatic and aromatic α-substituted malonitriles and β-cyanoesters ester derivatives (Table 11).<sup>42</sup> While a 10 mol% loading of the copper catalyst was sufficient for the peroxidation of the malononitrile substrates (entries 7–11), a higher load of 40–80 mol% was required for the complete conversion of the β-cyanoesters (entries 1–6). The synthesis could be easily scaled up to gram quantities without a decrease in yield.

The Gif-Barton oxidation of several alkylbenzenes was investigated by Minisci *et al.* as a route to various alkyl peroxides (Table 12, entries 1–4).<sup>43,44</sup> The authors conclude that the



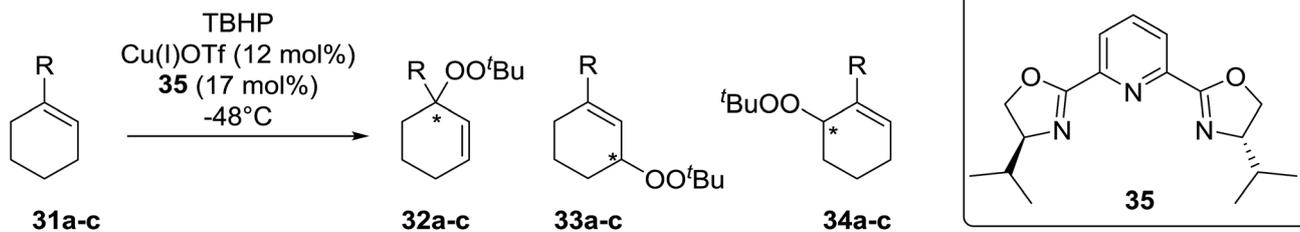


Scheme 5



Scheme 6

Table 9 Asymmetric peroxidation of prochiral allylic compounds



Entry	Substrate	R	Temp. (°C)	Yield (32 : 33 : 34)	ee (32 : 33 : 34)
1	31a	Me	0	25% : 23% : 10%	19% ( <i>R</i> ) : 32% ( <i>S</i> ) : 0
2	31a	Me	-36	26% : 12% : 13%	28% ( <i>R</i> ) : 70% ( <i>S</i> ) : 0
3	31a	Me	-48	31% : 9% : 14%	32% ( <i>R</i> ) : 84% ( <i>S</i> ) : 10%
4	31b	Ph	-20	27% : 54% : 16%	n.d. : 8% ( <i>S</i> ) : n.d.
5	31c	<i>t</i> -Bu	-20	3% : 54% : 10%	n.d. : 16% ( <i>S</i> ) : n.d.

reaction proceeds *via* a radical mechanism with the initial formation of  $t\text{BuO}^\bullet$ , followed by hydrogen abstraction and the generation of a benzylic radical as a key reaction intermediate. This pathway was confirmed by the addition of  $\alpha$ -methylstyrene as a radical trap.

These findings were further developed into a free-radical oxidative alkylation, arylation and acylation of acrylonitrile using TBHP under Cu(II) catalysis.<sup>45</sup> The reaction is compatible with a variety of substrates including cyclohexane, adamantane, toluene and benzaldehyde (Table 13, entries 1–8). While the alkylation reaction resulted in a mixture of acyclic peroxides (entries 1–3), the corresponding acylation reactions furnished **38** as a single regioisomer (entries 7 and 8).

Introduction of a peroxide functionality into an alkane backbone in a synthetically useful manner is a challenging goal. Shul'pin *et al.* discovered that cyclohexane was susceptible to hydroperoxidation when oxidised with peroxyacetic acid (PAA) and a copper complex –  $\text{Cu}(\text{MeCN})_4\text{BF}_4$  – with trace formation of side products cyclohexanol and cyclohexanone (Scheme 7).<sup>46</sup> It was proposed that oxidation with PAA is induced *via* the attack of species  $\text{HO}^\bullet$  or  $\text{CH}_3\text{C}(\text{=O})\text{O}^\bullet$  on the alkane. On switching the oxidising agent to TBHP, a change in the selectivity of the reaction was observed with cyclohexanol being formed as the major product.

Shul'pin later described the first, non-transition metal-catalysed peroxidation of alkanes using hydrogen peroxide in



Table 10 Copper-catalysed peroxidation of  $\beta$ -dicarbonyl compounds

Entry	R <sup>1</sup>	R <sup>2</sup>	R <sup>3</sup>	Yield
1	Me	Me	Bn	73%
2	Me	Me	4-NO <sub>2</sub> -C <sub>6</sub> H <sub>4</sub> CH <sub>2</sub>	46%
3	Me	Me	Allyl	57%
4	Me	Me	MeC(O)(CH <sub>2</sub> ) <sub>2</sub>	51%
5	Me	Me	EtOC(O)(CH <sub>2</sub> ) <sub>2</sub>	75%
6	Me	OEt	Bn	89%
7	Me	OEt	4-NO <sub>2</sub> -C <sub>6</sub> H <sub>4</sub> CH <sub>2</sub>	53%
8	Me	OEt	NC(CH <sub>2</sub> ) <sub>2</sub>	66%
9	Me	OEt	MeC(O)(CH <sub>2</sub> ) <sub>2</sub>	37%
10	Me	OEt	<i>n</i> -Bu	78%
11	OEt	OEt	Bn	67%
12	OEt	OEt	Allyl	52%
13	OEt	OEt	NC(CH <sub>2</sub> ) <sub>2</sub>	51%
14	OEt	OEt	MeC(O)(CH <sub>2</sub> ) <sub>2</sub>	37%

Table 11 Copper-catalysed peroxidation of  $\beta$ -cyanoesters and malononitriles

Entry	R <sup>1</sup>	R <sup>2</sup>	Yield
1	CO <sub>2</sub> Et	Bn	81%
2	CO <sub>2</sub> Et	4-Cl-C <sub>6</sub> H <sub>4</sub> CH <sub>2</sub>	71%
3	CO <sub>2</sub> Et	4-MeO-C <sub>6</sub> H <sub>4</sub> CH <sub>2</sub>	63%
4	CO <sub>2</sub> Et	EtO <sub>2</sub> C(CH <sub>2</sub> ) <sub>2</sub>	64%
5	CO <sub>2</sub> Et	Allyl	64%
6	CO <sub>2</sub> Et	MeC(O)CH <sub>2</sub>	83%
7	CN	Bn	94%
8	CN	4-Cl-C <sub>6</sub> H <sub>4</sub> CH <sub>2</sub>	89%
9	CN	4-MeO-C <sub>6</sub> H <sub>4</sub> CH <sub>2</sub>	68%
10	CN	<i>i</i> -Pr	78%
11	CN	Cyclopentyl	69%

the presence of a catalytic amount of Al(NO<sub>3</sub>)<sub>3</sub>·9H<sub>2</sub>O.<sup>47</sup> Starting with test substrate cyclooctane **44** the corresponding hydroperoxide **45** was isolated in 31% yield after 10 hours at 60 °C along with trace amounts of cyclooctanone and cyclooctanol (Scheme 8). Only negligible amounts of the oxygenated products were recovered in the absence of the aluminium catalyst.

Due to their Bronsted and Lewis acidities, both in their natural and ion-exchanged forms, clays often function as efficient catalysts for organic transformations. Choudary *et al.* developed a mild and selective hydroperoxidation of aralkanes using calcined ZnCrCO<sub>3</sub>-HTlc (hydrotalcite-like compounds)

Table 12 Gif-Barton oxidation of alkylbenzenes with TBHP

Entry	R <sup>1</sup>	R <sup>2</sup>	R <sup>3</sup>	Yield
1	Ph	H	H	45%
2	Ph	Me	H	62%
3	Ph	Me	Me	80%
4	4-MeC <sub>6</sub> H <sub>4</sub>	Me	Me	20%

with the aid of TBHP.<sup>48</sup> The clay catalyst may be recovered and reused after the reaction by simple filtration and the recovered catalyst shows consistent efficiency. The method is quite efficient in the case of tertiary alkanes (Table 14, entry 7) but more moderate yields were obtained in case of primary aralkanes (entries 1 & 2). Use of hydrogen peroxide resulted in poor conversions and selectivity. The presence of an optimum amount of water (90% TBHP) was found to be essential for the higher selectivity at the highest conversion (entry 2 vs. entry 3) which may be attributed to the stabilisation of the hydroperoxide products from further decomposition.

Sudalai and Nikalje have demonstrated that Ru(III)-exchanged montmorillonite K10 clay is a mild and efficient catalyst for benzylic peroxidation.<sup>49</sup> Using optimised conditions of two equivalents of TBHP in acetonitrile, Ru-exchanged catalysts exhibited higher activity and selectivity than either Mn- or Cu-exchanged clays. Various alkyl arenes were transformed to the corresponding alkyl peroxides in moderate to good yields (Table 15, entries 1–6). The reaction showed a notable preference for selective oxidation of one methyl group only in the cases of the xylenes (entries 2 and 3) and for methine oxidation over methyl oxidation in the case of ethylbenzene (entry 4). Selective oxidation at the  $\alpha$ -positions of tetrahydrofuran and 3,4-dihydropyran was similarly successful (entries 7 and 8).

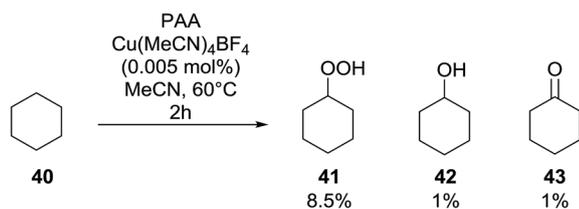
Nishimura and co-workers have investigated the influence of different ruthenium catalysts on the product distribution for the oxidation of aromatic alkenes.<sup>50</sup> Oxidation of various styrenes with TBHP in the presence of triethylamine and Ru(II)-bipyridylsilylated montmorillonite (bpy-mont) afforded several products, but with bisperoxide **47** as the major product (Table 16, entries 1–3). Switching to a homogeneous catalyst was accompanied by a significant increase in yield of **47** (entries 4–6). Interestingly, repeating the Ru(II)-(bpy-mont)-catalysed reactions in the absence of triethylamine afforded hydroperoxide **50** almost exclusively (entries 7 and 8). Triethylamine serves to accelerate the generation of the reactive species Ru(IV)=O while also enhancing the nucleophilicity of TBHP. In the absence of triethylamine, an intermediate benzyl radical reacts with oxygen forming a peroxy radical and the subsequent hydrogen abstraction from TBHP results in the formation of hydroperoxide **50**.

Karim *et al.* investigated the allylic oxidation of  $\alpha$ -pinene **51** with TBHP and found that peroxide products **52** and **53** were



Table 13 Cu(II)-mediated free-radical oxidative alkylation, arylation and acylation of acrylonitrile

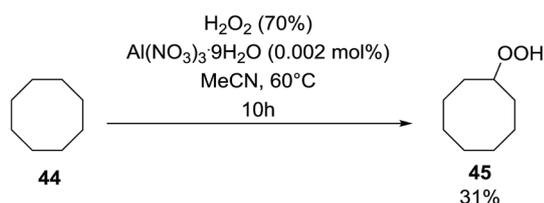
Entry	R	Yield 38	Yield 39
1	Cyclohexyl	36%	12%
2	Bn	16%	10%
3	Dioxanyl	13%	10%
4	1-Admantyl	44%	—
5	$\alpha$ -Tetrahydrofuranyl	80%	—
6	Ph	15%	—
7	Ph-C(O)	43%	—
8	<i>n</i> -C <sub>3</sub> H <sub>7</sub> -C(O)	40%	—



Scheme 7

obtained in moderate yields of 16% and 28% respectively in the absence of a catalyst (Scheme 9).<sup>51</sup> The addition of a catalytic amount of palladium acetate led to significant increase in yields and a switch in preference of products, with 52 and 53 being isolated in yields of 32% and 22% respectively. The mode of addition of TBHP was found to be crucial: the addition of TBHP at once favours formation of the peroxides whereas dropwise addition promotes the formation of the side products verbenol and verbenone.

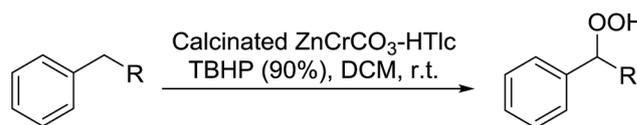
A novel, palladium-catalysed oxidation of olefins under basic conditions was developed by Corey and Yu.<sup>52</sup> Numerous olefinic substrates bearing allylic hydrogens were successfully transformed into alkyl peroxide products with only minor competition from the epoxidation side reaction (Table 17, entries 1–5). The addition of a catalytic amount of BINAP prevented unwanted deposition of metallic palladium and facilitated the conversion of Pd(0) to Pd(II) (entries 4 and 5). The choice of palladium ligand was critical to the reaction outcome, with



Scheme 8

palladium trifluoroacetate affording a regioisomeric peroxide as the major product, most likely as the result of the peroxypalladation of the olefinic bond (entries 6 vs. 1).

Pan *et al.* have reported a novel and facile palladium-catalysed tandem bisperoxidation/C–H activation of olefins.<sup>53</sup> They found that a combination of palladium acetate and TBHP in acetic acid afforded the highest yields of bisperoxyoxindoles (Table 18, entries 1–13). The reaction tolerated both electron-donating (entries 2–4, 12 and 13) and electron-withdrawing groups (entries 5–11). The latter substrates included *ortho*-halogenated rings, which indicates that this is a novel palladium-catalysed process which is distinct from the oxindole syntheses described by Hartwig<sup>54</sup> and Kündig.<sup>55</sup> The authors

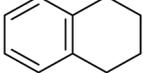
Table 14 Hydroperoxidation of aralkanes using calcinated ZnCrCO<sub>3</sub>-HTlc and TBHP

Entry	Substrate	Product conversion	Hydroperoxide yield (based on NMR)
1	Phenyl methane	20%	33%
2	1-Phenyl ethane	40%	87%
3	1-Phenyl ethane <sup>a</sup>	10%	98%
4	1-Phenyl ethane <sup>b</sup>	45%	38%
5	1-Phenyl ethane <sup>c</sup>	30%	60%
6	1-Phenyl propane	25%	79%
7	2-Phenyl propane	60%	98%
8	1-Phenyl butane	22%	70%
9	Fluorene	40%	30%
10	2-Naphthyl ethane	37%	79%
11	Diphenyl methane	37%	33%
12	Indan	56%	34%

<sup>a</sup> 70% aqueous TBHP used. <sup>b</sup> Uncalcined sample used as catalyst. <sup>c</sup> 30% hydrogen peroxide used as an oxidant and *tert*-butanol as a solvent.

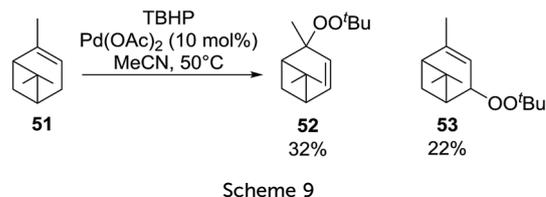


Table 15 Peroxidation of C–H bonds over Ru-mont K10 clay

Entry	R <sup>1</sup>	R <sup>2</sup>	Yield
1	Ph	H	60%
2	2-MeC <sub>6</sub> H <sub>4</sub>	H	76%
3	4-MeC <sub>6</sub> H <sub>4</sub>	H	47%
4	Ph	Me	54%
5	2-ClC <sub>6</sub> H <sub>4</sub>	H	76%
6			50%
7			45%
8			70%

note, however, that the reaction was unsuccessful with *N*-methyl substituted substrates.

Manganese triacetate has been found to be an effective catalyst for the bisperoxidation of styrenes by Terent'ev and co-workers.<sup>56</sup> A range of manganese salts of different oxidation states were initially screened and several were found to catalyse the bisperoxidation of styrene with TBHP. The reaction was optimised using manganese triacetate in acetonitrile which afforded the highest yields. Several styrene substrates were subjected to these optimised conditions and the target bis-



peroxides were isolated in yields of 51–75% (Table 19, entries 1–8). Styrenes bearing electron-donating (entries 5 and 6) or electron-withdrawing (entry 8) substituents were equally amenable to peroxidation.

Scettri and co-workers have reported a new method for the racemic peroxidation of furan side chains using a molybdenum catalyst.<sup>57</sup> During their studies on the Mo(CO)<sub>6</sub>-catalysed oxidation of furan derivatives to *E*- and *Z*-enediones, they found that formation of *E*-enediones **55** was preferred over peroxyfurans **56** (Scheme 10). However, with **54b** as their substrate and on increasing the equivalents of TBHP from one to three, the authors obtained peroxyfuran **56b** as the major product in a yield of 55%. Interestingly, the enediones **55a-b** could be directly converted to the corresponding peroxyfuran derivatives **57a-b** under similar reactions conditions in yields of 58% and 59% respectively.

The difunctionalisation of alkenes to introduce a peroxide and another functional group, such as a carbonyl, is a challenging reaction. Li and co-workers published a novel, iron-catalysed, three-component carbonylation–peroxidation reaction of alkenes, aldehydes and hydroperoxides to form β-peroxyketones in moderate to high yields of 39–93% (Table 20).<sup>58</sup> Both aromatic aldehydes (entries 1–5) and aliphatic aldehydes (entries 6–13) were coupled to aryl-substituted alkenes. The reaction proceeds by way of a radical mechanism involving initial carbonylation *via* an acyl radical intermediate, followed by coupling with a *t*-

Table 16 Ru-catalysed oxidation of aromatic alkenes with TBHP

Entry	R	Catalyst	Et <sub>3</sub> N mL	Isolated yields			
				47	48	49	50
1	H	Ru(II)-bpy-mont	0.1	30%	13%	—	—
2	Me	Ru(II)-bpy-mont	0.1	33%	11%	10%	—
3	Ph	Ru(II)-bpy-mont	0.1	59%	19%	8%	Trace
4	Ph	RuCl <sub>2</sub> -bpy-(CO <sub>2</sub> )	0.1	69%	19%	5%	Trace
5	Ph	RuCl <sub>2</sub> -bpy-2H <sub>2</sub> O	0.1	71%	11%	5%	Trace
6	Ph	[RuCl <sub>2</sub> (CO <sub>2</sub> ) <sub>n</sub> ]	0.1	63%	24%	5%	2%
7	Me	Ru(II)-bpy-mont	—	tr	tr	1%	70%
8	Ph	Ru(II)-bpy-mont	—	tr	—	18%	79%



Table 17 Palladium-catalysed peroxidation of cyclic olefins under basic conditions

$\text{Pd(OAc)}_2$  (5 mol%)  
 $\text{BINAP}$  (5 mol%)  
 $\text{K}_2\text{CO}_3$  (25 mol%)  
 $\text{TBHP}$  (5 eq.)  
 $\text{CH}_2\text{Cl}_2$ ,  $0^\circ\text{C}$

Entry	Substrate	Time (h)	Product	Yield
1		40		75%
2		72		62%
3		72		68%
4 <sup>a</sup>		72		65%
5 <sup>a</sup>		48		63%
6 <sup>b</sup>		24		40%

<sup>a</sup> Catalytic amount of BINAP added. <sup>b</sup> TBHP, Pd(OCOFCF<sub>3</sub>)<sub>2</sub>, NaH<sub>2</sub>PO<sub>4</sub>, CH<sub>2</sub>Cl<sub>2</sub>.

butylperoxy radical, thereby accounting for the high regioselectivity. Interestingly, the addition of base to the reaction leads to the formation of  $\alpha,\beta$ -epoxyketones, thus providing a convenient one-pot method for the preparation of complex epoxides.

This methodology was also applied to the synthesis of  $\alpha$ -ester- $\beta$ -keto peroxides from  $\alpha,\beta$ -unsaturated esters incorporating a terminal olefinic bond (Table 21).<sup>59</sup> The optimised conditions were compatible with a wide variety of unsaturated esters and afforded the target peroxides in good to excellent yields (entries 1–10). This included Baylis–Hillman products bearing O-protected groups (entries 8–10). A range of aldehyde substrates were also tolerated including aromatic (entries 11–15), heteroaromatic (entries 16–18) and aliphatic aldehydes (entry 19). The transformation of formamides (entry 20) was similarly successful.

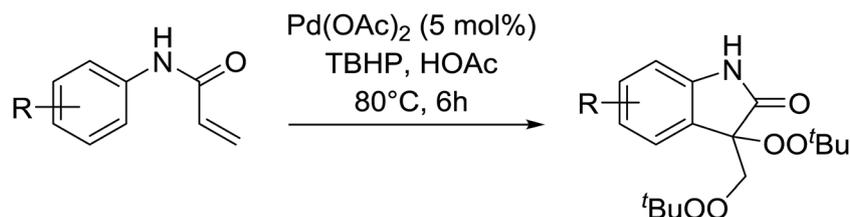
The application of this strategy to tri- and tetra-substituted acrylates constitutes a concise synthetic route to densely functionalised peroxides (Table 22). The target peroxides were efficiently prepared using internal alkenes bearing a  $\beta$ -alkyl (entries 1–3, 7–11),  $\beta$ -phenyl (entries 4–6, 13) or  $\beta$ -ester group (entry 12) in

excellent yields. In general, aromatic aldehydes showed lower reactivity than aliphatic aldehydes (entries 1 & 4 vs. entries 2 & 3).

In a similar vein, Loh and Cheng investigated the metal-catalysed coupling reaction of 1,3-enynes with alcohols.<sup>60</sup> The highest yields of  $\beta$ -peroxy alcohols were recorded with elemental copper or cobalt acetate as catalysts (Table 23). 1,3-Enynes bearing different silyl protecting groups were well accommodated and furnished the corresponding peroxides in 33–68% yields (entries 1–4) with Cu, whereas reactions with Co(OAc)<sub>2</sub> returned better yields (51–73%). Both aromatic (entries 5–9) and aliphatic (10–12) enynes were suitable substrates for this transformation. It was further observed that aliphatic primary (entries 14–16) and secondary (entries 17–21) alcohols were amenable to these conditions, albeit with poorer yields for the former. It was also noted that increasing the chain length of the alcohol was accompanied by decreasing catalyst activity (entries 17 vs. 18 & 20 vs. 21). The proposed mechanism begins with metal-catalysed generation of *tert*-butyloxy/peroxy radicals followed by hydrogen

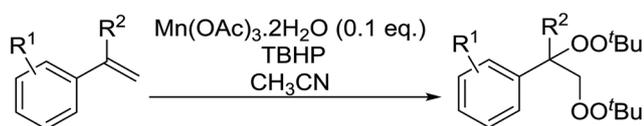


Table 18 Palladium-catalysed tandem bisperoxidation/C–H activation of olefins



Entry	R	Yield
1	H	70%
2	2-Me	96%
3	3-Me	90%
4	4-Me	81%
5	2-Br	64%
6	3-Br	54%
7	2,4-Dibromo	46%
8	2-Cl	62%
9	4-Cl	78%
10	2,4-Dichloro	54%
11	2,3-Dichloro	69%
12	2-MeO	86%
13	4-MeO	78%

Table 19 Manganese-catalysed bisperoxidation of styrenes



Entry	R <sup>1</sup>	R <sup>2</sup>	Yield
1	H	H	75%
2	H	Me	56%
3	4-Me	H	63%
4	4- <i>t</i> -Bu	H	61%
5	4-MeO	H	46%
6	2-MeO	H	50%
7	H	Ph	52%
8	4-Cl	H	51%

abstraction from the alcohol to generate an  $\alpha$ -hydroxy carbon radical. Attack of this radical on the olefinic double bond is followed by coupling with a *tert*-butylperoxy radical to afford the  $\beta$ -peroxy alcohol product.

Patel *et al.* have developed a copper(I)-promoted cycloalkylation–peroxidation strategy involving cycloalkanes, TBHP and coumarins.<sup>61</sup> Coumarins bearing both electron-withdrawing (Table 24, entries 2–6) and electron-donating groups (entries 7–8) were converted to the cycloalkylated  $\alpha$ -peroxy products in moderate to good yields. The methodology was equally applicable to other 3-acyl/aroyl substituted coumarins (entries 9–11). While cyclopentane was tolerated in place of cyclohexane (entry 12), the use of cyclooctane resulted in the formation of an unwanted cycloalkylated  $\alpha$ -hydroxy

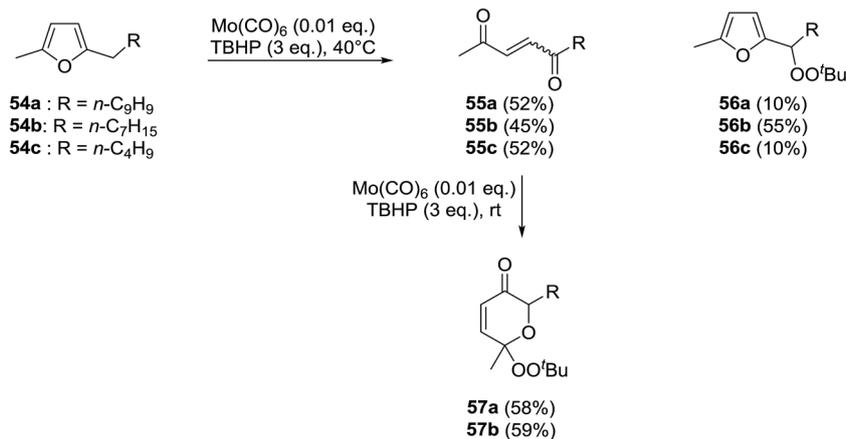
product. This methodology was further expanded to include ester-substituted coumarins (entries 13–20).

The oxidative carbonylation of styrenes with aldehydes using a vanadium catalyst and TBHP was studied by Weng and co-workers.<sup>62</sup> Electron-deficient vanadyl species were found to favour  $\beta$ -peroxidation–carbonylation whereas electron-rich vanadyl species resulted in  $\beta$ -hydroxylation–carbonylation. Accordingly, treatment of a range of styrenes and aldehydes with vanadyl dichloride and TBHP furnished  $\beta$ -peroxyketones in good to excellent yields (Table 25, entries 1–12). The lowest yields were recorded for electron rich (entry 3) or hindered (entry 7) aldehydes. Aromatic (entries 1–6), heteroaromatic (entries 8–9) and aliphatic aldehydes (entry 10) were transformed under these conditions. Variation of the styrene precursors, *via* the ring substituents (entries 11–14) or *via* the  $\alpha$ -substituents (entries 15–17), was likewise tolerated.

### 2.3 Peroxidation of alkenes

Barrett *et al.* have developed a novel immobilised, recyclable catalyst for photooxygenation reactions.<sup>63</sup> The so-called ROMPsphere (Ring-Opening Metathesis Polymer) catalyst, which is based around polymeric zinc *seco*-porphyrazines, was screened against several alkenes in the singlet oxygen ene reaction (Table 26). For simple substrates, high yields of hydroperoxides were obtained (entries 1 and 2) whereas for more complex alkenes, extended reaction times were required (entry 3). Longer reaction times were accompanied by decomposition of the catalyst due to degradation of the ROM alkene backbone. The ROMPsphere catalyst was also found to successfully catalyse the conversion of 1,3-dienes into cycloperoxides in good yields.





Scheme 10

Table 20 Iron-catalysed carbonylation–peroxidation of alkenes

Entry	R <sup>1</sup>	R <sup>2</sup>	R <sup>3</sup>	Isolated yield
1	H	Ph	Ph	75%
2	Me	Ph	Ph	74%
3	Ph	Ph	Ph	93%
4	H	Naphthyl	Ph	52%
5	H	Pyridyl	Ph	39%
6	H	Ph	Cyclopropyl	75%
7	Me	Ph	Cyclopropyl	84%
8	Ph	Ph	Cyclopropyl	89%
9	H	Ph	<i>n</i> -Bu	75%
10	H	4- <sup>t</sup> Bu-C <sub>6</sub> H <sub>4</sub>	<i>n</i> -Bu	69%
11	H	4-Br-C <sub>6</sub> H <sub>4</sub>	<i>n</i> -Bu	70%
12	Me	Ph	<i>n</i> -Bu	83%
13	Ph	Ph	<i>n</i> -Bu	83%

hydroperoxy adducts in excellent yields (Table 28, entries 2–10). The presence of the catalyst proved crucial, as no product was obtained in its absence (entry 1). Increasing the reaction times or replacing manganese acetate with cerium ammonium nitrate was accompanied by the formation of significant amounts of the 4-hydroxylated by-products.

5-Monosubstituted barbituric acids were also amenable to oxidation under these conditions and the corresponding hydroperoxides were isolated in good to excellent yields (Table 29, entries 1–5).<sup>67</sup> Prolonged reaction times or the use of

Table 21 Iron-catalysed carbonylation–peroxidation of terminal  $\alpha,\beta$ -unsaturated esters

Entry	R <sup>1</sup>	R <sup>2</sup>	R <sup>3</sup>	Isolated yield
1	Me	Allyl	Ph	70%
2	Me	(CH <sub>2</sub> ) <sub>2</sub> OH	Ph	61%
3	Ph	Et	Ph	82%
4	NHAc	Me	Ph	65%
5	CH <sub>2</sub> CO <sub>2</sub> Me	Me	Ph	70%
6	CH <sub>2</sub> OMe	Me	Ph	80%
7	CH <sub>2</sub> OAc	Me	Ph	79%
8	CH(Ph)OAc	Me	Ph	94%
9	CH(Ph)OBoc	Me	Ph	84%
10	CH(Ph)OTBSMe	Me	Ph	89%
11	Me	Bn	4-MeO-C <sub>6</sub> H <sub>4</sub>	75%
12	Me	Bn	4-Me-C <sub>6</sub> H <sub>4</sub>	78%
13	Me	Bn	4-Br-C <sub>6</sub> H <sub>4</sub>	72%
14	Me	Bn	4-AcNH-C <sub>6</sub> H <sub>4</sub>	58%
15	Me	Bn	4-NC-C <sub>6</sub> H <sub>4</sub>	46%
16	Me	Bn	3-Indolyl	63%
17	Me	Bn	2-Thienyl	56%
18	Me	Bn	2-Furyl	45%
19	Me	Bn	<i>n</i> -Bu	72%
20	Me	Bn	NMe <sub>2</sub>	45%

Employing copper nitrates as the catalyst, Johnson *et al.* have developed a mild and efficient method for the hydroperoxidation of Meldrum's acid.<sup>64</sup> The optimised reaction conditions proved tolerant to a variety of potentially vulnerable functional groups including alkenes, terminal and internal alkynes, arenes, tertiary benzylic C–H bonds and esters (Table 27, entries 1–12). In most cases, hydroperoxide products were obtained in over 90% purity after a simple aqueous work up. Both olefins (entries 10 and 11) and barbituric acids (entry 12) were transformed under these conditions.

4-Hydroperoxy-1,2-diphenyl-pyrazolidine-3,5-diones are promising candidates as potential nonsteroidal anti-inflammatory agents.<sup>65</sup> Nishino and co-workers have successfully demonstrated the aerobic oxidation of 1,2-diphenylpyrazolidine-3,5-diones in the presence of catalytic amount of manganese acetate.<sup>66</sup> The introduction of the hydroperoxy group was accomplished for a range of different substrates affording the 4-



**Table 22** Iron-catalysed carbonylation–peroxidation of internal  $\alpha,\beta$ -unsaturated esters

Entry	R <sup>1</sup>	R <sup>2</sup>	R <sup>3</sup>	R <sup>4</sup>	R <sup>5</sup>	Isolated yield
1	H	Me	Me	Me	Ph	55%
2	H	Me	Me	Me	<i>n</i> -Bu	64%
3	H	Me	Me	Me	Cyclopropyl	92%
4	H	Ph	COOMe	Me	Ph	30%
5	H	Ph	COOMe	Et	<i>n</i> -Bu	75%
6	H	Ph	COOMe	Et	<i>n</i> -Pr	74%
7	H	Me	COOEt	Et	<i>n</i> -Bu	91%
8	H	Me	COOEt	Et	<i>n</i> -Pr	87%
9	H	<i>n</i> -Pr	COOEt	Et	<i>n</i> -Pr	87%
10	H	<i>i</i> -Pr	COOEt	Et	<i>n</i> -Pr	64%
11	H	Me	C(O)Me	Et	<i>n</i> -Pr	63%
12	H	CO <sub>2</sub> Me	CH <sub>2</sub> CO <sub>2</sub> Me	Me	Ph	90%
13	H	Ph	CN	Me	Ph	90%

cerium in place of manganese were again associated with formation of the alcohol by-product.

The same methodology was optimised for 3-substituted 2,4-pyrrolidinediones by Nishino and Haque.<sup>68</sup> Various 3-alkyl-2,4-pyrrolidinediones were oxidised in the presence of a catalytic amount of manganese acetate, affording the target hydroperoxides in excellent yields (Table 30, entries 1–16). Although the hydroperoxides were mostly isolated as colourless solids, they were generally unstable and gradually decomposed at ambient temperature in air within 2 or 3 days.

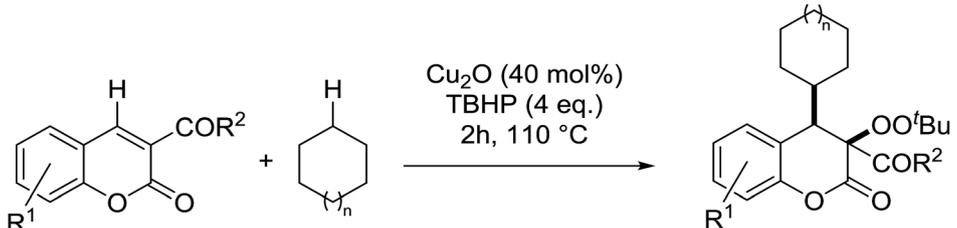
In parallel work, Nishino demonstrated the aerobic oxidation of a two component mixture containing 1,2-disubstituted pyrrolidine-3,5-diones and alkenes in the presence of catalytic amount of Mn(III) acetate, producing 4,4-bis(2-hydroperoxyalkyl)pyrrolidine-3,5-diones in good to excellent yields (Table 31).<sup>66</sup> When 1,2-diphenyl-3,5-pyrrolidinedione was the substrate, the highest yields were recorded with 0.1 equivalents of the catalyst (entries 1–11). By contrast, when the corresponding 1,2-phenylbenzyl-pyrrolidine-3,5-diones (entries 12–14) or 1,2-bisbenzyl-pyrrolidine-3,5-diones (entries 16–18) were subjected to the same conditions, higher loadings of the catalyst were required for reaction completion.

**Table 23** Synthesis of  $\beta$ -peroxyalcohols from enynes and alcohols

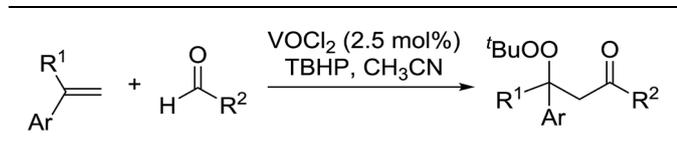
Entry	R <sup>1</sup>	R <sup>2</sup>	<i>n</i> <sup>1</sup>	<i>n</i> <sup>2</sup>	Yield	
					Cu	Co(OAc) <sub>2</sub>
1	Ph <sub>3</sub> Si	Me	0	1	68%	73%
2	TIPS	Me	0	1	36%	66%
3	TBDMS	Me	0	1	50%	56%
4	TES	Me	0	1	33%	51%
5	Ph	Me	0	1	58%	52%
6	4-ClC <sub>6</sub> H <sub>4</sub>	Me	0	1	51%	47%
7	4-BrC <sub>6</sub> H <sub>4</sub>	Me	0	1	58%	44%
8	4-FC <sub>6</sub> H <sub>4</sub>	Me	0	1	51%	52%
9	2-FC <sub>6</sub> H <sub>4</sub>	Me	0	1	43%	61%
10	Cyclopentyl	Me	0	1	35%	39%
11	Cyclohexyl	Me	0	1	38%	41%
12	Cyclohexyl	Me	1	1	42%	33%
13	Ph	Me	2	1	63%	42%
14	Ph <sub>3</sub> Si	H	0	0	26%	44%
15	Ph <sub>3</sub> Si	H	0	1	55%	42%
16	Ph <sub>3</sub> Si	H	0	2	40%	35%
17	Ph <sub>3</sub> Si	Me	0	0	62%	69%
18	Ph <sub>3</sub> Si	Me	0	3	40%	55%
19	Ph <sub>3</sub> Si	Et	0	1	35%	58%
20	Ph <sub>3</sub> Si	<i>i</i> -Pr	0	0	55%	50%
21	Ph <sub>3</sub> Si	<i>i</i> -Bu	0	0	39%	32%
22	Ph <sub>3</sub> Si	CH <sub>2</sub> Bn	0	0	57%	57%



Table 24 Copper-promoted difunctionalisation of coumarins



Entry	R <sup>1</sup>	R <sup>2</sup>	n	Yield
1	H	Me	1	60%
2	6-Cl	Me	1	63%
3	6-Br	Me	1	59%
4	6-NO <sub>2</sub>	Me	1	67%
5	6,8-Dichloro	Me	1	61%
6	6,8-Dibromo	Me	1	58%
7	8-MeO	Me	1	65%
8	7-MeO	Me	1	42%
9	H	Et	1	64%
10	H	<i>n</i> -Bu	1	62%
11	H	Ph	1	68%
12	H	Me	0	46%
13	H	OEt	1	42%
14	6-Cl	OEt	1	51%
15	6-Br	OEt	1	42%
16	6,8-Dichloro	OEt	1	57%
17	6,8-Dibromo	OEt	1	50%
18	H	OEt	1	56%
19	H	OMe	1	40%
20	H	OMe	3	38%

Table 25 Vanadyl-catalysed  $\beta$ -oxidative carbonylation of styrenes with aldehydes

Entry	Ar	R <sup>1</sup>	R <sup>2</sup>	Time (h)	Yield
1	Ph	H	4-MeC <sub>6</sub> H <sub>4</sub>	1	74%
2	Ph	H	2-MeC <sub>6</sub> H <sub>4</sub>	1	73%
3	Ph	H	4-MeOC <sub>6</sub> H <sub>4</sub>	1.5	56%
4	Ph	H	4-ClC <sub>6</sub> H <sub>4</sub>	1	75%
5	Ph	H	3-ClC <sub>6</sub> H <sub>4</sub>	1	74%
6	Ph	H	4-BrC <sub>6</sub> H <sub>4</sub>	1	74%
7	Ph	H	1-Naphthyl	1	67%
8	Ph	H	2-Thienyl	1	78%
9	Ph	H	2-Furyl	1	75%
10	Ph	H	Cyclohexyl	1	72%
11	4-MeC <sub>6</sub> H <sub>4</sub>	H	Ph	1.5	72%
12	4-MeOC <sub>6</sub> H <sub>4</sub>	H	Ph	2	68%
13	4-BrC <sub>6</sub> H <sub>4</sub>	H	Ph	1.5	70%
14	2-Naphthyl	H	Ph	1.5	59%
15	Ph	CH <sub>3</sub>	4-MeC <sub>6</sub> H <sub>4</sub>	2	81%
16	Ph	Ph	4-MeC <sub>6</sub> H <sub>4</sub>	2	72%
17	Ph	Ph	4-ClC <sub>6</sub> H <sub>4</sub>	2	93%

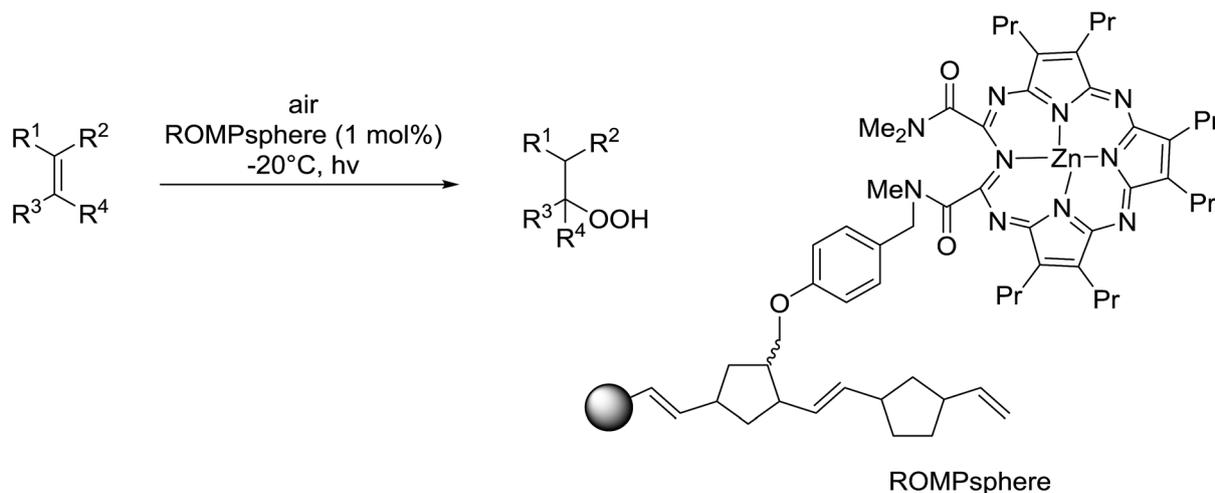
Nishino subsequently expanded this approach to include quinolinone substrates.<sup>69</sup> An optimised ratio of 1 : 2 : 0.5 of alkene : quinolinone : catalyst afforded the target bisperoxides in moderate to excellent yields (Table 32, entries 1–7). Only trace amounts of the target bisperoxides were recovered when unprotected quinolinones were tested (entry 8).

Xia *et al.* have described an efficient copper-catalysed dioxygenation of olefins under mild reaction conditions.<sup>70</sup> An initial catalyst screen revealed that addition of copper(i) chloride to a mixture of styrene, *N*-hydroxyphthalimide and TBHP furnished the target peroxides in good yields (Table 33). By contrast, when *para*-toluenesulfonic acid was substituted for CuCl, the corresponding hydroxylated compound was instead isolated. Under the optimised conditions, both electron rich (entries 1 and 2) and electron poor (entries 3–6) substrates performed well irrespective of the substituent position (entries 4–6).

Recently Makino *et al.* have developed a manganese-catalysed hydroperoxidation method for conjugated alkenes using various hydroxylamine derivatives.<sup>71</sup> Reaction of several styrenes with *N*-hydroxyphthalimide (NHPI) in the presence of 0.02 mol% Mn(acac)<sub>2</sub> in air at room temperature furnished the desired hydroperoxides (Table 34, entries 1–10). Yields were highest with styrenes bearing electron-withdrawing groups (entries 4–6), whereas electron-donating substituents returned lower yields (entry 7). More sterically hindered  $\alpha$ - and  $\beta$ -



Table 26 Singlet oxygen ene reaction catalysed by ROMPsphere



Entry	Alkene	t (h)	Products	Yield
1		20		>99%
2		20		43% 57%
3		44		68%
4		16		30% 28% 8%
5		16		37% 19%

substituted substrates were also compatible with these conditions (entries 8–10). This methodology was equally successful when other hydroxylamine reagents were employed, including both *N*-hydroxybenzotriazole (HOBt) (entries 11–14) or *N*-hydroxysuccinimide (NHS) (entries 15–18).

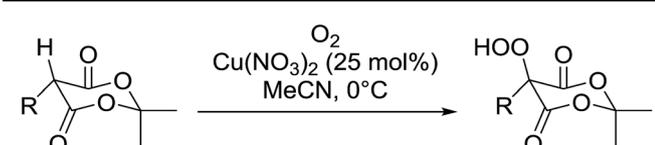
#### 2.4 Peroxidation of aldehydes and ketones

A large number of methods have been developed for the peroxidation of carbonyl-containing substrates. Das *et al.* found

cerium ammonium nitrate (CAN) to be an effective catalyst for the synthesis of *gem*-dihydroperoxides from ketones and aldehydes.<sup>72</sup> CAN acts as a Lewis acid and increases the electrophilic character of the carbonyl. Both acyclic and cyclic aliphatic ketones were transformed in excellent yields (Table 35, entries 1–8). Reactions involving aromatic ketones were generally lower yielding (entries 9–12) while electron-withdrawing substituents, in particular, were found to have a detrimental effect (entry 12). Under these conditions, aldehydes could likewise be converted to the corresponding *gem*-dihydroperoxides (entries

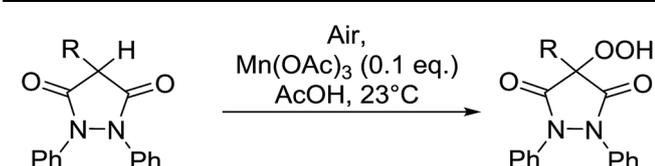


Table 27 Hydroperoxidation of Meldrum's acid derivatives



Entry	Product	R	Time (h)	Yield
1		CH <sub>3</sub>	6	75%
2		H	6	92%
3		Ph	2	>95%
4		H	2	80%
5		CH <sub>3</sub>	2	78%
6		C <sub>5</sub> H <sub>11</sub>	2	80%
7		C <sub>5</sub> H <sub>11</sub>	2	80%
8		CO <sub>2</sub> Et	3	>95%
9		Ph	2	>95%
10		n = 0	4	59%
11		n = 1	4.5	86%
12		Ph	8	49%

Table 28 Aerobic oxidation of 4-alkyl-1,2-diphenylpyrazolidine-3,5-diones

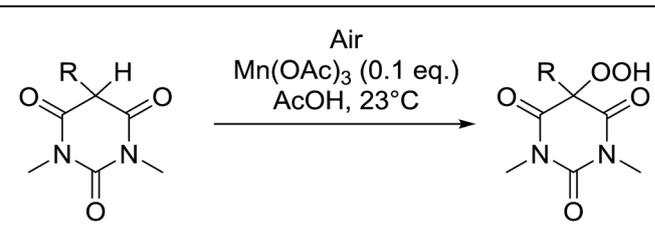


Entry	R	Catalyst	Time (h)	Yield
1	i-Pr	None	3	—
2	i-Pr	Mn(OAc) <sub>3</sub>	2	97%
3	Me	Mn(OAc) <sub>3</sub>	2	95%
4	Et	Mn(OAc) <sub>3</sub>	2	95%
5	Pr	Mn(OAc) <sub>3</sub>	2	99%
6	Bu	Mn(OAc) <sub>3</sub>	2	99%
7	t-Bu	Mn(OAc) <sub>3</sub>	10 min	95%
8	Bn	Mn(OAc) <sub>3</sub>	2	97%
9	Cp	Mn(OAc) <sub>3</sub>	2	99%
10	i-Pr	Mn(OAc) <sub>3</sub>	12	87%

13–14). The presence of an electron-withdrawing groups again proved problematic and hydroperoxidation of 4-nitrobenzaldehyde was not successful.

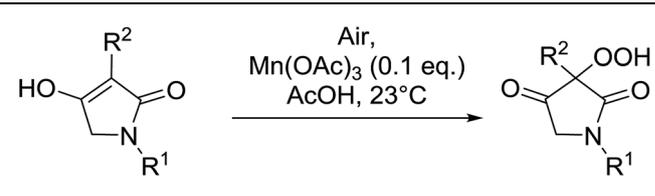
In a similar vein, Khosravi used cesium nitrate as a highly efficient, commercially available and non-toxic catalyst for

Table 29 Mn(III)-catalysed oxidation of the 5-substituted 1,3-dimethylbarbituric acids



Entry	R	Time (h)	Yield (%)
1	Bn	2	90%
2	i-Pr	4	80%
3	4-MeOC <sub>6</sub> H <sub>4</sub> CH <sub>2</sub>	4	94%
4	2-MeOC <sub>6</sub> H <sub>4</sub> CH <sub>2</sub>	4	94%
5	2-Naphthyl-CH <sub>2</sub>	2	88%

Table 30 Mn(III)-catalysed aerobic oxidation of 3-alkyl-substituted 2,4-pyrrolidinediones



Entry	R <sup>1</sup>	R <sup>2</sup>	Time (h)	Yield (%)
1	Bn	Me	2	94%
2	Bn	Et	2	95%
3	Bn	Pr	2	98%
4	Bn	Bu	2	93%
5	Bn	n-C <sub>6</sub> H <sub>13</sub>	2	93%
6	Bu	Me	1.5	91%
7	Bu	Et	1.5	90%
8	Bu	Bu	1.5	95%
9	t-Bu	Me	1.5	90%
10	t-Bu	Et	1.5	96%
11	t-Bu	Pr	1.5	99%
12	t-Bu	Bu	1.5	99%
13	t-Bu	n-C <sub>6</sub> H <sub>13</sub>	2	98%
14	i-Pr	Me	1.5	95%
15	i-Pr	Et	1.5	97%
16	i-Pr	Pr	1.5	98%

conversion of aldehydes or ketones to the corresponding *gem*-dihydroperoxides (Table 36).<sup>73</sup> In general, cesium-catalysed peroxidations involving aliphatic ketones (entries 7–9) were faster and higher yielding than for aromatic ketones (entries 1–5), while benzophenone did not react under these conditions (entry 6). The peroxidation of aromatic aldehydes was an equally high yielding process (entries 10–14) although aliphatic aldehydes afforded exclusively 1,1-hydroxyhydroperoxides (entries 15 and 16).

Tin chloride dihydrate was also found to be an efficient catalyst for the synthesis of *gem*-dihydroperoxides from ketones and aldehydes (Table 37).<sup>74</sup> This catalyst system was compatible with acyclic (entries 1–3) and cyclic (entries 4–6) aliphatic



Table 31 Mn(III)-catalysed autoxidation of pyrazolidine-3,5-diones with alkenes

Entry	R <sup>1</sup>	R <sup>2</sup>	R <sup>3</sup>	R <sup>4</sup>	Dione : alkene : cat	Time	Yield
1	Ph	Ph	Ph	Ph	1 : 1 : 1	12	67%
2	Ph	Ph	Ph	Ph	1 : 1 : 1	1	80%
3	Ph	Ph	Ph	Ph	1 : 2 : 0.2	3	85%
4	Ph	Ph	Ph	Ph	1 : 1 : 0.1	2	96%
5	Ph	Ph	4-MeC <sub>6</sub> H <sub>4</sub>	4-MeC <sub>6</sub> H <sub>4</sub>	1 : 1 : 0.1	5	80%
6	Ph	Ph	4-FC <sub>6</sub> H <sub>4</sub>	4-FC <sub>6</sub> H <sub>4</sub>	1 : 1 : 0.1	3	95%
7	Ph	Ph	4-ClC <sub>6</sub> H <sub>4</sub>	4-ClC <sub>6</sub> H <sub>4</sub>	1 : 1 : 0.1	2	98%
8	Ph	Ph	Me	Me	1 : excess : 0.1	2	91%
9	Ph	Ph	Et	Et	1 : 1 : 0.1	5	95%
10	Ph	Ph	Me	Ph	1 : 1 : 0.1	3	95%
11	Ph	Ph	4-MeC <sub>6</sub> H <sub>4</sub>	Ph	1 : 1 : 0.1	14	75%
12	Bn	Ph	Ph	Ph	1 : 2 : 0.2	3	85%
13	Bn	Ph	4-FC <sub>6</sub> H <sub>4</sub>	4-FC <sub>6</sub> H <sub>4</sub>	1 : 2 : 0.2	2	90%
14	Bn	Ph	4-ClC <sub>6</sub> H <sub>4</sub>	4-ClC <sub>6</sub> H <sub>4</sub>	1 : 2 : 0.2	4	87%
15	-(CH <sub>2</sub> ) <sub>4</sub>		Ph	Ph	1 : 2 : 0.2	13	95%
16	Bn	Bn	Ph	Ph	1 : 1 : 1	15	93%
17	Bn	Bn	4-MeC <sub>6</sub> H <sub>4</sub>	4-MeC <sub>6</sub> H <sub>4</sub>	1 : 1 : 1	10	78%
18	Bn	Bn	4-FC <sub>6</sub> H <sub>4</sub>	4-FC <sub>6</sub> H <sub>4</sub>	1 : 1 : 1	1	98%

Table 32 Mn(III)-based aerobic oxidation of 1,1-disubstituted alkenes and quinolinones

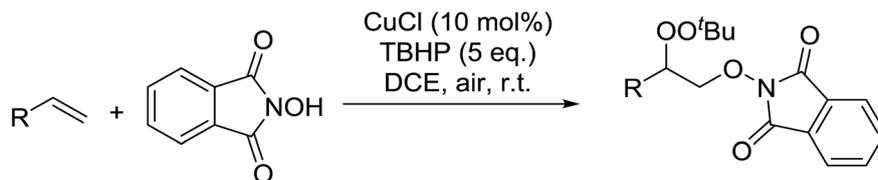
Entry	Ar <sup>1</sup>	Ar <sup>2</sup>	R	Time (h)	Yield
1	Ph	Ph	Me	4	71%
2	4-ClC <sub>6</sub> H <sub>4</sub>	4-ClC <sub>6</sub> H <sub>4</sub>	Me	12	76%
3	4-MeC <sub>6</sub> H <sub>4</sub>	4-MeC <sub>6</sub> H <sub>4</sub>	Me	4	59%
4	Ph	Ph	Et	15	91%
5	Ph	Ph	Bn	12	52%
6	4-ClC <sub>6</sub> H <sub>4</sub>	4-ClC <sub>6</sub> H <sub>4</sub>	Bn	24	48%
7	4-MeC <sub>6</sub> H <sub>4</sub>	4-MeC <sub>6</sub> H <sub>4</sub>	Bn	4	44%
8	Ph	Ph	H	4	Trace

ketones in addition to aromatic ketones (entries 7 and 8). The transformation of aromatic aldehydes was similarly successful in yields of 50% to 75% (entries 9–13). Aliphatic aldehydes were converted to 1,1-hydroxyhydroperoxides with this system (entries 14 and 15).

In subsequent work, Azarifar and Khosravi demonstrated that aluminium chloride hexahydrate is a superior catalyst for such transformations, often affording higher yields and reduced reaction times in comparison to tin chloride trihydrate (Table 38).<sup>75</sup> As with the tin-catalyst system, aliphatic aldehydes

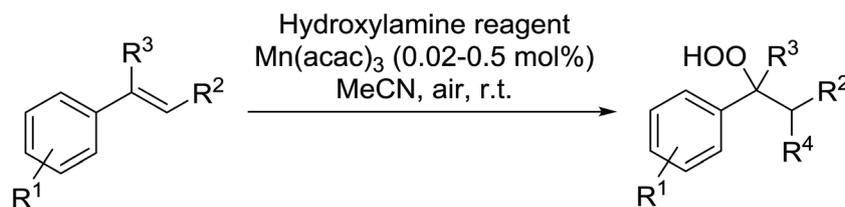


Table 33 Copper-catalysed dioxigenation of olefins



Entry	R	Yield
1	Ph	62%
2	4-MeC <sub>6</sub> H <sub>4</sub>	71%
3	4-FC <sub>6</sub> H <sub>4</sub>	63%
4	4-ClC <sub>6</sub> H <sub>4</sub>	53%
5	3-BrC <sub>6</sub> H <sub>4</sub>	52%
6	2-ClC <sub>6</sub> H <sub>4</sub>	71%
7	2-Naphthyl	44%

Table 34 Aerobic hydroperoxidation of styrene derivatives with hydroxylamines



Entry	R <sup>1</sup>	R <sup>2</sup>	R <sup>3</sup>	Reagent	R <sup>4</sup>	Time (h)	Yield (%)
1	H	H	H	NHPI	-ONPhth	24	64%
2	4-Me	H	H	NHPI	-ONPhth	24	96%
3	2-Me	H	H	NHPI	-ONPhth	24	>99%
4	4-F	H	H	NHPI	-ONPhth	24	91%
5	4-Cl	H	H	NHPI	-ONPhth	24	94%
6	4-Br	H	H	NHPI	-ONPhth	24	88%
7	4-MeO	H	H	NHPI	-ONPhth	48	60%
8	H	H	Me	NHPI	-ONPhth	24	>99%
9	H	Me	H	NHPI	-ONPhth	36	69%
10	H	Ph	H	NHPI	-ONPhth	24	80%
11	H	H	H	HOBt	-OBt	18	90%
12	<i>t</i> -Bu	H	H	HOBt	-OBt	21	52%
13	H	Me	H	HOBt	-OBt	20	89%
14	H	H	Me	HOBt	-OBt	4	96%
15	H	H	H	NHS	-OSu	24	80%
16	<i>t</i> -Bu	H	H	NHS	-OSu	24	69%
17	H	Me	H	NHS	-OSu	48	67%
18	H	H	Me	NHS	-OSu	28	92%

were converted to 1,1-hydroxyhydroperoxides rather than *gem*-dihydroperoxides (entries 18 and 19).

Rhenium(VII) oxide has been shown to be a mild and efficient catalyst for the peroxyacetalisation of cyclic ketones (Table 39).<sup>76</sup> The choice of solvent is important as the reaction proceeds with greater speed and higher yields in acetonitrile than dichloromethane. Dihydroperoxides are produced in high yields from the six- and seven-membered substrates in less than an hour

(entries 1–3). Increasing the ring size is accompanied by a decrease in reactivity and extended reaction times (entries 4 and 5).

While the preparation of acyclic *gem*-dihydroperoxides has often proved challenging due to the tendency of the intermediate perhydrates to undergo heterolytic fragmentation, the authors successfully expanded their methodology to encompass both aliphatic and aromatic aldehydes and ketones (Table 40).



Table 35 Cerium-catalysed synthesis of *gem*-dihydroperoxides

$$\text{R}^1\text{C}(=\text{O})\text{R}^2 \xrightarrow[\text{MeCN, r.t.}]{\text{Ce}(\text{NH}_4)_2(\text{NO}_3)_6 (10 \text{ mol}\%), \text{H}_2\text{O}_2 (50\%)} \text{HOO}-\text{C}(\text{R}^1)(\text{R}^2)-\text{OOH}$$

Entry	R <sup>1</sup>	R <sup>2</sup>	Time (h)	Yield
1	Me	<i>n</i> -Nonyl	1	96%
2	Me	<i>n</i> -Heptyl	1	95%
3	Me	<i>n</i> -Bu	2	96%
4	Et	Et	3	89%
5	Me	iso-Bu	2	90%
6	Cyclopentanone		3	85%
7	Cyclohexanone		2	87%
8	Cycloheptanone		2	86%
9	Me	Ph	2	48%
10	Me	4-MeOC <sub>6</sub> H <sub>4</sub>	2	60%
11	Me	4-ClC <sub>6</sub> H <sub>4</sub>	2	62%
12	Me	4-NO <sub>2</sub> C <sub>6</sub> H <sub>4</sub>	4	25%
13	H	Ph	4	51%
14	H	4-MeOC <sub>4</sub> H <sub>6</sub>	4	74%

Aromatic aldehydes and ketones required longer reaction times (entries 4–9). In some cases, lower yields were obtained due to the oligomerisation of the electron-rich products (entries 5 and 9).

The transformation of *gem*-dihydroperoxides into alkylhydroperoxides has been outlined by Dussault (Table 41).<sup>77</sup> This methodology relies on the observation that bis-hydroperoxyacetals derived from bulky alicyclic or strained cyclic frameworks undergo hydrolysis more rapidly than

Table 36 Cesium-catalysed synthesis of *gem*-dihydroperoxides

$$\text{R}^1\text{C}(=\text{O})\text{R}^2 \xrightarrow[\text{MeCN, r.t.}]{\text{CsNO}_3 (10 \text{ mol}\%), \text{H}_2\text{O}_2 (30\%)} \text{HOO}-\text{C}(\text{R}^1)(\text{R}^2)-\text{R}^3$$

Entry	R <sup>1</sup>	R <sup>2</sup>	R <sup>3</sup>	Time (min)	Yield
1	Ph	Me	OOH	200	67%
2	4-MeC <sub>6</sub> H <sub>4</sub>	Me	OOH	200	72%
3	4-ClC <sub>6</sub> H <sub>4</sub>	Me	OOH	205	75%
4	4-MeOC <sub>6</sub> H <sub>4</sub>	Me	OOH	190	74%
5	Naphthyl	Ph	OOH	90	85%
6	Ph	Ph	OOH	300	—
7	Et	Et	OOH	22	94%
8	Et	<i>n</i> -Heptyl	OOH	19	93%
9	Me	<i>n</i> -Nonyl	OOH	21	96%
10	Ph	H	OOH	80	81%
11	4-ClC <sub>6</sub> H <sub>4</sub>	H	OOH	90	81%
12	4-NCC <sub>6</sub> H <sub>4</sub>	H	OOH	240	60%
13	4-MeOC <sub>6</sub> H <sub>4</sub>	H	OOH	80	88%
14	Thienyl	H	OOH	120	81%
15	<i>n</i> -Heptyl	H	OH	110	90%
16	Ph(CH <sub>2</sub> ) <sub>2</sub>	H	OH	90	92%

Table 37 Tin-catalysed synthesis of *gem*-dihydroperoxides

$$\text{R}^1\text{C}(=\text{O})\text{R}^2 \xrightarrow[\text{MeCN, r.t.}]{\text{SnCl}_2 \cdot 2\text{H}_2\text{O} (10 \text{ mol}\%), \text{H}_2\text{O}_2 (30\%)} \text{HOO}-\text{C}(\text{R}^1)(\text{R}^2)-\text{R}^3$$

Entry	R <sup>1</sup>	R <sup>2</sup>	R <sup>3</sup>	Time (h)	Yield
1	Me	<i>n</i> -Heptyl	OOH	5	95%
2	Et	Et	OOH	4	93%
3	Me	<i>i</i> -Bu	OOH	4	92%
4	Cyclohexanone		OOH	5	90%
5	Cyclopentanone		OOH	4	94%
6	Cycloheptanone		OOH	4	90%
7	Ph	Me	OOH	11	45%
8	4-MeOC <sub>6</sub> H <sub>4</sub>	Me	OOH	9	62%
9	Ph	H	OOH	12	50%
10	4-MeC <sub>6</sub> H <sub>4</sub>	H	OOH	12	52%
11	4-ClC <sub>6</sub> H <sub>4</sub>	H	OOH	10	75%
12	4-MeOC <sub>6</sub> H <sub>4</sub>	H	OOH	10	60%
13	4-NCC <sub>6</sub> H <sub>4</sub>	H	OOH	11	70%
14	<i>n</i> -Heptyl	H	OH	5	90%
15	–CH <sub>2</sub> Bn	H	OH	6	88%

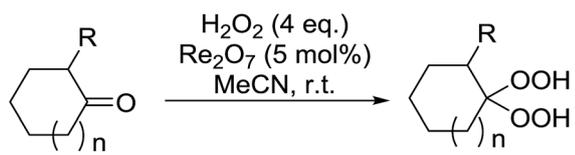
those based on a strain-free backbone.<sup>78</sup> Two different methods were employed in the alkylation of *gem*-dihydroperoxides. Bisalkylation with primary alkyl iodides or bromides was achieved in good yields using silver oxide (entries 1–4). While no alkylation of the *gem*-dihydroperoxides was observed with secondary alkyl iodides, the use of primary or secondary triflates and strong base furnished the target compounds in yields of 42–68% (entries 5–7). Subsequent acid hydrolysis furnished the corresponding hydroperoxides in a highly pure form and in moderate to good yields ranging from 48% to 78% (entries 1–7). In related work, Hamada *et al.* have exploited the silver-mediated alkylation of

Table 38 Aluminium-catalysed synthesis of *gem*-dihydroperoxides

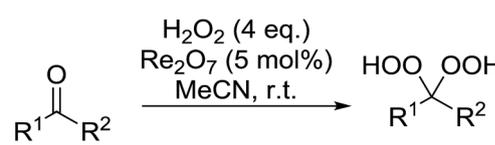
Entry	R <sup>1</sup>	R <sup>2</sup>	R <sup>3</sup>	Time (h)	Yield
1	Me	<i>n</i> -Heptyl	OOH	4	97%
2	Et	Et	OOH	3	96%
3	Me	<i>i</i> -Bu	OOH	3.5	95%
4	Cyclohexanone		OOH	3	98%
5	Cyclopentanone		OOH	3	97%
6	Cycloheptanone		OOH	3	93%
7	Ph	Me	OOH	8	56%
8	4-MeOC <sub>6</sub> H <sub>4</sub>	Me	OOH	7.5	82%
9	2-Naphthyl	Me	OOH	4	95%
10	Ph	H	OOH	8	67%
11	4-MeC <sub>6</sub> H <sub>4</sub>	H	OOH	10	64%
12	4-BrC <sub>6</sub> H <sub>4</sub>	H	OOH	9	85%
13	4-ClC <sub>6</sub> H <sub>4</sub>	H	OOH	8	80%
14	4-FC <sub>6</sub> H <sub>4</sub>	H	OOH	11	84%
15	4-MeOC <sub>6</sub> H <sub>4</sub>	H	OOH	8.5	78%
16	2-MeOC <sub>6</sub> H <sub>4</sub>	H	OOH	10	75%
17	4-NCC <sub>6</sub> H <sub>4</sub>	H	OOH	10	82%
18	<i>n</i> -Heptyl	H	OH	4	93%
19	–CH <sub>2</sub> Bn	H	OH	5	95%



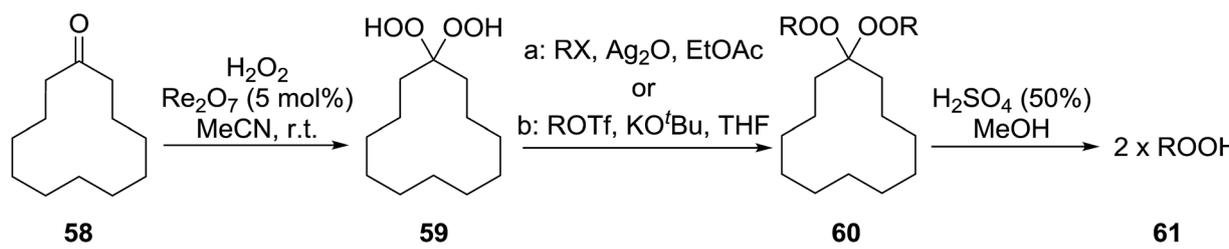
Table 39 Synthesis of cycloalkyl-1,1-dihydroperoxides



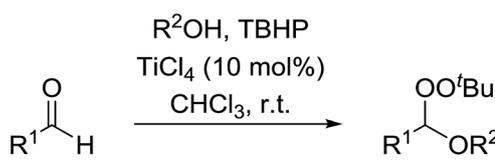
Entry	<i>n</i>	R	Time (h)	Yield
1	1	H	0.5	94%
2	1	Me	0.5	89%
3	2	H	1	71%
4	3	H	3	96%
5	7	H	20	67%

Table 40 Synthesis of acyclic *gem*-dihydroperoxides


Entry	R <sup>1</sup>	R <sup>2</sup>	Time (h)	Yield
1	CH <sub>3</sub> (CH <sub>2</sub> ) <sub>4</sub>	Me	0.5	94%
2	Ph(CH <sub>2</sub> ) <sub>2</sub>	Me	1	89%
3	Bu	Bu	1	71%
4	Ph	H	6	96%
5	4-MeOC <sub>6</sub> H <sub>4</sub>	H	2	67%
6	2-MeOC <sub>6</sub> H <sub>4</sub>	H	5	94%
7	3-MeOC <sub>6</sub> H <sub>4</sub>	H	5	92%
8	4-ClC <sub>6</sub> H <sub>4</sub>	H	5	96%
9	Ph	Me	24	69%

Table 41 Synthesis of alkyl hydroperoxides from *gem*-dihydroperoxides


Entry	Method	R	Leaving group	Yield 60	Yield 61
1	a	<i>n</i> -C <sub>10</sub> H <sub>21</sub> -	-I	93%	78%
2	a	<i>n</i> -C <sub>6</sub> H <sub>13</sub> -	-I	79%	49%
3	a	Bn-	-Br	56%	60%
4	a	CH <sub>2</sub> =CH(CH <sub>2</sub> ) <sub>8</sub> -	-I	79%	62%
5	b	Ph(CH <sub>2</sub> ) <sub>4</sub> -	-OTf	68%	79%
6	b	(Me)( <i>n</i> -Hex)CH-	-OTf	53%	48%
7	b	(Me)( <i>n</i> -Dec)CH-	-OTf	42%	63%

Table 42 TiCl<sub>4</sub>-promoted synthesis of peroxyacetals


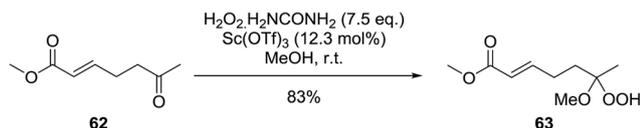
Entry	R <sup>1</sup>	R <sup>2</sup>	Yield
1	Ph	<i>n</i> -Bu	88%
2	Ph	<i>i</i> -Pr	84%
3	Ph	PhCH <sub>2</sub>	76%
4	Ph	<i>t</i> -Bu	58%
5	<i>i</i> -Pr	Ph(CH <sub>2</sub> ) <sub>3</sub>	84%
6	<i>n</i> -Pr	Ph(CH <sub>2</sub> ) <sub>3</sub>	82%
7	<i>p</i> -NO <sub>2</sub> -Ph	<i>n</i> -Bu	89%
8	<i>m</i> -NO <sub>2</sub> -Ph	<i>n</i> -Bu	94%
9	<i>p</i> -Cl-Ph	<i>n</i> -Bu	80%
10	<i>p</i> -MeO-Ph	<i>n</i> -Bu	<10% (79%) <sup>a</sup>

<sup>a</sup> Use of very dry solvent and activated molecular sieves.

*gem*-dihydroperoxides to prepare a library of potential anti-malarial agents.<sup>79</sup>

Sung and co-workers have reported the titanium-catalysed addition of TBHP and an alcohol to aldehydes to generate a range of peroxyacetals (Table 42).<sup>80</sup> Sterically hindered alcohols such as *tert*-butyl alcohol resulted in lower yields (entry 4) in comparison to primary and secondary alcohols (entries 1 & 2). Electron withdrawing substituents on the aryl-derived aldehydes gave the peroxyacetal in high yields (entries 7 & 8) whereas electron-donating substituents only provided the target compound when very dry solvent and activated 4 Å molecular sieves were employed (entry 10). This approach is not compatible with ketone substrates as formation of the hemiketal was found to be thermodynamically unfavourable.



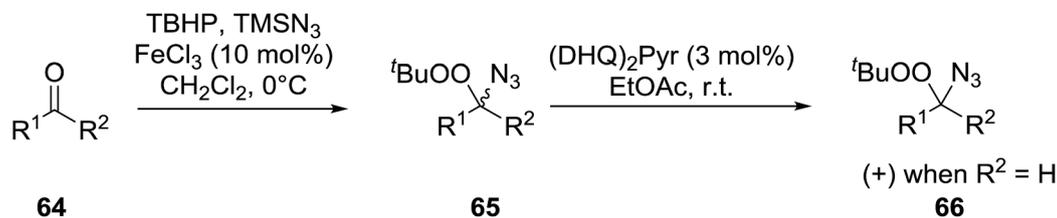


Scheme 11

A facile construction of 6-carbomethoxymethyl-3-methoxy-1,2-dioxane, a central motif in anti-malarial peroxides, has been outlined by Kobayashi and co-workers.<sup>81</sup> Key to this approach was a Sc(OTf)<sub>3</sub>-mediated peroxyhemiacetalisation of an aliphatic ketone (Scheme 11). The nature of the acid greatly

affects the formation of the peroxyhemiacetal, with a yield of only 10% observed when Yb(OTf)<sub>3</sub> was used. This increased to 83% with Sc(OTf)<sub>3</sub>. Decreasing the concentration of the hydrogen peroxide–urea adduct from 20 equivalents to 7.5 equivalents saw an increase in product formation from 57% to 83% with minimal side product formation. The high yield may be rationalised by assuming that coordination of the lanthanoid salt to the product likely prevents unwanted acetalisation or an intramolecular Michael addition.

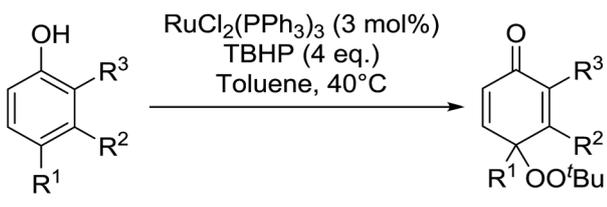
Ghorai and co-workers have recently published a protocol for the synthesis of  $\alpha$ -azido peroxides, with the azide acting as a useful precursor for the formation of the corresponding

Table 43 FeCl<sub>3</sub>-promoted synthesis of  $\alpha$ -azido peroxides

Entry	R <sup>1</sup>	R <sup>2</sup>	Yield 65	Kinetic resolution		
				<i>t</i> (h)	Yield 66	ee
1	Ph	H	91%	—	—	—
2	4-Cl-C <sub>6</sub> H <sub>4</sub>	H	89%	—	—	—
3	2-F-C <sub>6</sub> H <sub>4</sub>	H	55%	—	—	—
4	4-CF <sub>3</sub> -C <sub>6</sub> H <sub>4</sub>	H	90%	—	—	—
5	4-MeO-C <sub>6</sub> H <sub>4</sub>	H	58%	—	—	—
6	4-Me-C <sub>6</sub> H <sub>4</sub>	H	87%	6.5	42%	55%
7	4-BnO-C <sub>6</sub> H <sub>4</sub>	H	52%	11	30%	82%
8	3-Cyclopentyl-O-C <sub>6</sub> H <sub>4</sub>	H	68%	14	35%	96%
9	Naphthyl	H	88%	36	32%	93%
10	4-Me-naphthyl	H	50%	26	30%	87%
11	Bn	H	80%	—	—	—
12	BnCH <sub>2</sub>	H	89%	—	—	—
13	<i>n</i> -Hex	H	85%	—	—	—
14	Cyclohexyl	H	84%	—	—	—
15			90%	—	—	—
16			85%	—	—	—
17			84%	—	—	—
18			60%	—	—	—
19			51%	—	—	—



Table 44 Ruthenium-catalysed oxidation of phenols with TBHP



Entry	R <sup>1</sup>	R <sup>2</sup>	R <sup>3</sup>	Yield
1	Me	H	H	85%
2	<i>i</i> -Pr	H	H	86%
3	<sup>t</sup> Bu	H	H	68%
4	Ph	H	H	76%
5	Bn	H	H	78%
6	CH <sub>2</sub> COOCH <sub>3</sub>	H	H	82%
7	Me	Me	H	77%
8	<i>i</i> -Pr	Me	H	92%
9	Bn	H	Cl	91%
10	Me	H	COMe	71%
11	Allyl	H	OMe	54%

primary amines, nitrenes and isocyanates.<sup>82</sup> They developed a one-pot, chemoselective methodology for the synthesis of  $\alpha$ -azido peroxides from a range of aldehydes utilising trimethylsilyl-azide, *tert*-butyl hydroperoxide and iron trichloride as the catalyst (Table 43). Aromatic aldehydes with a broad substitution pattern were tolerated although lower yields were recorded with substrates bearing electron-donating substituents (entries 5 and 7) due to their propensity to undergo a competing Baeyer–Villiger rearrangement. The methodology was expanded to include aliphatic aldehydes (entries 11–14) in addition to both cyclic and acyclic ketones (entries 15–19). The authors further demonstrated that secondary  $\alpha$ -azido peroxides

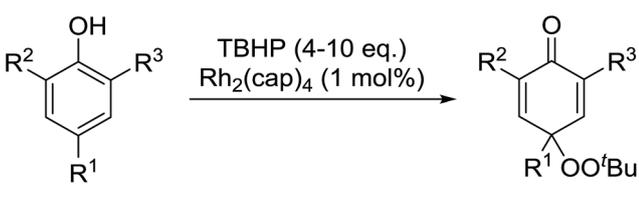
underwent asymmetric decomposition in the presence of hydroquinine 2,5-diphenyl-4,6-pyrimidinediyl diether [(DHQ)<sub>2</sub>-Pyr] to give enantioenriched  $\alpha$ -azido-peroxides in good to excellent enantiomeric excesses (entries 6–10).

## 2.5 Peroxidation of phenols and alcohols

In 1996, Murahashi reported the first example of a selective transformation of phenols to 4-(*tert*-butylperoxy)cyclohexadienones without the prior requirement for substitution at the 2- or 6-position.<sup>83</sup> He demonstrated that TBHP in combination with a low valent ruthenium catalyst, such as RuCl<sub>2</sub>-(PPh<sub>3</sub>)<sub>3</sub>, could effectively mimic the enzymatic function of cytochrome P-450. Murahashi expanded the scope of this chemistry to include a wide range of phenolic substrates (Table 44).<sup>84</sup> The reaction proceeds chemoselectively even in the presence of easily oxidisable isopropyl and benzyl groups (entries 2 and 5). Both 3,4-disubstituted (entries 7 and 8) and 2,4-disubstituted phenols reacted exclusively at the 4-position. The importance of the choice of metal catalyst is illustrated by entry 11, with peroxydienone formed in 54% yield in the presence of RuCl<sub>2</sub>(PPh<sub>3</sub>)<sub>3</sub>. By contrast, allylic oxidation is the preferred pathway using PdCl<sub>2</sub>/H<sub>2</sub>O<sub>2</sub>.

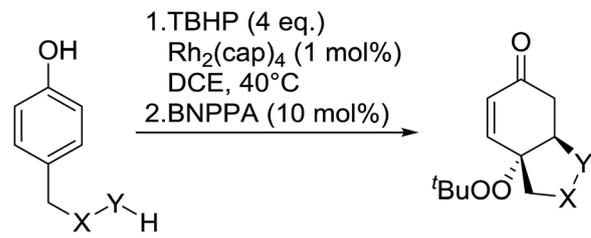
In parallel work, Doyle discovered that dirhodium caproactamate [Rh<sub>2</sub>(cap)<sub>4</sub>] is an efficient catalyst for the generation of *tert*-butylperoxy radicals, facilitating the peroxidation of *para*-substituted phenols with TBHP (Table 45).<sup>85</sup> Importantly, replacing ruthenium with rhodium allows for the use of aqueous, rather than anhydrous, TBHP. Preliminary screening studies identified a significant rate enhancement in chlorinated solvents and that other metal-containing catalysts (*e.g.* copper) were inferior to rhodium-based catalysts. A range of *para*-substituted phenols were transformed to the expected peroxydienones under these optimised conditions (entries 1–11). The use of ten equivalents of TBHP instead of four afforded higher yields of the expected product, most likely a result of the higher flux of *tert*-butylperoxy radicals (entries 1 *vs.* 2, 4 *vs.* 5, 6 *vs.* 7).

Table 45 Rhodium-catalysed peroxidation of phenols with TBHP



Entry	R <sup>1</sup>	R <sup>2</sup>	R <sup>3</sup>	eq. TBHP	Yield
1	Me	<i>t</i> -Bu	<i>t</i> -Bu	4	99%
2	Me	<i>t</i> -Bu	<i>t</i> -Bu	10	82%
3	MeO <sub>2</sub> CH <sub>2</sub>	H	H	10	87%
4	Bn	H	H	4	72%
5	Bn	H	H	10	91%
6	Me	OMe	H	4	71%
7	Me	OMe	H	10	90%
8	<i>i</i> -Pr	H	H	4	35%
9	<i>i</i> -Pr	H	H	10	58%
10	Ph	H	H	8	57%
11	<i>n</i> -BuO <sub>2</sub> C	H	H	10	66%

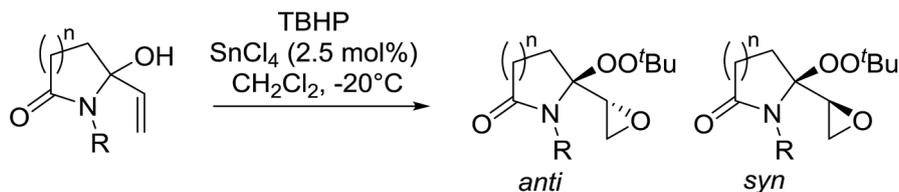
Table 46 Tandem phenol oxidation-oxo-Michael and oxidation-aza-Michael additions



Entry	X	Y	Yield	d.r.
1	-CH <sub>2</sub> -	-O-	62%	>20 : 1
2	-(CH <sub>2</sub> ) <sub>2</sub> -	-O-	52%	>20 : 1
3	-CH <sub>2</sub> -	-C(O)O-	40%	>20 : 1
4	-CH <sub>2</sub> -	-N(Boc)-	55%	
5	-CH(CO <sub>2</sub> Me)-	-N(Boc)-	53%	1.6 : 1
6	-CH(CO <sub>2</sub> <sup>t</sup> Bu)-	-N(Boc)-	62%	1.4 : 1



Table 47 Formation of epoxy peroxides from allylic alcohols



Entry	R	n	Yield	anti : syn
1	Me	1	69%	9 : 1
2	Bn	1	67%	9 : 1
3	Propargyl	1	80%	9 : 1
4	Me	2	64%	7 : 1

The reaction displayed high regioselectivity for the *para*-position, although increasingly bulky substituents were accompanied by a fall in yield due to competing oxidation at the *ortho*-position (entries 8 and 9). The authors propose that the reaction proceeds by abstraction of the phenolic hydrogen by a *tert*-butylperoxy radical, followed by trapping of the phenolic radical by another *tert*-butylperoxy radical.

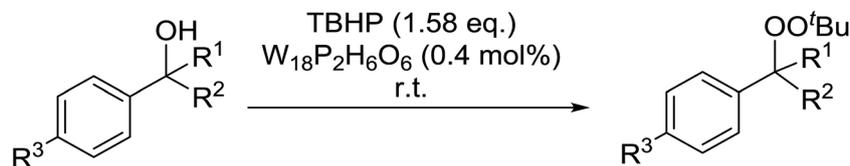
The synthetic utility of this methodology was further illustrated in the development of a one-pot, intramolecular Michael reaction to substituted oxo- and aza-Michael heterocycles.<sup>86</sup> Phenols bearing carboxylic acids, alcohols and boc-protected amines at the 4-position were transformed into the corresponding bicyclics in overall yield ranging from 40% to 62% (Table 46). Following initial peroxidation, activation of the intermediate dienone by a chiral phosphoric acid allowed for stereoselective oxo- or aza-Michael additions. The addition of 1,1'-binaphthyl-2,2'-diyl hydrogen phosphate (BNPPA) initiated highly diastereoselective oxo-Michael additions (entries 1–3) while the corresponding aza-Michael reaction proceeded with lower d.r.'s under similar conditions (entries 5 and 6).

Alcohols offer another route to acyclic peroxides. In their studies on the epoxidation of allylic alcohols, Marson *et al.* discovered that treatment of lactam-based allylic alcohols with

TBHP and tin tetrachloride resulted in diastereoselective epoxidation of the double bond with concomitant conversion of the alcohol to the corresponding alkyl peroxide (Table 47).<sup>87</sup> Good yields of epoxy alkyl peroxides were obtained for a variety of *N*-substituents and for both  $\gamma$ - and  $\delta$ -lactams (entries 1–4). The reaction outcome was dependent on the concentration of tin chloride. At 0.9 mol% concentration, peroxidation of the alcohol and the double bond was favoured, whereas at a higher concentration of 2.5 mol% the target epoxy alkyl peroxide was the major product. No reaction took place in the absence of tin chloride. The degree of diastereoselectivity was influenced by the size of the lactam ring, with  $\gamma$ -lactams (entries 1–3) displaying higher selectivity than  $\delta$ -lactams (entry 4).

Tarlani and co-workers have investigated the use of the Well-Dawson tungsten heteropolyacid ( $W_{18}P_2H_6O_{62}$ ) to promote the peroxidation of benzylic alcohols.<sup>88</sup> Treatment of a range of benzylic alcohols with a slight excess of TBHP and a catalytic amount of  $W_{18}P_2H_6O_{62}$  furnished the desired alkyl peroxides in moderate to good yields (Table 48, entry 1–6). The peroxidation of secondary benzylic alcohols was accompanied by the unwanted formation of the corresponding symmetric ethers (entries 1–3). Switching from secondary to tertiary alcohols blocked this side reaction and the target peroxides were formed

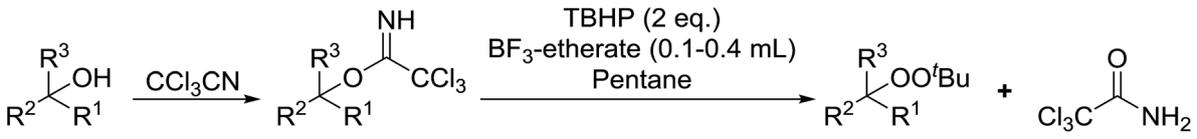
Table 48 Tungsten-catalysed peroxidation of benzylic alcohols

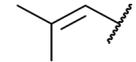
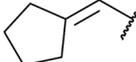


Entry	R <sup>1</sup>	R <sup>2</sup>	R <sup>3</sup>	Yield
1	Ph	H	H	69%
2	Ph	H	Cl	59%
3	Ph	H	Me	80%
4	Ph	Ph	H	91%
5	Me	Me	H	72%
6	PhCH=CH	H	H	90%



Table 49 Synthesis of alkyl peroxides from alcohols via trichloroacetimidates



Entry	R <sup>1</sup>	R <sup>2</sup>	R <sup>3</sup>	Yield
1	Me	Me	Me	63%
2	CH <sub>2</sub> =CH-CH <sub>2</sub> -	Me	Me	55%
3	Et	Me	Me	61%
4	Ph	Me	Me	45%
5	Cyclopropyl	Me	Me	60%
6	Cyclobutyl	Me	Me	32%
7	CH <sub>2</sub> =CH-	Me	Me	44%
8		H	H	10%
9		H	H	10%

exclusively (entries 4 and 5). These conditions were also compatible with other functional groups such as C=C (entry 6).

Bourgeois and co-workers have reported that tertiary alcohols may be transformed into alkyl peroxides *via* a trichloroacetimidate intermediate.<sup>89</sup> Reaction of a suitable alcohol with trichloroacetonitrile affords the corresponding trichloroacetimidate. The trichloroacetimidate is then treated with TBHP in the presence of boron trifluoride etherate resulting in attack of the hydroperoxide nucleophile on the stabilised carbocation in an S<sub>N</sub>1 fashion. Moderate to good yields of the alkyl peroxides were obtained from aliphatic and aromatic tertiary alcohols (Table 49, entries 1–7). A noticeable decrease in yields was recorded when this methodology was applied to primary alcohols (entries 8 and 9).

## 2.6 Peroxidation of epoxides and oxetane

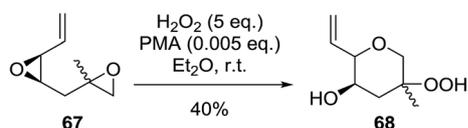
Intermolecular reactions of tertiary epoxides are well established.<sup>90,91</sup> In a recent example, Vatele and Barnych described a new route employing bis-epoxide **67** in a tandem epoxide opening-cyclisation reaction using anhydrous hydrogen peroxide and phosphomolybdic acid (PMA) (Scheme 12).<sup>92</sup> Hydroperoxide **68** was isolated as the major product in a yield of 40% as a 1 : 1 mixture of diastereoisomers. The authors suggest that acid co-ordination to the vinyl epoxide occurs, followed by nucleophilic addition of the second epoxide leading to formation of the epoxonium intermediate. Addition of hydrogen

peroxide to the most highly substituted carbon of the bridged oxonium ion affords the hydroperoxide.

The perhydrolysis of epoxides has long been used as a route to hydroperoxides.<sup>93,94</sup> Phosphomolybdic acid has been demonstrated to be an effective catalyst for the perhydrolysis of various epoxides.<sup>95</sup> Unlike previous approaches which required almost neat hydrogen peroxide, Wu and co-workers found that treatment of a range of epoxides with ethereal hydrogen peroxide in the presence of PMA afforded the corresponding hydroperoxides in yields of 60–96% (Table 50, entries 1–11). Substrates containing TBS (entry 4), MOM (entry 5) or allyl (entry 6) protecting groups all underwent successful perhydrolysis. 2,3-Disubstituted epoxides were also amenable to these conditions (entry 8). In the case of 2-monosubstituted oxiranes, the regioselectivity depended significantly on the nature of the substituents with the reaction being controlled by electronic effects in the case of phenyl-substituted epoxides (entry 9) but by steric factors in the case of aliphatic epoxides (entry 10).

During the course of an investigation into the total synthesis of Artemisinin, Wu *et al.* encountered a problem with the stereoselective introduction of a hydroperoxyl group *via* a sterically congested epoxide (Scheme 13).<sup>96</sup> They found that a molybdenum species prepared from Na<sub>2</sub>MoO<sub>4</sub> and glycine can effectively catalyse the perhydrolysis of epoxy rings. The perhydrolysis was found to take place with a distinct facial preference and the attack of hydrogen peroxide occurred from the backside of the epoxy ring with inversion of the configuration at C-12a. The reaction was found to proceed in a good yield of 74%.

In a similar vein, Li *et al.* reported the efficient ring-opening of various epoxides with hydrogen peroxide, with silica-supported antimony trichloride as the catalyst system.<sup>97</sup> Perhydrolysis proceeded smoothly across a range of substrates to afford β-hydroperoxyalcohols in a regioselective manner in



Scheme 12



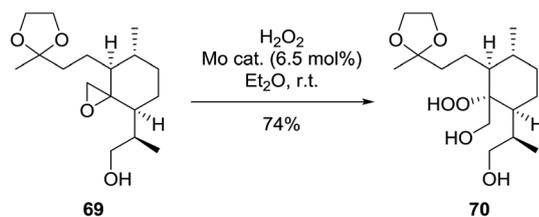
Table 50 Phosphomolybdic acid-catalysed perhydrolysis of oxiranes

Entry	Substrate	Time (h)	Product	Yield
1		8		80%
2		10		76%
3		5		87%
4		4		66%
5		7		60%
6		8		62%
7		8		81%
8		6		95%
9		10		96%
10		12		82%
11		2		91%

good to excellent yields (Table 51, entries 1–11). Substituted styrene oxides were found to react at the more substituted carbon (entries 1–8) whereas unsymmetrical alkyl oxiranes were

attacked at the terminal position (entries 9 and 10). The reaction was further promoted by ultrasound sonication which significantly reduced reaction times across all substrates.





Scheme 13

Similar reactions involving secondary alkyl epoxides were, until recently, unreported. Dussault and Xu demonstrated the successful Lewis acid-catalysed intermolecular reaction of a hydroperoxide with a secondary epoxide in a 73% yield (Scheme 14).<sup>98</sup> The reaction was found to proceed with moderate regioselectivity in favour of the more substituted peroxide.

1,3-Peroxyalkanols are useful building blocks for the synthesis of 1,2-dioxalanes. Dussault *et al.* have reported a novel route to these compounds based on the Lewis acid-catalysed perhydrolysis of substituted oxetanes.<sup>99</sup> The oxetane substrates were prepared *via* cyclodehydration of chiral 1,3-diols. Perhydrolysis with ethereal hydrogen peroxide and catalytic amounts of TMSOTf or Yb(OTf)<sub>3</sub>, afforded the 1,3-hydroperoxyalkanols in yields of 31–60% (Table 52, entries 1–6). Alkyl peroxides could also be used in place of hydrogen peroxide, affording the target 1,3-peroxyalkanols in similar yields (entries 7–9). It was noted that this methodology was not compatible with secondary oxetanes, even under forcing conditions. This approach was subsequently employed in the asymmetric synthesis of the natural product, plakinic acid A.<sup>100</sup>

### 2.7 Peroxidation of miscellaneous substrates

Tungstic acid was investigated by Jefford *et al.* as a potential catalyst for the perhydrolysis of ketals with hydrogen peroxide.<sup>101</sup> The target hydroperoxides were isolated in good yields along with small amount of ketone by-products (Table 53, entries 1–5). Shorter reaction times limited the formation of unwanted dimers and were associated with higher yields.

For their synthetic studies on plakinic acids, Dussault *et al.* required a robust method for the preparation of enantiomerically enriched 3-peroxyalkanoates.<sup>102</sup> A range of silyl ketene acetals (SKAs) were converted to 3-peroxyalkanoates in poor to moderate yields in the presence of a suitable Lewis acid (Table 54, entries 1–3). Contrary to expectations, the level of diastereoselectivity was poor for *O*-ester SKAs (entries 1–2) and completely absent for *S*-ester SKAs (entry 3).

Arai *et al.* have developed a novel bis-(imidazolidine)pyridine ligand (PyBidine) which, when complexed to nickel chloride, catalyses the asymmetric addition of peroxides to isatin-derived *N*-Boc-imines.<sup>103</sup> The highest yields and enantiomeric excesses were obtained with cumene hydroperoxide (CMHP), which was then tested against a library of *N*-Boc-ketimines in the presence of the PyBidine–NiCl<sub>2</sub> complex (Table 55). The desired *N,O*-acetals were formed in excellent yields and with ee values ranging from 88% to 94% (entries 1–7). Substrates with either

electron-donating (entries 2 and 3) or electron-withdrawing (entries 4–7) substituents on the benzene ring reacted readily. The authors propose that the imine lone pair coordinates to the nickel center as a result of the affinity of nickel for nitrogen atoms. This is followed by addition of the peroxide onto the polarized imine group. Finally, the NH functionality of the imidazolidine ring in PyBidine guides the stereoselective attack of the nucleophile *via* hydrogen bonding.

## 3 Organocatalysed reactions

Organocatalysis is a burgeoning field in organic chemistry owing to the very high stereoselectives and mild conditions associated with these types of reactions. Deng and co-workers reported the first, organocatalytic, enantioselective peroxidation of  $\alpha,\beta$ -unsaturated ketones by the modification of a well-established epoxidation pathway.<sup>104</sup> A cinchona-derived catalyst **76** was employed, which not only aids the asymmetric nucleophilic addition of the hydroperoxide to the iminium intermediate, but also influences the partitioning of the peroxyenamine intermediate between epoxidation and peroxidation pathways (Table 56). The  $\beta$ -peroxyketones were isolated in moderate to high yields, with excellent enantioselectivity observed across a range of aliphatic and aromatic unsaturated ketones (entries 1–22). The reaction was compatible with different peroxide sources including TBHP (entries 1–8), cumene hydroperoxide (entries 9–16) and  $\alpha$ -methoxy iso-propyl hydroperoxide (entries 17–22). The latter is notable as the resulting alkyl peroxides may be readily converted to hydroperoxides following acidic hydrolysis.

This work was later expanded to encompass  $\alpha,\beta$ -unsaturated aldehydes using a similar catalyst system.<sup>105</sup> It was found that the degree of enantioselectivity was dependent on the peroxide source, and that the highest selectivities were recorded with  $\alpha$ -methoxydiphenyl hydroperoxide. Accordingly, peroxidation of a range of enals with quinine-derived **76** as the catalyst furnished  $\beta$ -peroxyaldehydes in yields of 54–67% and ee values of 87–91% (Table 57, entries 1–5). Switching to quinidine-derived catalyst **77**, afforded  $\beta$ -peroxyaldehydes with the opposite stereochemical configuration in comparable yields and ee's (entries 6–10).

In parallel work, we investigated the cinchona-catalysed, asymmetric peroxidation of  $\alpha,\beta$ -unsaturated aldehydes with TBHP.<sup>106</sup> As the intermediate  $\beta$ -peroxyaldehydes were found to be unstable, *in situ* Pinnick oxidation afforded the corresponding  $\beta$ -peroxycarboxylic acids in high yields and good ee's (Table 58). Formation of the (*R*)-enantiomer was preferred in all cases, with no discernible relationship between the degree of stereoselectivity and chain length evident (entries 1–9). This methodology was also compatible with cumene hydroperoxide and the resultant  $\beta$ -peroxyaldehydes were reduced to stable  $\beta$ -peroxyalcohols (entries 11–19). The choice of peroxide was found to impact on enantioselectivity, with cumene hydroperoxide resulting in slightly lower ee's than TBHP (entries 1–9 *vs.* 11–19).

Deng has also reported the enantioselective peroxidation of unsaturated nitroalkenes.<sup>107</sup> In this instance, the most efficient



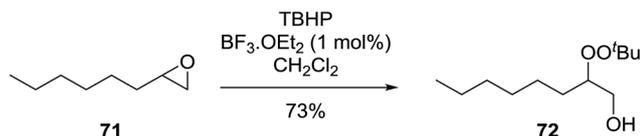
Table 51 Synthesis of  $\beta$ -hydroperoxy alcohols in the presence of  $\text{SbCl}_3/\text{SiO}_2$ 

Entry	Substrate	Without sonication		With sonication		Product
		Time (h)	Yield	Time (h)	Yield	
1		9	85%	1.5	86%	
2		12	72%	2	75%	
3		6	85%	1	85%	
4		2	85%	0.5	77%	
5		5	85%	1.5	85%	
6		5	86%	1	85%	
7		5	78%	1	78%	
8		10	81%	2	85%	



Table 51 (Contd.)

Entry	Substrate	Without sonication		With sonication		Product
		Time (h)	Yield	Time (h)	Yield	
9		8	82%	1.5	82%	
10		12	82%	2.0	83%	
11		12	82%	2.0	83%	

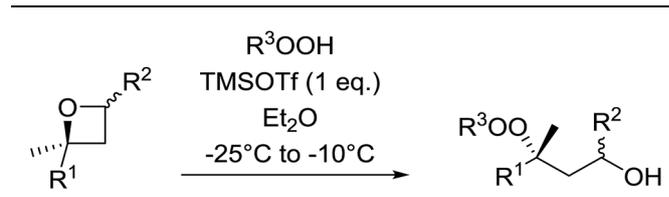


Scheme 14

catalyst was determined to be 78, a sulphonamide derivative of 76 (Table 59). Further optimisation studies indicated that both yields and enantioselectivity were strongly influenced by the number of equivalents of cumene hydroperoxide and the reaction concentration. Aromatic nitroalkenes bearing either *meta*- or *para*-substituted rings were transformed into the corresponding  $\beta$ -peroxy nitroalkanes in good yields and enantioselectivities (entries 2–8). Aliphatic nitroalkenes were also tolerated under these conditions (entries 9–12) as were other peroxides, such as 1-hydroperoxy-1-methoxyethylbenzene, which furnished the target peroxides with high diastereoselectivity (entries 13–17). The synthetic utility of these latter compounds lies in their ability to be transformed into the corresponding hydroperoxides in high yields on treatment with Amberlyst 15.

Lattanzi used  $\alpha,\alpha$ -diarylprolinol-derived catalyst 79 for the successful peroxidation of aromatic-derived nitroalkenes, generating enantiomerically enriched  $\beta$ -peroxynitroalkanes (Table 60).<sup>108</sup> Aromatic  $\beta$ -nitrostyrenes, bearing both electron-donating and electron-withdrawing substituents, afforded the products with high enantioselectivities, albeit in lower yields for the latter group (entries 1–5 & 6–8). Good asymmetric induction was maintained for heteroaryl-substituted substrates but overall

Table 52 Lewis acid-mediated opening of oxetanes by peroxides



Entry	R <sup>1</sup>	R <sup>2</sup>	R <sup>3</sup>	Lewis acid (eq.)	Yield
1	Hexadecyl	H	H	TMSOTf (0.4)	48%
2	Hexadecyl	H	H	Yb(OTf) <sub>3</sub> (0.1)	60%
3		H	H	TMSOTf (0.1)	46%
4		H	H	Yb(OTf) <sub>3</sub> (0.1)	48%
5		Me	H	TMSOTf (0.1)	31%
6		Me	H	Yb(OTf) <sub>3</sub> (0.1)	40%
7	C <sub>16</sub> H <sub>33</sub>	H	THP-	TMSOTf (0.25)	39%
8		H	<i>t</i> -Bu	TMSOTf (0.1)	54%
9		Me	<i>t</i> -Bu	TMSOTf (0.1)	51%



Table 53 Tungsten-catalysed perhydrolysis of dimethyl ketals

Entry	R <sup>1</sup>	R <sup>2</sup>	Yield
1	-(CH <sub>2</sub> ) <sub>4</sub> -		83%
2	-(CH <sub>2</sub> ) <sub>5</sub> -		81%
3	-(CH <sub>2</sub> ) <sub>11</sub> -		67%
4	<i>n</i> -C <sub>4</sub> H <sub>9</sub>	<i>n</i> -C <sub>4</sub> H <sub>9</sub>	72%
5	C <sub>2</sub> H <sub>5</sub>	<i>n</i> -C <sub>6</sub> H <sub>13</sub>	70%

yields were negatively impacted (entries 11 and 12). The outcome was more unpredictable with aliphatic substrates with a cyclohexyl nitroalkene affording high enantiomeric excess (entry 13) whereas peroxidation of pentyl nitroalkene furnished a low yielding, racemic mixture (entry 14). It is believed that catalyst **79** serves as a bifunctional promoter working *via* deprotonation of *tert*-butyl hydroperoxide to generate the contact ion-pair. The intermolecular hydrogen bonding between the catalyst and the oxygen atom orientates the nitroalkene and favours attack of the peroxy anion on the Si face.

Antilla and co-workers have employed chiral phosphoric acid **80** in the asymmetric peroxidation of acylated imines, forming optically active  $\alpha$ -amino peroxides (Table 61).<sup>109</sup> It was discovered that the degree of enantioselectivity was dependent on the

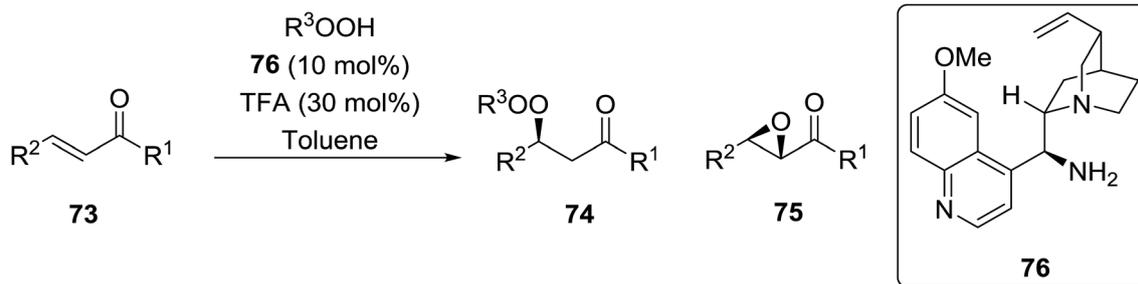
Table 54 Lewis acid-mediated peroxidation of silyl ketene acetals

Entry	R <sup>1</sup>	R <sup>2</sup>	X	Lewis acid	Yield	d.r.
1		TBDMS	O	TMSOTf	18%	54 : 46
2		TBDMS	O	TiCl <sub>4</sub>	48%	55 : 45
3		TMS	S	TMSOTf	40%	50 : 50

Table 55 PyBidine/NiCl<sub>2</sub>-catalysed asymmetric addition of peroxides to ketimines

Entry	R	Yield	ee
1	H	99%	94%
2	5-Me	99%	94%
3	5-MeO	99%	92%
4	5-F	99%	94%
5	5-Cl	99%	88%
6	5-Br	99%	92%
7	6-Br	86%	91%



Table 56 Asymmetric peroxidation of  $\alpha,\beta$ -unsaturated ketones

Entry <sup>a</sup>	R <sup>1</sup>	R <sup>2</sup>	R <sup>3</sup>	74 : 75	Yield	ee 74
1	Me	CH <sub>2</sub> Bn	<i>t</i> -Bu	92 : 8	85%	91%
2	Me	Me	<i>t</i> -Bu	94 : 6	88%	84%
3	Me	<i>n</i> -Pr	<i>t</i> -Bu	94 : 5	91%	90%
4	Me	<i>n</i> -Pen	<i>t</i> -Bu	93 : 7	86%	93%
5	Me	(CH <sub>2</sub> ) <sub>3</sub> OBn	<i>t</i> -Bu	90 : 10	65%	91%
6	Et	Me	<i>t</i> -Bu	95 : 5	90%	89%
7	<i>n</i> -Bu	Me	<i>t</i> -Bu	94 : 6	89%	87%
8	<i>n</i> -Bu	<i>n</i> -Pr	<i>t</i> -Bu	86 : 14	64%	94%
9	Me	CH <sub>2</sub> Bn	C(Me) <sub>2</sub> Ph	86 : 14	74%	94%
10	Me	Me	C(Me) <sub>2</sub> Ph	77 : 23	70%	92%
11	Me	<i>n</i> -Pr	C(Me) <sub>2</sub> Ph	88 : 12	75%	92%
12	Me	<i>n</i> -Pen	C(Me) <sub>2</sub> Ph	87 : 13	77%	95%
13	Me	(CH <sub>2</sub> ) <sub>3</sub> OBn	C(Me) <sub>2</sub> Ph	90 : 10	82%	96%
14	Et	Me	C(Me) <sub>2</sub> Ph	89 : 11	75%	94%
15	<i>n</i> -Bu	Me	C(Me) <sub>2</sub> Ph	85 : 15	66%	96%
16	<i>n</i> -Bu	<i>n</i> -Pr	C(Me) <sub>2</sub> Ph	65 : 35	55%	97%
17	Me	CH <sub>2</sub> Bn	C(Me) <sub>2</sub> OMe	77 : 23	60%	92%
18	Me	<i>n</i> -Pr	C(Me) <sub>2</sub> OMe	86 : 14	70%	95%
19	Me	<i>n</i> -Pen	C(Me) <sub>2</sub> OMe	88 : 12	62%	95%
20	Et	Me	C(Me) <sub>2</sub> OMe	95 : 5	63%	95%
21	Et	<i>n</i> -Hep	C(Me) <sub>2</sub> OMe	78 : 22	42%	94%
22	<i>n</i> -Bu	Me	C(Me) <sub>2</sub> OMe	95 : 5	60%	94%

<sup>a</sup> Entries 1–9 were run at 23 °C; entries 10–22 were run at 0 °C.

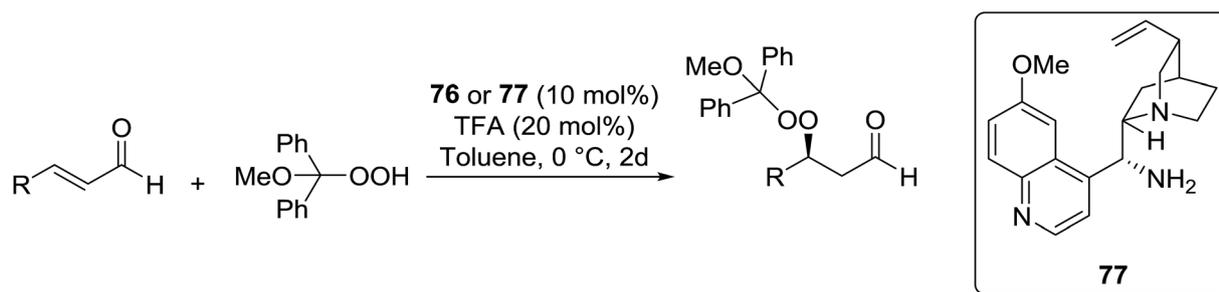
substitution pattern of the aromatic acyl protecting group, with the introduction of methoxy groups leading to an increase in asymmetric induction (entries 1 vs. 2 vs. 6). With the 3,5-dimethoxybenzoyl protecting group in place, imines with electron-withdrawing or electron-donating groups were subjected to peroxidation with TBHP and consistently high yields and enantioselectivities were recorded (entries 7–15). Peroxidation with cumene hydroperoxide was also feasible under these conditions (entries 16–18). It is believed that the bifunctional nature of catalyst **80** is responsible for the dual activation of both the imine substrate and the peroxide through hydrogen-bonding interactions. This creates a chiral environment which facilitates the highly stereoselective addition of the peroxide to the activated imine.

Chen *et al.* developed the first, peroxo-asymmetric, allylic alkylation of bulky hydroperoxyalkanes with Morita–Baylis–Hillman carbonates using modified cinchona alkaloids to afford chiral  $\alpha$ -methylene- $\beta$ -hydroxy esters (Table 62).<sup>110</sup> Following initial screening studies, it was determined that hydroquinidine 1,4-phthalazinediyl diether [(DHQD)<sub>2</sub>PHAL] in carbon tetrachloride was the most effective catalyst system.

Good to excellent ee's were obtained for both electron poor (entries 2–5) and electron rich (entries 6–9) substrates. Hetero-aromatic substrates were also tolerated under these conditions (entries 10 and 11). The reaction proceeds by way of 1,4-addition of the tertiary amine to the activated alkene, resulting in loss of the OBoc group. This is followed by asymmetric allylic addition of the peroxide anion and finally formation of the  $\alpha$ -methylene- $\beta$ -peroxyester.

A novel, organocatalytic O–H insertion of  $\alpha$ -aryl diazoesters into hydroperoxides to afford  $\alpha$ -peroxyesters has been reported by Mattson and Fisher.<sup>111</sup> This approach builds on earlier work on the S–H and O–H insertion of aryl diazoesters into thiols and carboxylic acids using urea catalyst **81**.<sup>112</sup> Initial screening indicated that highest yields were recorded when a twofold excess of the diazoester was employed with TBHP acting as the limiting reagent, while increasing the reaction temperature led to a significant decrease in reaction times. The presence of highly activating substituents were found to afford higher yields (Table 63, entries 1–3) whereas less activating groups returned lower yields (entries 4 and 5). Highly deactivated substrates failed to provide the desired product even at elevated



Table 57 Asymmetric peroxidation of  $\alpha,\beta$ -unsaturated aldehydes with  $\alpha$ -methoxydiphenyl hydroperoxide

Entry	R	Catalyst	Yields	ee
1	<i>n</i> -Hexyl	76	60%	91% ( <i>R</i> )
2	<i>n</i> -Pentyl	76	62%	87% ( <i>R</i> )
3	<i>n</i> -Pr	76	67%	90% ( <i>R</i> )
4	<i>i</i> -Bu	76	57%	90% ( <i>R</i> )
5	-CH <sub>2</sub> Bn	76	61%	90% ( <i>R</i> )
6		77	60%	85% ( <i>S</i> )
7		77	58%	86% ( <i>S</i> )
8		77	54%	87% ( <i>S</i> )
9		77	55%	87% ( <i>S</i> )
10		77	58%	85% ( <i>S</i> )

temperatures and with prolonged reaction times (entry 10). Variation of the ester groups (entries 7 and 8) or of the peroxide to cumene hydroperoxide (entry 9) was also tolerated.

Tan and co-workers reported the formation of a hydroperoxide oxindole side product in their investigations of enantioselective  $\alpha$ -hydroxylation of oxindoles with chiral pentanidiums (Scheme 15).<sup>113</sup> They discovered that the ratio of hydroperoxide to alcohol produced was dependent on the amount of molecular oxygen in the reaction. When an oxygen balloon was used instead of air, the hydroperoxide oxindole was isolated in a high yield (85%) and high enantioselectivity (80% ee). It was also observed that more polar solvents favoured the formation of the hydroperoxide oxindole.

## 4 Oxygen- or ozone-mediated reactions

In an effort to synthesise potentially bioactive 1,2,4-trioxanes, Griesbeck and co-workers first prepared a range of  $\beta$ -hydroperoxy alcohols *via* a solvent-free photooxygenation of chiral allylic alcohols.<sup>114</sup> The photooxygenation of a series of allylic alcohols using a polystyrene-divinylbenzene polymer matrix doped with adsorbed porphyrin sensitizers (*e.g.* tetraphenylporphyrin or TPP) resulted in the formation of a *syn* or *anti*

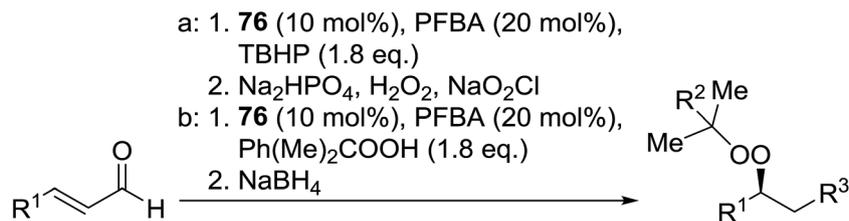
diastomeric mixture of  $\beta$ -hydroperoxy alcohols in good yields (Table 64, entries 1–8). All of the reactions were found to proceed with a preference for the *syn*-diastereomer.

In subsequent work, Griesbeck further expanded upon this approach to encompass the synthesis of perorthoesters and cycloperoxides. This involved a three-step process with the key step comprising the peroxidation of unsaturated aldol adducts by way of a singlet oxygen ene reaction (Scheme 16).<sup>115</sup> The photooxygenation proceeded with complete conversion and without any overperoxidation or side products.

Gollnick and Knutzen-Mies have conducted an extensive study on the photooxygenation of 2,3-dihydrofurans with singlet oxygen in various solvents.<sup>116</sup> They found that the highest ratios of acyclic hydroperoxides were obtained when benzene was used as the reaction medium (Table 65, entries 1–4). These allylic hydroperoxides ultimately decomposed into the corresponding furans with the concomitant loss of hydrogen peroxide. The allylic hydroperoxides were isolated alongside dioxetane side products which also decomposed slowly at ambient temperature to form the corresponding dicarbonyl compounds. In later work, Tung *et al.* applied this methodology to the synthesis of  $\alpha,\beta$ -unsaturated  $\gamma$ -lactones.<sup>117</sup>

Alberti and Orfanopoulos have conducted an exhaustive study on the choice of solvent and sensitizer on the allylic



Table 58 Peroxidation of  $\alpha,\beta$ -unsaturated aldehydes with TBHP or cumene hydroperoxide

Entry	R <sup>1</sup>	R <sup>2</sup>	Method	R <sup>3</sup>	Yield	ee
1	CH <sub>3</sub>	CH <sub>3</sub>	a	CO <sub>2</sub> H	90%	60%
2	CH <sub>2</sub> CH <sub>3</sub>	CH <sub>3</sub>	a	CO <sub>2</sub> H	91%	63%
3	(CH <sub>2</sub> ) <sub>2</sub> CH <sub>3</sub>	CH <sub>3</sub>	a	CO <sub>2</sub> H	87%	66%
4	(CH <sub>2</sub> ) <sub>3</sub> CH <sub>3</sub>	CH <sub>3</sub>	a	CO <sub>2</sub> H	89%	68%
5	(CH <sub>2</sub> ) <sub>4</sub> CH <sub>3</sub>	CH <sub>3</sub>	a	CO <sub>2</sub> H	92%	65%
6	(CH <sub>2</sub> ) <sub>5</sub> CH <sub>3</sub>	CH <sub>3</sub>	a	CO <sub>2</sub> H	86%	66%
7	(CH <sub>2</sub> ) <sub>6</sub> CH <sub>3</sub>	CH <sub>3</sub>	a	CO <sub>2</sub> H	88%	65%
8	(CH <sub>2</sub> ) <sub>7</sub> CH <sub>3</sub>	CH <sub>3</sub>	a	CO <sub>2</sub> H	94%	64%
9	(CH <sub>2</sub> ) <sub>8</sub> CH <sub>3</sub>	CH <sub>3</sub>	a	CO <sub>2</sub> H	94%	66%
10	(CH <sub>2</sub> ) <sub>2</sub> Ph	CH <sub>3</sub>	a	CO <sub>2</sub> H	77%	66%
11	CH <sub>3</sub>	Ph	b	CH <sub>2</sub> OH	83%	56%
12	CH <sub>2</sub> CH <sub>3</sub>	Ph	b	CH <sub>2</sub> OH	81%	64%
13	(CH <sub>2</sub> ) <sub>2</sub> CH <sub>3</sub>	Ph	b	CH <sub>2</sub> OH	77%	62%
14	(CH <sub>2</sub> ) <sub>3</sub> CH <sub>3</sub>	Ph	b	CH <sub>2</sub> OH	84%	66%
15	(CH <sub>2</sub> ) <sub>4</sub> CH <sub>3</sub>	Ph	b	CH <sub>2</sub> OH	82%	59%
16	(CH <sub>2</sub> ) <sub>5</sub> CH <sub>3</sub>	Ph	b	CH <sub>2</sub> OH	76%	64%
17	(CH <sub>2</sub> ) <sub>6</sub> CH <sub>3</sub>	Ph	b	CH <sub>2</sub> OH	78%	58%
18	(CH <sub>2</sub> ) <sub>7</sub> CH <sub>3</sub>	Ph	b	CH <sub>2</sub> OH	84%	65%
19	(CH <sub>2</sub> ) <sub>8</sub> CH <sub>3</sub>	Ph	b	CH <sub>2</sub> OH	80%	55%

oxyfunctionalisation of alkenes with singlet oxygen.<sup>118</sup> They found that use of aprotic solvents saw a small preference for hydrogen abstraction from the methyl group *cis*- to the trifluoromethyl substituent (Table 66, entries 1–4). By contrast, in protic solvents, the preference for hydrogen abstraction from this group increases significantly (entries 5–7).

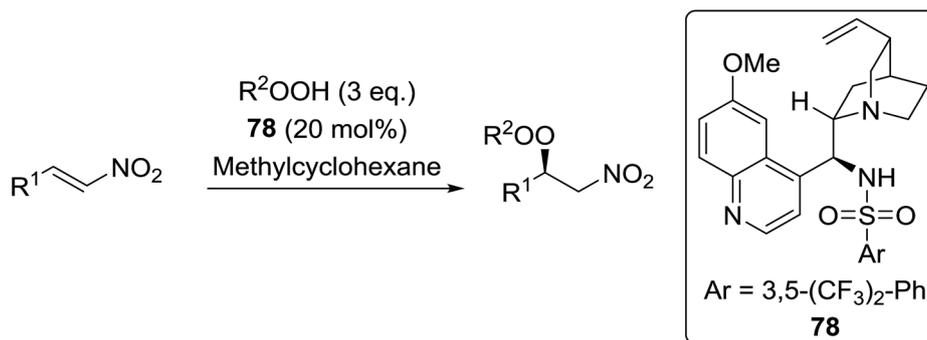
Stratakis *et al.* have found that the regio- and diastereoselectivity of the ene hydroperoxidation reaction of (*R*)-(-)- $\alpha$ -phellandrene can be significantly altered on addition of zeolites (Table 67).<sup>119</sup> Reaction of singlet oxygen with (*R*)-(-)- $\alpha$ -phellandrene **96** affords the two diastereomeric endoperoxides **97** and **98** as the major products along with hydroperoxides **99** and **100** (entry 1). When the same substrate is instead subjected to intra-zeolite photo-oxygenation, exomethylene ene adduct **100** is a significant product. The authors suggest that the cation- $\pi$  interactions within the confined environment of the Na-Y zeolite can affect the profile of the ene pathway to afford **100** as the major ene product. A similar approach has been used by other groups for substrates such as chiral alkenes and isobutenylarenes.<sup>120–122</sup>

Ramamurthy *et al.* reported unprecedented selectivity during the singlet oxygen-mediated oxidation of olefins included within dye-exchanged zeolites.<sup>123,124</sup> Following irradiation in a Kimax tube containing a zeolite and the alkene in a hexane slurry, the hydroperoxide products were isolated in yields of 65% to 75% (Table 68). The ratio of secondary to tertiary products was strongly influenced by the choice of zeolite

(entries 1–5). The authors speculate that the alkene is adsorbed to the surface of the zeolite *via* a  $\pi$ -cation interaction. Accordingly, if the R-group is bulky, then steric strain will cause internal rotation of the substrate, placing the methylene hydrogens away from the incoming singlet oxygen and no tertiary hydroperoxide will be formed. By contrast, with larger cations such as cesium, the alkene may be forced to adsorb further from the surface, thus reducing the steric strain and allowing for the formation of small amounts of the tertiary hydroperoxide. Similar findings have been made by other groups in this field.<sup>125</sup>

Dussault *et al.* have demonstrated that allylstannanes and allylsilanes are effective directing groups for controlling the regio- and stereoselectivity of a variety of singlet oxygen addition reactions.<sup>126</sup> Allylstannanes were found to be the better directing group as exemplified by the photooxygenation of tributylstannyl enoate (*R*)-**104** (R = Bu) with tetraphenylporphyrin as the sensitizer (Table 69). This oxygenation reaction yielded  $\beta$ -stannyl hydroperoxide (*R*)-**105** with smaller amounts of a 1,2-dioxalane arising from migration of the tri-butyltin group (entries 1 and 2). By contrast, oxygenation of triphenylstannyl enoate (*S*)-**104** (R = Ph) furnished only the H-ene product, possibly reflecting the relative migratory aptitudes of the triphenyl- and tri-butylstannyl groups (entry 3). It is interesting to note that the oxygenation of allylstannanes proceeds preferentially with inversion of chirality (entries 1–3).



Table 59 Peroxidation of  $\alpha,\beta$ -unsaturated nitroalkenes

Entry	R <sup>1</sup>	R <sup>2</sup>	Time (h)	Yield	ee or d.r.
1	Ph	PhC(Me) <sub>2</sub>	80	62%	93%
2	4-MeC <sub>6</sub> H <sub>4</sub>	PhC(Me) <sub>2</sub>	120	51%	88%
3	3-MeC <sub>6</sub> H <sub>4</sub>	PhC(Me) <sub>2</sub>	96	58%	90%
4	4-BrC <sub>6</sub> H <sub>4</sub>	PhC(Me) <sub>2</sub>	96	43%	91%
5	3-BrC <sub>6</sub> H <sub>4</sub>	PhC(Me) <sub>2</sub>	120	43%	87%
6	4-ClC <sub>6</sub> H <sub>4</sub>	PhC(Me) <sub>2</sub>	96	52%	94%
7	4-FC <sub>6</sub> H <sub>4</sub>	PhC(Me) <sub>2</sub>	120	63%	88%
8	4-MeOC <sub>6</sub> H <sub>4</sub>	PhC(Me) <sub>2</sub>	120	65%	92%
9	<i>n</i> -Bu	PhC(Me) <sub>2</sub>	120	59%	83%
10	<i>n</i> -Heptyl	PhC(Me) <sub>2</sub>	120	61%	90%
11	-CH <sub>2</sub> Bn	PhC(Me) <sub>2</sub>	88	67%	84%
12	<i>i</i> -Bu	PhC(Me) <sub>2</sub>	100	55%	86%
13	-CH <sub>2</sub> Bn	PhCMe(OMe)	144	80%	6.5 : 1 d.r.
14	<i>n</i> -Pr	PhCMe(OMe)	144	81%	6.8 : 1 d.r.
15	<i>n</i> -Bu	PhCMe(OMe)	144	67%	6.2 : 1 d.r.
16	<i>n</i> -Heptyl	PhCMe(OMe)	140	74%	8.3 : 1 d.r.
17	<i>i</i> -Bu	PhCMe(OMe)	148	68%	6.1 : 1 d.r.

This work was further developed to include functionalised allylsilanes (Table 70). Oxygenation of the *E*-allylsilanes led to the predominant formation of *Z*-hydroperoxyvinylsilanes, derived from the H-ene decomposition of the intermediate peroxide. A reversal in selectivity was observed when *Z*-allylsilanes were employed (entries 4 and 5) with formation of the *E*-alkene products being favoured. The reversal in regioselectivity is likely due to the influence of 1,3-allylic strain. A similar methodology has also been successfully employed by others in the synthesis of lophine peroxides.<sup>127</sup>

Tomooka *et al.* has reported the successful peroxidation of  $\gamma$ -silyl allylic alcohols employing ozone as the oxidant.<sup>128</sup> Peroxidation of allylic alcohols proceeded smoothly in ethyl acetate affording the target peroxides in good yields following a reductive work-up with sodium borohydride (Table 71, entries 1 and 2). Silyl peroxides were also obtained from silyl ethers indicating that a free hydroxyl group was not essential (entries 3–7). For substrates bearing an  $\alpha$ -stereogenic centre, the reaction exhibited high diastereoselectivity with *anti*-selectivity becoming more pronounced with increasing steric bulk (entries 4–7). In the case of a bulky *tert*-butyl substituent, the *anti*-product was formed exclusively (entry 7). In the absence of a reductive work-up,  $\alpha$ -formyl silyl peroxides were formed preferentially.<sup>129</sup>

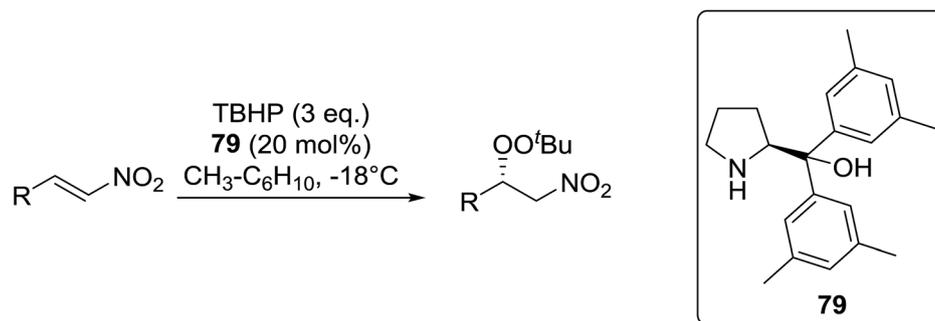
Dussault has demonstrated the application of ozone-mediated peroxidation in the synthesis of peroxyplakoric acids.<sup>130</sup> Methanolic ozonolysis of the methylene group in **109** furnished **110** in 88% yield as a 1 : 1 mixture of hydroperoxyacetals (Scheme 17).

Andreev observed that the oxidation of pyrrole, furan and thiophene by ozone in a solution of glacial acetic acid returned primarily peroxide-containing compounds although actual yields are not reported (Scheme 18).<sup>131</sup> The reaction is believed to proceed by a 1,3-dipolar cycloaddition with the formation of a monoozonide intermediate. The intermediate subsequently forms a diozonide which ring opens to form a hydroperoxy peroxide.

## 5 Miscellaneous reactions

Research into C–H activation has attracted the attention of many groups over the past decade.<sup>132</sup> Wan *et al.* have discovered that tetra-butylammonium iodide effectively catalyses the C–H oxidation of aldehydes with TBHP as oxidant.<sup>133</sup> Iodide was critical for efficient conversion, as neither tetra-butylammonium bromide nor tetra-butylammonium chloride furnished the target *tert*-butyl peresters. A wide variety of aromatic aldehydes were tolerated irrespective of the nature of the substituent or the substitution pattern (Table 72, entries 1–18). Both



Table 60 Asymmetric  $\beta$ -peroxidation of *trans*-nitroalkenes under prolinol catalysis

Entry	R	Yield	ee
1	Ph	72%	84%
2	4-MeC <sub>6</sub> H <sub>4</sub>	59%	83%
3	3,4-(Me) <sub>2</sub> C <sub>6</sub> H <sub>3</sub>	70%	83%
4	4- <i>t</i> -BuC <sub>6</sub> H <sub>4</sub>	83%	83%
5	2-MeC <sub>6</sub> H <sub>4</sub>	62%	43%
6	4-CF <sub>3</sub> C <sub>6</sub> H <sub>4</sub>	60%	78%
7	4-BrC <sub>6</sub> H <sub>4</sub>	41%	82%
8	4-ClC <sub>6</sub> H <sub>4</sub>	80%	84%
9	3-MeOC <sub>6</sub> H <sub>4</sub>	40%	80%
10	2-Naphthyl	38%	80%
11	2-Furyl	37%	81%
12	3-Furyl	45%	83%
13	Cyclohexyl	73%	72%
14	<i>n</i> -Pen	20%	0%

heteroaromatic (entry 18) and aliphatic (entry 19) aldehydes also underwent C–H activation, albeit in more moderate yields for the latter. The authors ascribe a radical mechanism to the transformation as evidenced by the formation of an acylated-adduct on addition of a radical trapping agent (*i.e.* TEMPO) to a mixture of 2-naphthaldehyde, TBHP and tetra-butylammonium iodide.

A novel method for the synthesis of peroxides based on the CH activation of malonates,  $\beta$ -ketoesters and cyanoacetic esters has been described by Terent'ev and co-workers.<sup>134</sup> Peroxides were prepared in 31–89% yields following treatment with a combination of Bu<sub>4</sub>Ni/TBHP (Table 73). TBHP plays a dual role by acting both as an oxidant and an oxygen source for the C–O coupling. The yields of peroxides prepared from  $\beta$ -ketoesters (entries 9–12) or cyanoacetic esters (entries 13–16) were approximately half those obtained from malonate substrates (entries 1–8). Attempts to peroxidise  $\beta$ -diketones proved unsuccessful.

Yu and Shen discovered that tetra-*n*-butylammonium iodide is an effective catalyst for the C–H peroxidation of amides.<sup>135</sup> The reaction requires an excess of TBHP as oxidant and a substoichiometric amount of tetra-*n*-butylammonium to effect peroxidation adjacent to the nitrogen amide in a variety of amides. Compounds containing electron-rich or electron-poor aryl groups furnished the target *tert*-butylperoxyamido acetals in good yields (Table 74, entries 1–4). The transformation of naphthalene- and thiophene-based substrates (entries 5 and 6) was similarly

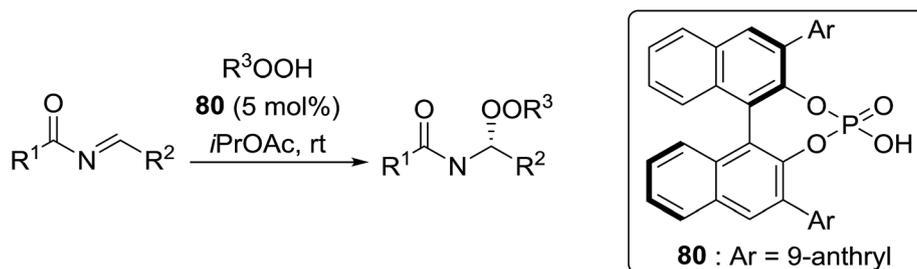
successful. Variation of *N*-benzyl substituents was also investigated, and the methodology was found to be compatible with a variety of aromatic rings bearing electron-donating and electron-withdrawing groups (entries 9–14) as well as pyridyl and vinyl groups (entries 15 & 16). However, attempted peroxidation of *N*-butylbenzamide proved fruitless. Changes in the reaction temperature or solvent were accompanied by decreased yields. The reaction most likely proceeds by a radical mechanism as evidenced by a significant reduction in yields on addition of TEMPO, a known radical scavenger.

We have previously described the work of Patel *et al.* on the copper-catalysed cycloalkylation–peroxidation of alkenes (Section 2.2). Recently, this group has successfully developed a metal-free difunctionalisation of 3-acetylcoumarins using cycloalkanes and TBHP.<sup>136</sup> A range of cycloalkylated  $\alpha$ -peroxy products were formed in moderate to good yields irrespective of type of 3-acyl group (Table 75, entries 1–4) or of the ring substituents present (entries 5–11) in various coumarins. Substituting cyclohexane with cyclopentane furnished the desired product in 46% yield (entry 12). The use of other C<sub>sp<sup>3</sup>-H</sub> hydrocarbon solvents *in lieu* of cyclohexane (*e.g.* toluene) gave no benzylated  $\alpha$ -peroxy product, instead resulting in a mixture of benzaldehyde and benzoic acid.

The metal-mediated conversion of carbonyls to *gem*-dihydroperoxides is a well known process (Section 2.4). Liebscher and co-workers have employed camphorsulfonic acid (CSA) to catalyse the conversion of aldehydes directly to the



Table 61 Asymmetric peroxidation of imines under chiral phosphoric acid catalysis

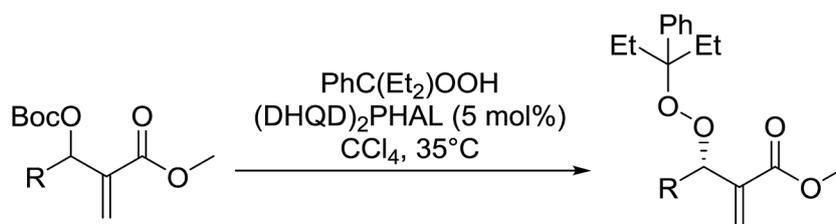


Entry	R <sup>1</sup>	R <sup>2</sup>	R <sup>3</sup>	Yield	ee
1	Ph	Ph	<i>t</i> -Bu	84%	86%
2	4-MeOC <sub>6</sub> H <sub>4</sub>	Ph	<i>t</i> -Bu	83%	90%
3	2-MeC <sub>6</sub> H <sub>4</sub>	Ph	<i>t</i> -Bu	92%	84%
4	3-MeC <sub>6</sub> H <sub>4</sub>	Ph	<i>t</i> -Bu	83%	88%
5	3-MeOC <sub>6</sub> H <sub>4</sub>	Ph	<i>t</i> -Bu	82%	97%
6	3,5-(MeO) <sub>2</sub> C <sub>6</sub> H <sub>3</sub>	Ph	<i>t</i> -Bu	81%	96%
7	3,5-(MeO) <sub>2</sub> C <sub>6</sub> H <sub>3</sub>	4-FC <sub>6</sub> H <sub>4</sub>	<i>t</i> -Bu	95%	88%
8	3,5-(MeO) <sub>2</sub> C <sub>6</sub> H <sub>3</sub>	4-ClC <sub>6</sub> H <sub>4</sub>	<i>t</i> -Bu	98%	87%
9	3,5-(MeO) <sub>2</sub> C <sub>6</sub> H <sub>3</sub>	4-BrC <sub>6</sub> H <sub>4</sub>	<i>t</i> -Bu	98%	82%
10	3,5-(MeO) <sub>2</sub> C <sub>6</sub> H <sub>3</sub>	4-MeOC <sub>6</sub> H <sub>4</sub>	<i>t</i> -Bu	95%	77%
11	3,5-(MeO) <sub>2</sub> C <sub>6</sub> H <sub>3</sub>	2-MeOC <sub>6</sub> H <sub>4</sub>	<i>t</i> -Bu	91%	75%
12	3-MeOC <sub>6</sub> H <sub>4</sub>	3-MeC <sub>6</sub> H <sub>4</sub>	<i>t</i> -Bu	91%	91%
13	3-MeOC <sub>6</sub> H <sub>4</sub>	4-MeOC <sub>6</sub> H <sub>4</sub>	<i>t</i> -Bu	90%	86%
14	3-MeOC <sub>6</sub> H <sub>4</sub>	4-ClC <sub>6</sub> H <sub>4</sub>	<i>t</i> -Bu	89%	86%
15	3-MeOC <sub>6</sub> H <sub>4</sub>	4-MeC <sub>6</sub> H <sub>4</sub>	<i>t</i> -Bu	97%	92%
16	3,5-(MeO) <sub>2</sub> C <sub>6</sub> H <sub>3</sub>	4-ClC <sub>6</sub> H <sub>4</sub>	C(Me) <sub>2</sub> Ph	96%	91%
17	3,5-(MeO) <sub>2</sub> C <sub>6</sub> H <sub>3</sub>	4-FC <sub>6</sub> H <sub>4</sub>	C(Me) <sub>2</sub> Ph	93%	90%
18	3,5-(MeO) <sub>2</sub> C <sub>6</sub> H <sub>3</sub>	4-MeC <sub>6</sub> H <sub>4</sub>	C(Me) <sub>2</sub> Ph	98%	89%

corresponding *gem*-dihydroperoxides on treatment with aqueous hydrogen peroxide in a biphasic system with ether.<sup>137</sup> The use of a biphasic system is crucial, as the application of

etheral hydrogen peroxide to aldehydes leads instead to perhydrates.<sup>138</sup> Both acyclic (Table 76, entries 1–7) and cyclic (entry 6) aliphatic aldehydes afforded the desired products in

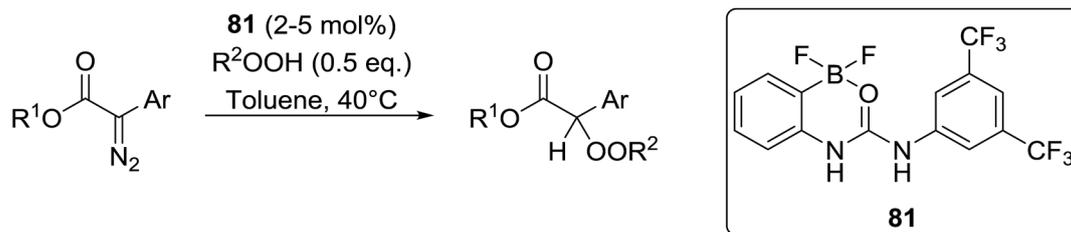
Table 62 Cinchona-catalysed asymmetric peroxidation of Morita–Bayliss–Hillman carbonates



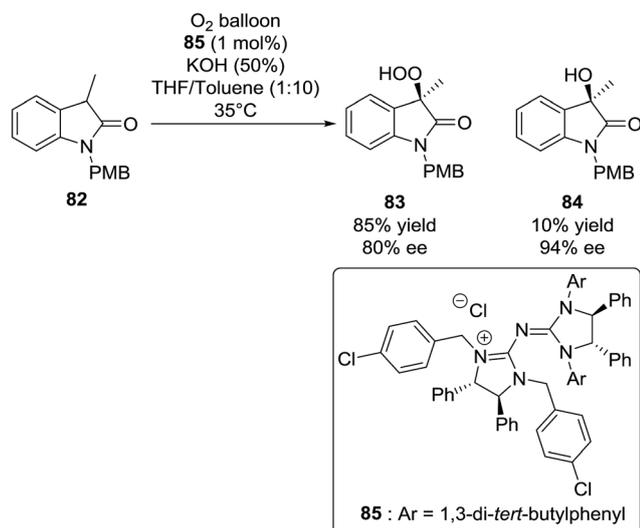
Entry	R	Time (h)	Yield	ee
1	Ph	48	79%	93%
2	4-FC <sub>6</sub> H <sub>4</sub>	58	69%	90%
3	4-ClC <sub>6</sub> H <sub>4</sub>	58	71%	89%
4	3-ClC <sub>6</sub> H <sub>4</sub>	48	71%	83%
5	3,4-Cl <sub>2</sub> C <sub>6</sub> H <sub>3</sub>	46	73%	88%
6	4-MeC <sub>6</sub> H <sub>4</sub>	50	65%	86%
7	3-MeC <sub>6</sub> H <sub>4</sub>	47	67%	92%
8	4-MeOC <sub>6</sub> H <sub>4</sub>	47	73%	93%
9	3,4-(CH <sub>2</sub> O) <sub>2</sub> C <sub>6</sub> H <sub>3</sub>	52	50%	89%
10	2-Thienyl	48	53%	92%
11	2-Furyl	56	62%	91%



Table 63 Organocatalysed O–H insertions of hydroperoxides

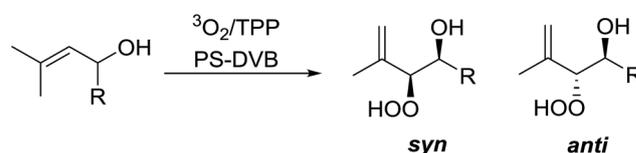


Entry	R <sup>1</sup>	Ar	R <sup>2</sup>	Yield
1	Me	4-MeOC <sub>6</sub> H <sub>4</sub>	<i>t</i> -Bu	71%
2	Me	2-MeOC <sub>6</sub> H <sub>4</sub>	<i>t</i> -Bu	63%
3	Me	4-TBSOC <sub>6</sub> H <sub>4</sub>	<i>t</i> -Bu	85%
4	Me	4-MeC <sub>6</sub> H <sub>4</sub>	<i>t</i> -Bu	32%
5	Me	4-AcOC <sub>6</sub> H <sub>4</sub>	<i>t</i> -Bu	50%
6	Me	2-Thienyl	<i>t</i> -Bu	44%
7	Et	4-MeOC <sub>6</sub> H <sub>4</sub>	<i>t</i> -Bu	73%
8	<i>t</i> -Bu	4-MeOC <sub>6</sub> H <sub>4</sub>	<i>t</i> -Bu	73%
9	Me	4-MeOC <sub>6</sub> H <sub>4</sub>	Ph(Me) <sub>2</sub> C	66%
10	Me	4-CF <sub>3</sub> C <sub>6</sub> H <sub>4</sub>	<i>t</i> -Bu	—



Scheme 15

Table 64 Solvent-free photooxygenation of allylic alcohols



Entry	R	Syn–anti d.r.	Yield
1	Et	77 : 23	72%
2	<i>n</i> -Pr	79 : 21	78%
3	<i>n</i> -Bu	79 : 21	78%
4	<i>i</i> -Bu	80 : 20	77%
5	<i>c</i> -Pr	62 : 38	80%
6	<i>c</i> -Hex	88 : 12	65%
7	CH <sub>2</sub> CH=CH <sub>2</sub>	75 : 25	69%

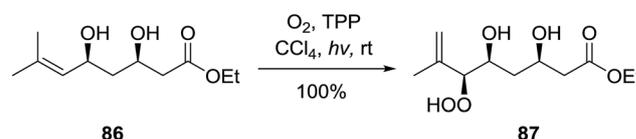
moderate to good yields. The highest yields were recorded from aromatic aldehydes (entry 7).

In their search for novel, herbicidal tetraoxanes, Barbosa *et al.* employed a combination of 30% hydrogen peroxide with concentrated hydrochloric acid as the catalyst to effect the transformation of carbonyls to dihydroperoxides.<sup>139</sup> While these conditions were generally compatible with acyclic ketones (Table 77, entries 1–3), reactions involving aldehydes proved more capricious (entries 5 and 6) with no product being isolated from electron rich substrates (entry 7). Cyclic ketones were also tolerated under these conditions (entries 8–11).

Terent'ev developed a convenient procedure for the preparation of geminal bishydroperoxides by the sulfuric acid-

catalysed reaction of ketones with hydrogen peroxide in THF.<sup>140</sup> *gem*-Bishydroperoxides were synthesised from five- to seven-membered cycloalkanones without the need for additional purification in 80–95% yields (Table 78, entries 4–8). Larger ring sizes were accompanied by decreased yields (entries 9 and 10). Acyclic substrates were also transformed under these conditions (entries 1–3).

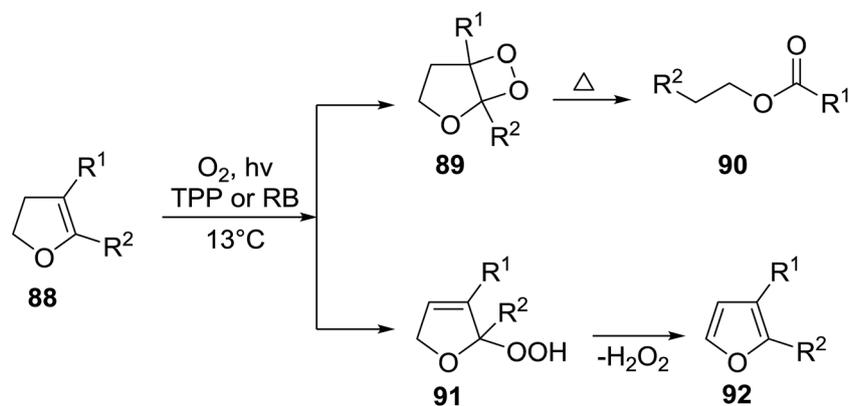
Iskra *et al.* utilised iodine as a catalyst in the formation of *gem*-dihydroperoxides from both ketones and aldehydes.<sup>141,142</sup>



Scheme 16



Table 65 Singlet oxygen reactions of dihydrofurans



Entry	R <sup>1</sup>	R <sup>2</sup>	Product ratio	
			89	91
1	H	H	32%	68%
2	H	CH <sub>3</sub>	52%	48%
3	CH <sub>3</sub>	CH <sub>3</sub>	82%	13%
4	CO <sub>2</sub> CH <sub>3</sub>	CH <sub>3</sub>	4%	82%

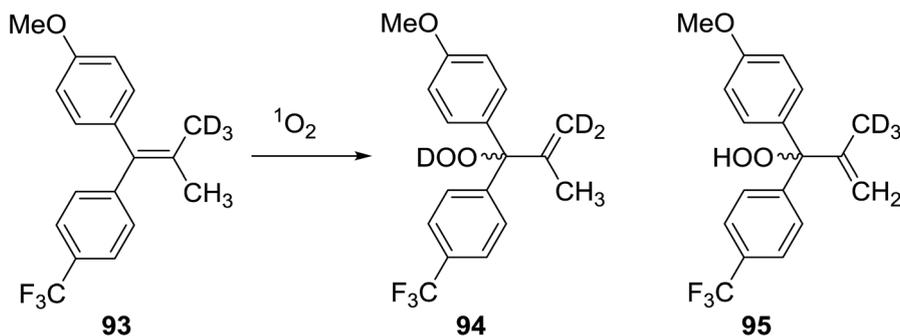
Iodine plays a double role: it both enhances the electrophilic character of the carbonyl atom and also increases the nucleophilic character of hydrogen peroxide. In the absence of iodine, reactions were found to be sluggish or not to proceed at all. Iodine-catalysed hydroperoxidation was effective for acyclic, aliphatic ketones (Table 79, entries 1–4) although lower yields were observed with acyclic, aromatic ketones (entry 4). Hydroperoxidation with cyclic ketones was facile and the

corresponding *gem*-dihydroperoxides were recovered in good to excellent yields (entries 5–8).

Other peroxide sources, such as TBHP, could be substituted for hydrogen peroxide, allowing for the preparation of various alkylperoxide products (Scheme 19).

Building on earlier observations by Itoh *et al.*,<sup>143</sup> Iskra and co-workers reported that cyclic and acyclic ketones could be readily converted to *gem*-dihydroperoxides in 72–99% yields using

Table 66 Influence of solvent and sensitizer on site selectivity



Entry	Solvent	Sensitizer	94 : 95
1	CCl <sub>4</sub>	TPP	46 : 54
2	CHCl <sub>3</sub>	TPP	48 : 52
3	Acetone	RB	49 : 51
4	CH <sub>3</sub> CN	RB	49 : 51
5	CF <sub>3</sub> CH <sub>2</sub> OH	MB	40 : 60
6	MeOH	MB	42 : 58
7	MeOH/D <sub>2</sub> O (4 : 1)	MB	42 : 58



Table 67 Influence of zeolite on product distribution in comparison to solution

Entry	Conditions	Yield 97	Yield 98	Yield 99	Yield 100
1	i-PrOH/Rose Bengal	30%	26%	2%	1.5%
2	Thionin/Na-Y	33%	15%	5%	30%

Table 68 Influence of zeolite type on hydroperoxidation regioselectivity

Entry	R	Condition	Yield 102	Yield 103
1	H	Thionine/CH <sub>3</sub> CN	51%	49%
		RB/CH <sub>3</sub> CN	50%	50%
		NaY/thionine	72%	28%
2	CH <sub>3</sub>	Thionine/CH <sub>3</sub> CN	40%	60%
		NaY/thionine	100%	—
3	Ph	Thionine/CH <sub>3</sub> CN	50%	50%
		RB/CH <sub>3</sub> CN	54%	46%
		LiY/thionine	100%	—
		NaY/thionine	85%	15%
		RbY/thionine	80%	20%
4	4-Me-C <sub>6</sub> H <sub>4</sub>	CsY/thionine	66%	34%
		RB/CH <sub>3</sub> CN	56%	44%
		LiY/thionine	100%	—
		NaY/thionine	100%	—
		RbY/thionine	94%	6%
5	4-MeO-C <sub>6</sub> H <sub>4</sub>	CsY/thionine	92%	8%
		RB/CH <sub>3</sub> CN	52%	48%
		LiY/thionine	100%	—
		NaY/thionine	100%	—
		RbY/thionine	100%	—
		CsY/thionine	100%	—

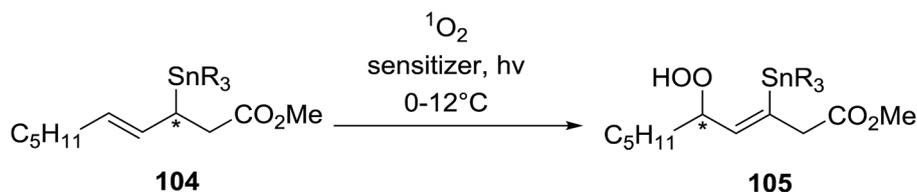
aqueous hydrogen peroxide without the need for a catalyst (Table 80, entries 1–12). They discovered the reaction outcome was highly dependent on the concentration of the hydrogen peroxide solution, and that maximum yields were achieved following azeotropic distillation of water from an acetonitrile solution of 30% aqueous hydrogen peroxide and the starting ketone. It is likely that the process of azeotropic evaporation facilitates *in situ* concentration of 30% hydrogen peroxide to

~100% hydrogen peroxide and that the elimination of water is accompanied by simultaneous peroxidation of the carbonyl group. Recent computational studies on the catalyst-free preparation of *gem*-dihydroperoxides offer additional insight into this chemistry.<sup>144</sup>

Wu and co-workers have successfully employed urea-hydrogen peroxide (UHP) as a peroxide source in the synthesis of bioactive spriperoxides.<sup>145</sup> It was found that hydroperoxidation of the

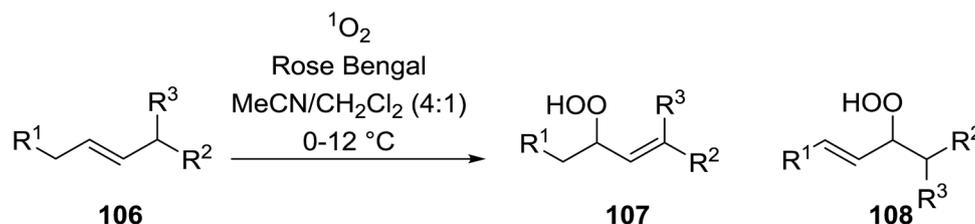


Table 69 Influence of stannane directing groups on photooxygenation selectivity



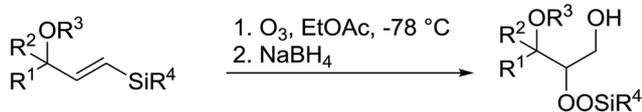
Entry	Solvent	R	Sensitizer	Yield	ee
1	CH <sub>2</sub> Cl <sub>2</sub>	Bu	TPP	52%	80% ( <i>R</i> )
2	CH <sub>2</sub> Cl <sub>2</sub> /MeCN	Bu	RB	52%	80% ( <i>R</i> )
3	CH <sub>2</sub> Cl <sub>2</sub> /MeCN	Ph	RB	60%	86% ( <i>S</i> )

Table 70 Directing effect of alkylsilanes



Entry	R <sup>1</sup>	R <sup>2</sup>	R <sup>3</sup>	Z-Vinylsilane 107	E-Alkene 108
1	( <i>E</i> )-C <sub>4</sub> H <sub>9</sub>	CH <sub>2</sub> CO <sub>2</sub> Me	SiMe <sub>3</sub>	40%	12%
2	( <i>E</i> )-C <sub>3</sub> H <sub>7</sub>	CO <sub>2</sub> Me	SiMe <sub>3</sub>	38%	—
3	( <i>E</i> )-C <sub>3</sub> H <sub>7</sub>	CH <sub>2</sub> OH	SiMe <sub>3</sub>	60%	—
4	( <i>Z</i> )-C <sub>3</sub> H <sub>7</sub>	CO <sub>2</sub> Et	SiPhMe <sub>2</sub>	15%	45%
5	( <i>Z</i> )-C <sub>3</sub> H <sub>7</sub>	CH <sub>2</sub> OH	SiPhMe <sub>2</sub>	14%	44%

ketone group was facile by virtue of a  $\gamma$ -hydroxy substituent, as it resulted in the formation of a stable, five-membered hemiketals (Table 81, entries 1–3). Subsequent addition of mild base to the hemiketals effected an intramolecular Michael addition and formation of stable, spiroperoxide products.

Table 71 Peroxidation of  $\gamma$ -silyl allylic alcohols with ozone

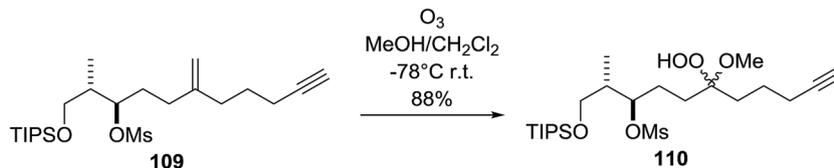
Entry	R <sup>1</sup>	R <sup>2</sup>	R <sup>3</sup>	R <sup>4</sup>	Yield (%)	d.r.
1	Me	Me	H	<i>t</i> -BuMe <sub>2</sub>	73%	
2	Me	Me	H	<i>t</i> -BuPh <sub>2</sub>	70%	
3	H	H	TBS	<i>t</i> -BuPh <sub>2</sub>	90%	
4	Me	H	TMS	<i>i</i> -Pr <sub>3</sub>	67%	58 : 42
5	Et	H	TMS	<i>i</i> -Pr <sub>3</sub>	78%	67 : 33
6	<i>c</i> -Hex	H	TMS	<i>i</i> -Pr <sub>3</sub>	84%	72 : 28
7	<i>t</i> -Bu	H	TMS	<i>i</i> -Pr <sub>3</sub>	71%	>99 : 1

Singh *et al.* used a combination of ethereal hydrogen peroxide and triflic acid to convert quinoxaline acetals to the corresponding hydroperoxy-hemiacetals.<sup>146</sup> The use of mild conditions allowed for the preparation of the target compounds in good yields of 75% and 70% for the phenyl and 1-naphthyl substituted derivatives respectively (Scheme 20).

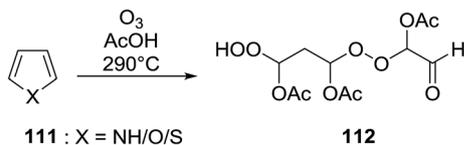
Szechner *et al.* reported the transformation of 2-deoxysugar glycosides to the corresponding glycosyl hydroperoxides (Table 82).<sup>147</sup> The oxidation was performed using two different procedures, either hydrogen peroxide in *tert*-butyl alcohol (Method A) or ethereal hydrogen peroxide (Method B). Mixtures of anomeric hydroperoxides were formed and the ratio of  $\alpha$  :  $\beta$  anomers was calculated using the integration of the signals in the <sup>1</sup>H-NMR spectra. Overall, oxidation of glycosides of *lyxo* configuration (entries 1, 3, 5) was more selective than that of their *arabino* counterparts (entry 2, 4, 6). Additionally, it was observed that Method B gave over 90%  $\alpha$ -selectivity in *lyxo* series and also slightly better selectivity in *arabino* series.

Terent'ev *et al.* have investigated the catalytic ability of a range of protic and Lewis acids to effect the conversion of acetals to *gem*-dialkylperoxides. They found fluoroboric acid to be the most active catalyst overall. Several cyclic dimethyl



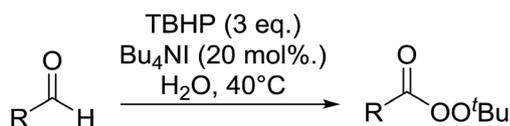


Scheme 17



Scheme 18

Table 72 C–H oxidation of aldehydes



Entry	R	Yield
1	Ph	84%
2	4-MeC <sub>6</sub> H <sub>4</sub>	72%
3	3-MeC <sub>6</sub> H <sub>4</sub>	67%
4	Naphthyl	88%
5	4-MeOC <sub>6</sub> H <sub>4</sub>	52%
6	4-MeSC <sub>6</sub> H <sub>4</sub>	69%
7	4-FC <sub>6</sub> H <sub>4</sub>	75%
8	4-BrC <sub>6</sub> H <sub>4</sub>	77%
9	4-ClC <sub>6</sub> H <sub>4</sub>	84%
10	3-ClC <sub>6</sub> H <sub>4</sub>	68%
11	2-ClC <sub>6</sub> H <sub>4</sub>	79%
12	2-BrC <sub>6</sub> H <sub>4</sub>	75%
13	2-FC <sub>6</sub> H <sub>4</sub>	75%
14	3-PhOC <sub>6</sub> H <sub>4</sub>	90%
15	2-F <sub>3</sub> CC <sub>6</sub> H <sub>4</sub>	58%
16	4-TsOC <sub>6</sub> H <sub>4</sub>	67%
17	4-MeO <sub>2</sub> CC <sub>6</sub> H <sub>4</sub>	54%
18	Thienyl	84%
19	Cyclohexyl	43%

acetals of various ring sizes were converted to the corresponding *gem*-dialkylperoxides using either aqueous or ethereal solutions of TBHP with increasing ring size leading to a fall in yields (Table 83, entries 1–9).<sup>148</sup> For aqueous solutions, the addition of calcium chloride as drying agent led to a noticeable improvement in yields (entry 6 vs. 7, 8 vs. 9). A similar effect was observed with acyclic acetals as starting materials (Table 84, entry 3 vs. 4, 5 vs. 6).

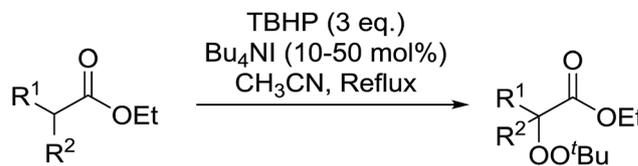
The transformation of enol ethers is also feasible under these conditions. Treatment of **120a** with aqueous TBHP in the presence of fluoroboric acid afforded **121a** in 85% yield, comparable to that obtained from the corresponding cyclic

acetal (Scheme 21). Boron trifluoride-catalysed conversion of enol ether **120b** furnished only 16% of **121b**, in contrast to a 69% yield from the equivalent dimethyl acetal (Table 83, entry 9).

In related work, Terent'ev *et al.* demonstrated that enol ethers may be transformed into 2-iodoketones using a combination of iodine and hydrogen peroxide.<sup>149</sup> These reactions proceed *via* 2-iodo-1-methoxy hydroperoxide intermediates which are stable and isolable compounds. Accordingly, a range of enol ethers were treated with I<sub>2</sub>/H<sub>2</sub>O<sub>2</sub> affording a mixture of peroxides and ketones in almost equal yields after six hours (Table 85, entries 1–6). It was found that increasing the number of equivalents of iodine from 1 to 2.5 favoured formation of the 2-iodoketones with only trace amounts of the peroxides remaining.

The same group also studied the peroxidation of bicyclic enol ethers featuring an endocyclic oxygen atom.<sup>150</sup> They discovered that treatment of bicyclic enol ethers with I<sub>2</sub>/H<sub>2</sub>O<sub>2</sub> led to the formation of iodohydroperoxides (Table 86, entries 1 and 2). By contrast, the use of I<sub>2</sub>/TBHP gave peroxidated

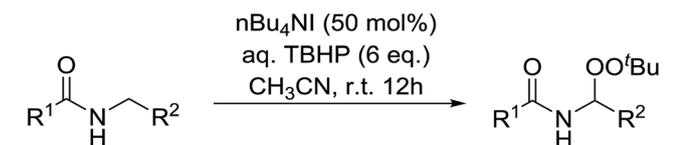
Table 73 Peroxidation of malonates, β-ketoesters and cyanoacetic esters



Entry	R <sup>1</sup>	R <sup>2</sup>	Yield
1	CO <sub>2</sub> Et	Me	76%
2	CO <sub>2</sub> Et	Et	73%
3	CO <sub>2</sub> Et	<i>n</i> -Bu	83%
4	CO <sub>2</sub> Et	Bn	85%
5	CO <sub>2</sub> Et	CH <sub>2</sub> -CH=CH <sub>2</sub>	83%
6	CO <sub>2</sub> Et	Ph	89%
7	CO <sub>2</sub> Et	(CH <sub>2</sub> ) <sub>2</sub> COMe	83%
8	CO <sub>2</sub> Et	(CH <sub>2</sub> ) <sub>2</sub> CN	83%
9	C(O)Me	Me	38%
10	C(O)Me	<i>n</i> -Bu	47%
11	C(O)Me	Bn	35%
12	C(O)Me	(CH <sub>2</sub> ) <sub>2</sub> COMe	33%
13	CN	<i>n</i> -Bu	35%
14	CN	Bn	35%
15	CN	(CH <sub>2</sub> ) <sub>2</sub> CN	31%
16	CN	(CH <sub>2</sub> ) <sub>2</sub> CO <sub>2</sub> Et	42%



Table 74 C–H peroxidation of amides

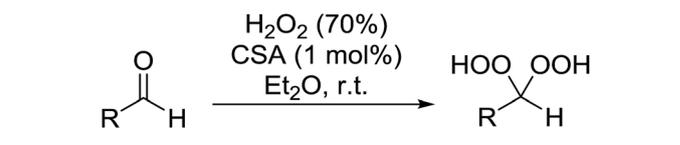


Entry	R <sup>1</sup>	R <sup>2</sup>	Yield
1	2-MeC <sub>6</sub> H <sub>4</sub>	Ph	88%
2	3-MeC <sub>6</sub> H <sub>4</sub>	Ph	76%
3	4-MeC <sub>6</sub> H <sub>4</sub>	Ph	73%
4	4-ClC <sub>6</sub> H <sub>4</sub>	Ph	96%
5	2-Naphthyl	Ph	79%
6	2-Thienyl	Ph	87%
7	Ph-CH=CH	Ph	80%
8	i-Pr	Ph	79%
9	Ph	2-MeOC <sub>6</sub> H <sub>4</sub>	94%
10	Ph	3-MeOC <sub>6</sub> H <sub>4</sub>	76%
11	Ph	4-MeOC <sub>6</sub> H <sub>4</sub>	90%
12	Ph	4-MeC <sub>6</sub> H <sub>4</sub>	90%
13	Ph	4-FC <sub>6</sub> H <sub>4</sub>	66%
14	Ph	4-ClC <sub>6</sub> H <sub>4</sub>	74%
15	Ph	2-Pyridyl	80%
16	Ph	-CH=CH <sub>2</sub>	65%

oxabicycloalkane products exclusively (entries 3–5). The reaction of monocyclic enol ethers was more unpredictable and furnished multiple products.

Hydroperoxy-1'-alkoxyperoxides are versatile intermediates, containing a nucleophilic bishydroperoxide centre as well as

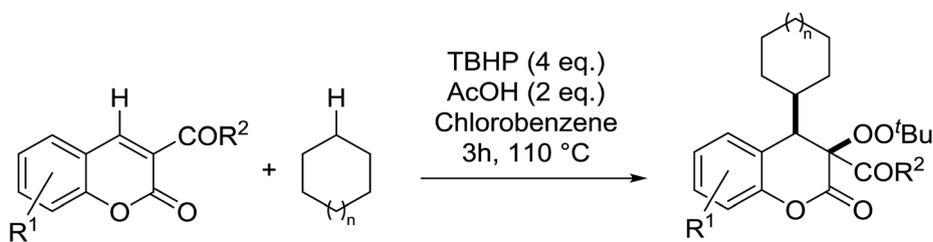
Table 76 Synthesis of primary gem-dihydroperoxides from aldehydes



Entry	R	Time (h)	Yield
1	Me	16	34%
2	Et	16	42%
3	<i>n</i> -Pr	22	63%
4	<i>i</i> -Pr	21	64%
5	<i>t</i> -Bu	40	28%
6	<i>n</i> -Pen	16	44%
7	<i>n</i> -Hep	18	33%
6	Cy	16	44%
7	Ph	16	77%

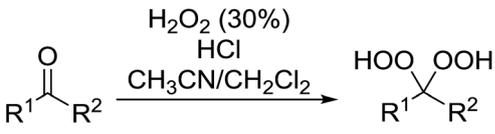
a latent electrophilic monoperoxyacetal centre. Terent'ev *et al.* discovered that the iodine-catalysed reaction of geminal bishydroperoxides with acetals proceeds with the replacement of only one alkoxy group by the peroxide group to give 1-hydroperoxy-1'-alkoxyperoxides in yields of up to 64% with little variation observed with the different substrates (Table 87, entries 1–14).<sup>151</sup> The nature of the solvent, however, had a significant impact on the reaction outcome, with diethyl ether providing yields which were over double those obtained in dichloromethane or methanol. It is likely that diethyl ether acts both as a solvent and an activator for iodine in this system. The use of enol ethers in place of acetals afforded the desired products in comparable yields.

Table 75 Metal-free difunctionalisation of coumarins



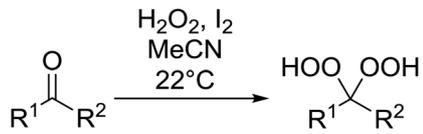
Entry	R <sup>1</sup>	R <sup>2</sup>	<i>n</i>	Yield
1	H	Me	1	65%
2	H	Et	1	65%
3	H	<i>n</i> -Bu	1	59%
4	H	Ph	1	60%
5	6-Cl	Me	1	64%
6	6-Br	Me	1	51%
7	6-NO <sub>2</sub>	Me	1	66%
8	7-MeO	Me	1	44%
9	8-MeO	Me	1	65%
10	6,8-Dichloro	Me	1	57%
11	6,8-Dibromo	Me	1	50%
12	H	Me	0	46%



Table 77 Synthesis of *gem*-dihydroperoxides from ketones and aldehydes


Entry	R <sup>1</sup>	R <sup>2</sup>	Yield
1	Me	Me	62%
2	Et	Et	82%
3	<i>i</i> -Pr	<i>i</i> -Pr	71%
4	<i>n</i> -Bu	<i>n</i> -Bu	55%
5	Ph	H	86%
6	4-Et-C <sub>6</sub> H <sub>4</sub>	H	91%
7	4-MeO-C <sub>6</sub> H <sub>4</sub>	H	—
8	Cyclopentanone		77%
9	Cyclohexanone		75%
10	Cycloheptanone		83%
11	Cyclooctanone		36%

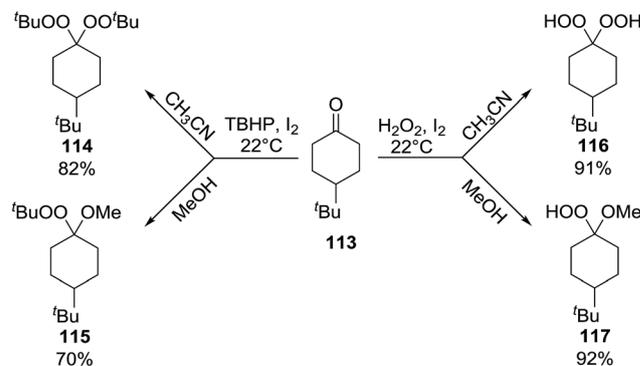
Table 79 Iodine-catalysed synthesis of dihydroperoxides from ketones



Entry	R <sup>1</sup>	R <sup>2</sup>	Yield
1	Et	<i>n</i> -Hep	91%
2	Me	<i>n</i> -Hep	96%
3	<i>n</i> -Bu	<i>n</i> -Bu	78%
4	Ph	Me	78%
5	Cyclopentanone		70%
6	Cycloheptanone		90%
7	Cyclodecanone		60%
8	2-Adamantanone		92%
9	Ph	H	55%
10	4-MeC <sub>6</sub> H <sub>4</sub>	H	78%
11	4-MeOC <sub>6</sub> H <sub>4</sub>	H	78%

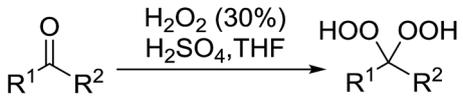
Terent'ev *et al.* have developed a facile route to vicinal iodoperoxyalkanes by the reaction of alkenes with iodine and various hydroperoxides.<sup>152</sup> The best results were obtained with the use of excess iodine, which enables the preparation of the target compounds in yield of up to 70% (Table 88, entries 1–11) along with smaller amounts of the iodohydroxyalkane side products. In addition to hydrogen peroxide and TBHP, 2-hydroperoxytetrahydropyran was also compatible with these conditions. However, the lower reactivity of this particular hydroperoxide necessitated longer reaction times of up to 72 hours (entries 12–15) in comparison to the similar transformation with TBHP (5 hours – entries 1–7) or hydrogen peroxide (3 hours – entries 8–11).

The preparation of peroxides by the displacement of alkyl halides is well established in the literature.<sup>153,154</sup> 2-Methoxyprop-2-yl hydroperoxide, a reagent developed by Dussault and



Scheme 19

Table 78 Sulfuric acid-catalysed reaction of ketones with hydrogen peroxide



Entry	R <sup>1</sup>	R <sup>2</sup>	Time (h)	H <sub>2</sub> O <sub>2</sub> (eq.)	H <sub>2</sub> SO <sub>4</sub> (eq.)	Yield
1	CH <sub>3</sub>	Iso-butyl	3	10	0.5	67%
2	C <sub>5</sub> H <sub>11</sub>	C <sub>5</sub> H <sub>11</sub>	6	10	1.0	43%
3	CH <sub>3</sub>	C <sub>4</sub> H <sub>9</sub>	2	10	0.5	72%
4	Cyclopentanone		2	8	0.3	80%
5	Cyclohexanone		2	8	0.3	81%
6	4-Methylcyclohexanone		2	4	0.3	90%
7	4- <i>t</i> -Butylcyclohexanone		2	8	0.3	95%
8	Cycloheptanone		3	10	0.4	86%
9	Cyclooctanone		3	14	0.8	39%
10	Cyclododecanone		6	14	0.8	12%



Table 80 Catalyst-free synthesis of *gem*-dihydroperoxides

Entry	R <sup>1</sup>	R <sup>2</sup>	H <sub>2</sub> O <sub>2</sub> (eq.)	Time (h)	Temp. (°C)	Yield
1	Me	C <sub>7</sub> H <sub>15</sub>	8	24	40	82%
2	<i>n</i> -Bu	<i>n</i> -Bu	8	24	40	86%
3			4	2	r.t.	80%
4			4	2	r.t.	70%
5			4	5	r.t.	89%
6			8	24	40	99%
7			4	16	r.t.	48%
8			4	24	r.t.	94%
9			8	24	40	78%
10			8	24	r.t.	72%
11			8	24	40	95%



Table 80 (Contd.)

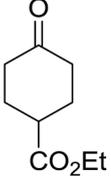
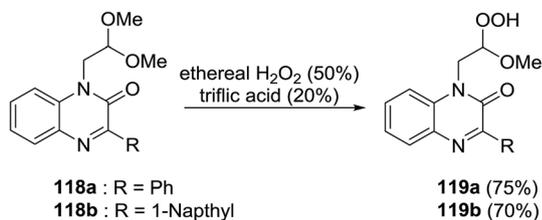
Entry	R <sup>1</sup>	R <sup>2</sup>	H <sub>2</sub> O <sub>2</sub> (eq.)	Time (h)	Temp. (°C)	Yield
12			8	24	40	94%

Table 81 Synthesis of hydroperoxy hemiketals from  $\gamma$ -hydroxyketones

Entry	R	Solvent	Yield
1	CO <sub>2</sub> Et	MeOH	82%
2	CO <sub>2</sub> Bn	MeOH	75%
3	NO <sub>2</sub>	DME	35%



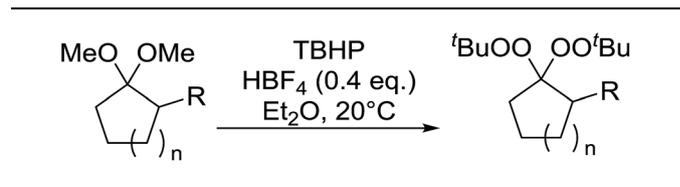
Scheme 20

Sahli,<sup>155</sup> allows for the convenient synthesis of hydroperoxides using this approach. Addition of this reagent to an alkyl halide and cesium hydroxide in dimethylformamide led to formation of the corresponding perketal in generally good yields (Table 89, entries 1–3). Subsequent acid hydrolysis afforded the desired hydroperoxides in equally good yields. Displacement of secondary alkyl bromides was more capricious (entry 4) with the combination of potassium *tert*-butoxide/18-crown-6 providing more reliable results.

The use of polyethylene glycol (PEG) as a phase transfer catalyst for the preparation of dialkyl peroxides has been

Table 82 Synthesis of glycosyl hydroperoxides

Entry	R <sup>1</sup>	R <sup>2</sup>	R <sup>3</sup>	$\alpha$ : $\beta$ (Method A)	$\alpha$ : $\beta$ (Method B)
1	C <sub>7</sub> H <sub>15</sub>	OC <sub>7</sub> H <sub>15</sub>	H	84 : 16	95 : 5
2	C <sub>7</sub> H <sub>15</sub>	H	OC <sub>7</sub> H <sub>15</sub>	55 : 45	65 : 35
3	C <sub>12</sub> H <sub>25</sub>	OC <sub>12</sub> H <sub>25</sub>	H	85 : 15	93 : 7
4	C <sub>12</sub> H <sub>25</sub>	H	OC <sub>12</sub> H <sub>25</sub>	58 : 42	67 : 33
5	C <sub>18</sub> H <sub>31</sub>	OC <sub>18</sub> H <sub>31</sub>	H	87 : 13	98 : 2
6	C <sub>18</sub> H <sub>31</sub>	H	OC <sub>18</sub> H <sub>31</sub>	56 : 44	68 : 32

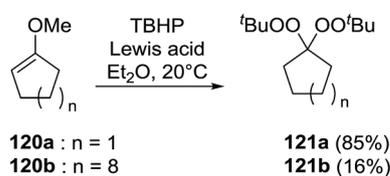
Table 83 Synthesis of *gem*-dialkylperoxides from ring-containing acetals

Entry	<i>n</i>	R	Peroxide solution (eq.)	Yield
1	1	H	Aqueous (2.5)	85%
2	1	<i>n</i> -C <sub>8</sub> H <sub>17</sub>	Aqueous (3.0) + CaCl <sub>2</sub>	33%
3	2	H	Aqueous (2.5)	87%
4	2	H	Ethereal (4.0)	92%
5	3	H	Aqueous (3.0) + CaCl <sub>2</sub>	70%
6	4	H	Aqueous (3.0)	49%
7	4	H	Aqueous (3.0) + CaCl <sub>2</sub>	75%
8	8	H	Aqueous (3.0)	5%
9	8	H	Aqueous (3.0) + CaCl <sub>2</sub>	69%
10	8	<i>n</i> -C <sub>9</sub> H <sub>19</sub>	Aqueous (3.0) + CaCl <sub>2</sub>	19%



Table 84 Synthesis of *gem*-dialkylperoxides from acyclic acetals

Entry	R <sup>1</sup>	R <sup>2</sup>	Peroxide solution (eq.)	Yield
1	<i>n</i> -Oct	H	Aqueous (3.0)	67%
2	<i>n</i> -Oct	H	Aqueous + CaCl <sub>2</sub> (5.0)	70%
3	<i>n</i> -Bu	<i>n</i> -Bu	Aqueous (3.0)	37%
4	<i>n</i> -Bu	<i>n</i> -Bu	Aqueous + CaCl <sub>2</sub> (5.0)	62%
5	<i>i</i> -Bu	Me	Aqueous (3.0)	21%
6	<i>i</i> -Bu	Me	Aqueous + CaCl <sub>2</sub> (3.0)	40%



Scheme 21

Table 85 Reaction of enol ethers with iodine/hydrogen peroxide

Entry	<i>n</i>	R	Yield (peroxide)	Yield (ketone)
1	1	H	33%	40%
2	1	Me	38%	45%
3	1	<i>t</i> -Bu	35%	54%
4	2	H	34%	41%
5	3	H	35%	43%
6	7	H	41%	44%

pioneered by Baj and Siewniak.<sup>156</sup> A triphasic liquid-liquid-liquid system involving cumene hydroperoxide, PEG and an aqueous solution of inorganic base was identified as the optimal setup (Table 90). The reaction proceeded in good yields with various alkyl bromides although the increased steric hindrance associated with branched reagents did result in decreased yields (entries 3 and 5). This methodology also facilitates recovery of the phase transfer catalyst as it forms a separated phase and reuse of the catalyst afforded consistently high yields. The authors have further demonstrated that tetraalkylammonium salts may be used as phase-transfer catalysts *in lieu* of polyethylene glycol.<sup>157</sup>

Table 86 Reaction of cyclic enol ethers with iodine/peroxide system

Entry	<i>n</i>	R	X	Temp. (°C)	Yield
1	1	H	I	-40	82%
2	2	H	I	-40	40%
3	0	<i>t</i> -Bu	H	-70	89%
4	1	<i>t</i> -Bu	H	-70	75%
5	2	<i>t</i> -Bu	H	-70	66%

In a similar vein, Foglia and Silbert employed phase transfer catalysis in the preparation of dialkyl peroxides from alkyl bromides.<sup>158</sup> To counteract the limited solubility of potassium superoxide in polar solvents and its tendency to decompose in hydroxylic solvents, the authors employed a combination of superoxides and tetraethylammonium bromide (TEAB) in dimethylformamide in the transformation of a range of aliphatic alcohol peroxides to symmetrical dialkyl peroxides. Yields were moderate for short chain alkyl bromides but were found to increase with increasing chain length (Table 91, entries 1–8). This methodology was also extended to incorporate secondary alkyl bromides but at the cost of significantly lower yields (entry 9).

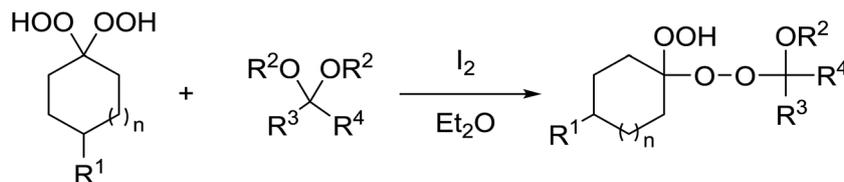
## 6 Enzymatic catalysis

Synthetically useful examples of peroxidation *via* enzymatic catalysis are limited in the literature given that many such processes are substrate dependent. Akakabe *et al.* incubated saturated and unsaturated fatty acids with a crude enzyme from marine green algae, *Ulva pertusa*.<sup>159,160</sup> The corresponding (*R*)-2-hydroperoxy acids were isolated with high enantiopurity (>99% ee) (Table 92, entries 1–6). The reaction was unsuccessful with heptadecanoic acid or stearic acid as starting materials. The authors also found that crude enzymes extracted from either brown or red algae were found to oxidise palmitic acid to the corresponding (*R*)-2-hydroperoxy acid in >99% ee, suggesting that enzymes capable of  $\alpha$ -oxidation are distributed in a variety of organisms.

Lipoxygenase enzymes catalyse the highly enantioselective insertion of <sup>3</sup>O<sub>2</sub> into 1,4-dienes to form lipid peroxides and are important physiological processes which have been widely studied.<sup>161</sup> Soybean lipoxygenase mediates the highly enantioselective and regioselective insertion of oxygen into the  $\omega$ -6 position of polyunsaturated fatty acids to form diene hydroperoxides.<sup>162–166</sup> Lipoxygenase enzymes have also been used in the regioselective synthesis of a diacylglycerophosphocholine hydroperoxide (Scheme 22).<sup>167</sup> Enzymatic peroxidation of linoleic acid **125** with soybean lipoxygenase and subsequent treatment with diazomethane afforded methyl ester **126** in 36%

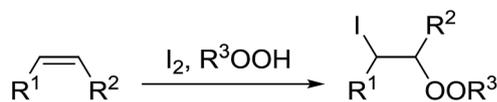


Table 87 Iodine-catalysed reactions of acetals with bishydroperoxides



Entry	<i>n</i>	R <sup>1</sup>	R <sup>2</sup>	R <sup>3</sup>	R <sup>4</sup>	Yield
1	1	H	Et	-(CH <sub>2</sub> ) <sub>4</sub> -		48%
2	1	H	Me	-(CH <sub>2</sub> ) <sub>5</sub> -		45%
3	1	H	Me	-(CH <sub>2</sub> ) <sub>6</sub> -		64%
4	1	H	Et	-(CH <sub>2</sub> ) <sub>6</sub> -		61%
5	1	Me	Me	Me	Me	54%
6	1	Me	Me	Me	C <sub>7</sub> H <sub>15</sub>	55%
7	1	Me	Et	-(CH <sub>2</sub> ) <sub>4</sub> -		59%
8	1	Me	Me	-(CH <sub>2</sub> ) <sub>5</sub> -		54%
9	1	Me	Me	-(CH <sub>2</sub> ) <sub>6</sub> -		60%
10	2	H	Me	Me	Me	64%
11	2	H	Me	Me	C <sub>7</sub> H <sub>15</sub>	63%
12	2	H	Et	-(CH <sub>2</sub> ) <sub>4</sub> -		62%
13	7	H	Me	Me	Me	51%
14	7	H	Me	-(CH <sub>2</sub> ) <sub>5</sub> -		50%

Table 88 Preparation of vicinal iodoperoxides from alkenes

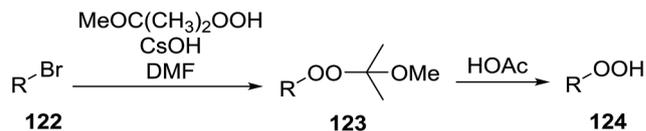


Entry	R <sup>1</sup>	R <sup>2</sup>	R <sup>3</sup>	Yield
1	<i>n</i> -Bu	H	<i>t</i> -Bu	57%
2	<i>n</i> -C <sub>5</sub> H <sub>11</sub>	H	<i>t</i> -Bu	52%
3	<i>n</i> -C <sub>8</sub> H <sub>17</sub>	H	<i>t</i> -Bu	61%
4	<i>n</i> -C <sub>8</sub> H <sub>16</sub> CO <sub>2</sub> Me	H	<i>t</i> -Bu	53%
5	-C <sub>3</sub> H <sub>6</sub> -		<i>t</i> -Bu	68%
6	-C <sub>4</sub> H <sub>8</sub> -		<i>t</i> -Bu	61%
7	-C <sub>6</sub> H <sub>12</sub> -		<i>t</i> -Bu	67%
8	<i>n</i> -Bu	H	H	62%
9	-C <sub>3</sub> H <sub>6</sub> -		H	59%
10	-C <sub>4</sub> H <sub>8</sub> -		H	61%
11	-C <sub>6</sub> H <sub>12</sub> -		H	43%
12	<i>n</i> -Bu	H	Tetrahydropyran-2-yl	31%
13	-C <sub>3</sub> H <sub>6</sub> -		Tetrahydropyran-2-yl	47%
14	-C <sub>4</sub> H <sub>8</sub> -		Tetrahydropyran-2-yl	51%
15	-C <sub>6</sub> H <sub>12</sub> -		Tetrahydropyran-2-yl	37%

overall yield. The enantiomeric excess for this step was not reported.

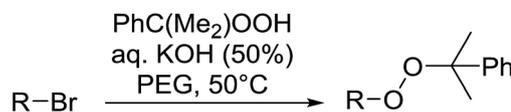
Manganese lipoxygenase (Mn-LO) successfully catalysed the peroxidation of linoleic acid as reported by Hamberg *et al.* (Scheme 23).<sup>168</sup> Two major products were isolated, namely (11*S*)-hydroperoxycatacdecadienoic acid **128** and (13*R*)-hydroperoxycatacdecadienoic acid **129** in a ratio of 1 : 5 – no yields are provided. The reaction proceeds by initial abstraction of

Table 89 Synthesis of hydroperoxides by alkyl halide displacement



Entry	R	Yield 123	Yield 124
1	CH <sub>3</sub> (CH <sub>2</sub> ) <sub>17</sub>	76%	70%
2	CH <sub>3</sub> (CH <sub>2</sub> ) <sub>13</sub>	73%	68%
3	CH <sub>3</sub> (CH <sub>2</sub> ) <sub>11</sub>	72%	65%
4		25%	75%

Table 90 Synthesis of dialkylperoxides from alkyl bromides using phase transfer catalysis



Entry	R	Yield
1	Et	94%
2	<i>n</i> -Pr	96%
3	<i>i</i> -Pr	72%
4	<i>n</i> -Bu	95%
5	<i>sec</i> -Bu	68%
6	<i>n</i> -Pen	92%
7	<i>n</i> -Hex	93%
8	<i>n</i> -Hep	80%

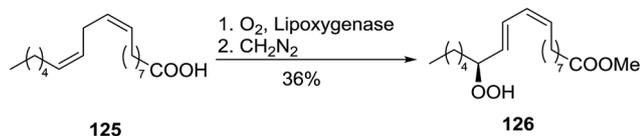


Table 91 Preparation of dialkyl peroxides using phase transfer catalysis

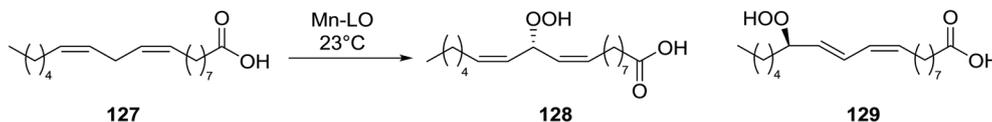
Entry	R	Yield (%)
1	Bu	44%
2	CH <sub>2</sub> =CH(CH <sub>2</sub> ) <sub>3</sub>	54%
3	<i>n</i> -C <sub>6</sub> H <sub>13</sub>	51%
4	<i>n</i> -C <sub>8</sub> H <sub>17</sub>	66%
5	<i>n</i> -C <sub>10</sub> H <sub>21</sub>	71%
6	<i>n</i> -C <sub>12</sub> H <sub>25</sub>	85%
7	<i>n</i> -C <sub>14</sub> H <sub>27</sub>	76%
8	<i>n</i> -C <sub>16</sub> H <sub>31</sub>	87%
9	CH <sub>3</sub> (CH <sub>2</sub> ) <sub>3</sub> (CH <sub>3</sub> )CH	23%

Table 92 Enzymatic peroxidation of saturated and unsaturated fatty acids

Entry	R	ee
1		>99%
2		>99%
3		>99%
4		>99%
5		>99%
6		>99%



Scheme 22



Scheme 23

Table 93 Enzymatic kinetic resolution of hydroperoxides

Entry	R <sup>1</sup>	R <sup>2</sup>	Time (min)	Enantiomeric excess	
				131	132
1	Ph	Me	5	>99% ( <i>S</i> )	>99% ( <i>R</i> )
2	Ph	Et	150	93% ( <i>S</i> )	95% ( <i>R</i> )
3	Ph	<i>n</i> -Pr	90	<5% ( <i>S</i> )	<5% ( <i>R</i> )
4	Ph	<i>i</i> -Pr	180	15% ( <i>R</i> )	14% ( <i>S</i> )
5	Ph	<i>i</i> -Bu	960	37% ( <i>R</i> )	48% ( <i>S</i> )
6	Et	CO <sub>2</sub> Me	60	97% ( <i>R</i> )	97% ( <i>S</i> )
7	<i>i</i> -Pr	CO <sub>2</sub> Me	60	79% ( <i>R</i> )	64% ( <i>S</i> )

a bisallylic pro-*S*-hydrogen from C11 leading to the formation of a radical. This may be followed by the reversible oxygen insertion to C11 forming the bisallylic hydroperoxide product **128**. Alternatively, oxygen attack at the C13 position leads to irreversible formation of **129**. Other groups have described similar transformations with lipoxygenase enzymes<sup>163,164</sup> including a novel iron mini-lipoxygenase CspLOX2 which catalyses similar reactions.<sup>169</sup>

Horseradish peroxidase was found to be an effective enzyme for the kinetic resolution of hydroperoxides.<sup>170</sup> The hydroperoxide structure influenced not only the enantioselectivity but also the enantiomer preference of the enzyme. For aryl hydroperoxides bearing linear alkyl substituents, the (*S*)-hydroperoxide and (*R*)-alcohol were the preferred products (Table 93, entries 1–3). By contrast, for similar substrates with branched alkyl substituents, the configuration of the products was reversed (entries 4 and 5). Horseradish peroxidase was found to be less substrate specific than other enzymes, with high enantioselectivities also observed across various substrates including, but not limited to,  $\alpha$ -hydroperoxy esters (entries 6 and 7).

## 7 Concluding remarks

As outlined in this review, several successful strategies have been developed to access acyclic peroxides. These include the traditional approaches of metal-catalysed reactions, direct oxidation reactions, enzymatic peroxidations and the ever-increasing role of organocatalysis. While peroxides have shown to be stable to a wide-variety of chemical transformations, this area of research is still in its infancy, with its full synthetic potential yet to be realised.



## Acknowledgements

KOR and HG (IRCGOIPG/2013/113) thank the Irish Research Council for funding. The research leading to these results has received funding from the People Programme (FP7 Marie Skłodowska Curie Actions) under REA grant agreement 272194 (MKG).

## References

- V. M. Dembitsky, T. A. Glorizova and V. V. Poroikov, *Mini-Rev. Med. Chem.*, 2007, **5**, 571–589.
- V. M. Dembitsky, *Eur. J. Med. Chem.*, 2008, **43**, 223–251.
- K. Zmitek, M. Zupan and J. Iskra, *Org. Biomol. Chem.*, 2007, **5**, 3895–3908.
- G. O. Schenck, *Naturwissenschaften*, 1948, **35**, 28–29.
- G. O. Schenck and K. Ziegler, *Naturwissenschaften*, 1944, **32**, 157.
- M. S. Kharasch and A. Fono, *J. Org. Chem.*, 1959, **24**, 72–78.
- A. O. Terent'ev, D. A. Borisov, V. A. Vil and V. M. Dembitsky, *Beilstein J. Org. Chem.*, 2014, **10**, 34–114.
- S. Isayama and T. Mukaiyama, *Chem. Lett.*, 1989, **18**, 573–576.
- M. T. Nojima, T. Kunikawa, S. Masuyama and A. Masuyama, *Org. Lett.*, 2002, **4**, 3595–3598.
- S. Isayama and T. Mukaiyama, *Chem. Lett.*, 1989, **18**, 1071–1074.
- P. M. O'Neill, S. Hindley, M. D. Pugh, J. Davies, P. G. Bray, B. K. Park, D. S. Kapu, S. A. Ward and P. A. Stocks, *Tetrahedron Lett.*, 2003, **44**, 8135–8138.
- T. Tokuyasu, S. Kunikawa, K. J. McCullough, A. Masuyama and M. Nojima, *J. Org. Chem.*, 2004, **70**, 251–260.
- T. Tokuyasu, S. Kunikawa, M. Abe, A. Masuyama, M. Nojima, H.-S. Kim, K. Begum and Y. Wataya, *J. Org. Chem.*, 2003, **68**, 7361–7367.
- J.-M. Wu, S. Kunikawa, T. Tokuyasu, A. Masuyama, M. Nojima, H.-S. Kim and Y. Wataya, *Tetrahedron*, 2005, **61**, 9961–9968.
- P. Ghorai, P. H. Dussault and C. Hu, *Org. Lett.*, 2008, **10**, 2401–2404.
- S. Gemma, E. Gabellieri, S. Sanna Coccone, F. Marti, O. Tagliatalata-Scafati, E. Novellino, G. Campiani and S. Butini, *J. Org. Chem.*, 2010, **75**, 2333–2340.
- S. Gemma, S. Kunjir, S. Sanna Coccone, M. Brindisi, V. Moretti, S. Brogi, E. Novellino, N. Basilico, S. Parapini, D. Taramelli, G. Campiani and S. Butini, *J. Med. Chem.*, 2011, **54**, 5949–5953.
- B. Barnych and J.-M. Vatele, *Org. Lett.*, 2012, **14**, 564–567.
- B. Barnych, B. Fenet and J.-M. Vatele, *Tetrahedron*, 2013, **69**, 334–340.
- S. Isayama, *Bull. Chem. Soc. Jpn.*, 1990, **63**, 1305–1310.
- K. Sugamoto, Y. Matsushita and T. Matsui, *J. Chem. Soc., Perkin Trans. 1*, 1998, 3989–3998.
- Y. Matsushita, K. Sugamoto, T. Nakama and T. Matsui, *J. Chem. Soc., Chem. Commun.*, 1995, **31**, 567–568.
- B. Hurlocker, M. R. Miner and K. A. Woerpel, *Org. Lett.*, 2014, **16**, 4280–4283.
- M. S. Kharasch, P. Pauson and W. Nudenberg, *J. Org. Chem.*, 1953, **18**, 322–327.
- M. S. Kharasch, A. Fono and W. Nudenberg, *J. Org. Chem.*, 1951, **16**, 113–127.
- M. S. Kharasch, W. Nudenberg and G. J. Mantell, *J. Org. Chem.*, 1951, **16**, 524–532.
- M. S. Kharasch, A. Fono, W. Nudenberg and B. Bischof, *J. Org. Chem.*, 1952, **17**, 207–220.
- M. S. Kharasch, A. Fono and W. Nudenberg, *J. Org. Chem.*, 1950, **15**, 748–752.
- M. S. Kharasch, A. Fono and W. Nudenberg, *J. Org. Chem.*, 1950, **15**, 763–774.
- M. S. Kharasch, P. Pauson and W. Nudenberg, *J. Org. Chem.*, 1953, **18**, 322–327.
- M. S. Kharasch, F. S. Arimoto and W. Nudenberg, *J. Org. Chem.*, 1956, **21**, 1556–1565.
- M. S. Kharasch and A. Fono, *J. Org. Chem.*, 1958, **23**, 324–325.
- M. S. Kharasch and G. Sosnovsky, *J. Org. Chem.*, 1958, **23**, 1322–1326.
- M. S. Kharasch and A. Fono, *J. Org. Chem.*, 1959, **24**, 72–78.
- M. S. Kharasch, G. Sosnovsky and N. C. Yang, *J. Am. Chem. Soc.*, 1959, **81**, 5819–5824.
- M. S. Kharasch, A. Fono, W. Nudenberg and A. C. Phoskus, *J. Org. Chem.*, 1950, **15**, 775–781.
- M. S. Kharasch, A. Fono and W. Nudenberg, *J. Org. Chem.*, 1950, **15**, 753–762.
- M. B. Meder and L. H. Gade, *Eur. J. Inorg. Chem.*, 2004, **2004**, 2716–2722.
- M. Schulz, R. Kluge and F. Gadissa Gelalcha, *Tetrahedron: Asymmetry*, 1998, **9**, 4341–4360.
- A. O. Terent'ev, D. A. Borisov, V. V. Chernyshev and G. I. Nikishin, *J. Org. Chem.*, 2009, **74**, 3335–3340.
- A. O. Terent'ev, D. A. Borisov, I. A. Yaremenko, V. V. Chernyshev and G. I. Nikishin, *J. Org. Chem.*, 2010, **75**, 5065–5071.
- A. O. Terent'ev, D. A. Borisov, V. V. Semenov, V. V. Chernyshev, V. M. Dembitsky and G. I. Nikishin, *Synthesis*, 2011, **2011**, 2091–2100.
- F. Minisci, F. Fontana, S. Araneo and F. Recupero, *J. Chem. Soc., Chem. Commun.*, 1994, **1994**, 1823–1824.
- F. Minisci, F. Fontana, S. Araneo, F. Recupero, S. Banfi and S. Quici, *J. Am. Chem. Soc.*, 1995, **117**, 226–232.
- F. Minisci, F. Fontana, S. Araneo, F. Recupero and A. Serri, *J. Chem. Soc., Chem. Commun.*, 1995, **1995**, 1399–1400.
- G. B. Shul'pin, J. Gradinaru and Y. N. Kozlov, *Org. Biomol. Chem.*, 2003, **1**, 3611–3617.
- D. Mandelli, K. C. Chiacchio, Y. N. Kozlov and G. B. Shul'pin, *Tetrahedron Lett.*, 2008, **49**, 6693–6697.
- B. M. Choudary, N. Narender and V. Bhuma, *Synlett*, 1994, **1994**, 641–642.
- M. D. Nikalje and A. Sudalai, *Tetrahedron*, 1999, **55**, 5903–5908.
- T. Nishimura, T. Onoue, K. Ohe, J. I. Tateiwa and S. Uemura, *Tetrahedron Lett.*, 1995, **39**, 4359–4362.
- B. A. Allal, L. El Firdoussi, S. Allaoud, A. Karim, Y. Castanet and A. Mortreux, *J. Mol. Catal. A: Chem.*, 2003, **200**, 177–184.



- 52 J. Q. Yu and E. J. Corey, *Org. Lett.*, 2002, **4**, 2727–2730.
- 53 G. An, W. Zhou, G. Zhang, H. Sun, J. Han and Y. Pan, *Org. Lett.*, 2010, **12**, 4482–4485.
- 54 S. Lee and J. F. Hartwig, *J. Org. Chem.*, 2001, **66**, 3402–3415.
- 55 Y. X. Jia and E. P. Kündig, *Angew. Chem., Int. Ed.*, 2009, **48**, 1636–1639.
- 56 A. O. Terent'ev, M. Y. Sharipov, I. B. Krylov, D. V. Gaidarenko and G. I. Nikishin, *Org. Biomol. Chem.*, 2015, **13**, 1439–1445.
- 57 A. Massa, M. R. Acocella, M. De Rosa, A. Soriente, R. Villano and A. Scettri, *Tetrahedron Lett.*, 2003, **44**, 835–837.
- 58 W. Liu, Y. Li, K. Liu and Z. Li, *J. Am. Chem. Soc.*, 2011, **133**, 10756–10759.
- 59 K. Liu, Y. Li, X. Zheng, W. Liu and Z. Li, *Tetrahedron*, 2012, **68**, 10333–10337.
- 60 J.-K. Cheng and T.-P. Loh, *J. Am. Chem. Soc.*, 2015, **137**, 42–45.
- 61 A. Banerjee, S. K. Santra, A. Mishra, N. Khatun and B. K. Patel, *Org. Biomol. Chem.*, 2015, **13**, 1307–1312.
- 62 W.-C. Yang, S.-S. Weng, A. Ramasamy, G. Rajeshwaren, Y.-Y. Liaob and C.-T. Chen, *Org. Biomol. Chem.*, 2015, **13**, 2385–2392.
- 63 M. J. Fuchter, B. M. Hoffman and A. G. Barrett, *J. Org. Chem.*, 2006, **71**, 724–729.
- 64 S. W. Krabbe, D. T. Do and J. S. Johnson, *Org. Lett.*, 2012, **14**, 5932–5935.
- 65 V. P. Mentz, M. Schulz and R. Kluge, *Arzneim.-Forsch.*, 1987, **37**, 1229–1232.
- 66 H. Nishino, M. Rahman and C. Qian, *Tetrahedron Lett.*, 2003, **44**, 5225–5228.
- 67 H. Nishino and M. Rahman, *Org. Lett.*, 2003, **5**, 2887–2890.
- 68 H. Nishino and M. A. Haque, *Synth. Commun.*, 2012, **42**, 608–619.
- 69 H. Nishino, R. Kumabe, R. Hamada and M. Yakut, *Tetrahedron*, 2014, **70**, 1437–1450.
- 70 X.-F. Xia, S.-L. Zhu, Z. Gu, H. Wang, W. Li, X. Liu and Y.-M. Liang, *J. Org. Chem.*, 2015, **80**, 5572–5580.
- 71 D. Yamamoto, M. Soga, H. Ansai and K. Makino, *Org. Chem. Front.*, 2016, **3**, 1420–1424.
- 72 B. Das, M. Krishnaiah, B. Veeranjanyulu and B. Ravikanth, *Tetrahedron Lett.*, 2007, **48**, 6286–6289.
- 73 K. Khosravi, *Cogent Chem.*, 2015, **1**, 1002339–1002348.
- 74 D. Azarifar, K. Khosravi and F. Soleimanei, *Synthesis*, 2009, **15**, 2553–2556.
- 75 D. Azarifar and K. Khosravi, *J. Iran. Chem. Soc.*, 2011, **8**, 1006–1013.
- 76 P. Ghorai and P. H. Dussault, *Org. Lett.*, 2008, **10**, 4577–4579.
- 77 S. Kyasa, B. W. Puffer and P. H. Dussault, *J. Org. Chem.*, 2013, **78**, 3452–3456.
- 78 A. O. Terent'ev, O. B. Krivykh, I. B. Krylov, Y. N. Ogibin and G. I. Nikishin, *Russ. J. Gen. Chem.*, 2010, **80**, 1667–1671.
- 79 M. Nojima, Y. Hamada, H. Tokuhara, A. Masuyama, H. Kim, K. Ono, N. Ogura and Y. Wataya, *J. Med. Chem.*, 2002, **45**, 1374–1378.
- 80 C.-Y. Tsai, L.-A. Chen and K. Sung, *Can. J. Chem.*, 2012, **90**, 321–325.
- 81 N. Murakami, M. Kawanishi, S. Itagaki, T. Horii and M. Kobayashi, *Tetrahedron Lett.*, 2001, **42**, 7281–7285.
- 82 S. Pramanik and P. Ghorai, *Org. Lett.*, 2013, **15**, 3832–3835.
- 83 S.-I. Murahashi, T. Naota, N. Miyaguchi and S. Noda, *J. Am. Chem. Soc.*, 1996, **118**, 2509–2510.
- 84 S.-I. Murahashi, N. Miyaguchi, S. Noda, T. Naota, A. Fujii, Y. Inubushi and N. Komiya, *Eur. J. Org. Chem.*, 2011, **2011**, 5355–5365.
- 85 M. O. Ratnikov, L. E. Farkas, E. C. McLaughlin, G. Chiou, H. Choi, S. H. El-Khalafy and M. P. Doyle, *J. Org. Chem.*, 2011, **76**, 2585–2593.
- 86 M. O. Ratnikov, L. E. Farkas and M. P. Doyle, *J. Org. Chem.*, 2012, **77**, 10294–10303.
- 87 C. M. Marson, A. Khan and R. A. Porter, *J. Org. Chem.*, 2001, **66**, 4771–4775.
- 88 A. Tarlani, A. Riahi, M. Abedini, M. M. Amini and J. Muzart, *Appl. Catal., A*, 2006, **315**, 150–152.
- 89 M. J. Bourgeois, E. Montaudon and B. Maillard, *Tetrahedron*, 1993, **49**, 2477–2484.
- 90 W. H. Richardson and R. S. Smith, *J. Org. Chem.*, 1968, **33**, 3882–3885.
- 91 Y. Higuchi, K. Matsuyama and T. Komai, *Bull. Chem. Soc. Jpn.*, 1988, **61**, 1821–1823.
- 92 B. Barnych and J.-M. Vatele, *Tetrahedron*, 2012, **68**, 3717–3724.
- 93 A. Waldemar and R. Agustin, *Chem. Commun.*, 1971, **7**, 822–823.
- 94 Y. Tang, Y. Dong, X. Wang, K. Sriraghavan, J. K. Wood and J. L. Vennerstrom, *J. Org. Chem.*, 2005, **70**, 5103–5110.
- 95 Y. Li, H.-D. Hao and Y. Wu, *Org. Lett.*, 2009, **11**, 2691–2694.
- 96 H.-D. Hao, Y. Li, W.-B. Han and Y. Wu, *Org. Lett.*, 2011, **13**, 4212–4215.
- 97 Y.-H. Liu, Z.-H. Zhang and T.-S. Li, *Synthesis*, 2008, **2008**, 3314–3318.
- 98 P. H. Dussault and C. Xu, *Tetrahedron Lett.*, 2004, **45**, 7455–7457.
- 99 P. H. Dussault, T. K. Trullinger and F. Noor-e-Ain, *Org. Lett.*, 2002, **4**, 4591–4593.
- 100 P. Dai, T. K. Trullinger, X. Liu and P. H. Dussault, *J. Org. Chem.*, 2006, **71**, 2283–2292.
- 101 C. W. Jefford, Y. Li, A. Jaber and J. Boukouvalas, *Synth. Commun.*, 1990, **20**, 2589–2596.
- 102 P. H. Dussault, T. K. Trullinger and S. Cho-Shultz, *Tetrahedron*, 2000, **56**, 9213–9220.
- 103 T. Arai, K. Tsuchiya and E. Matsumura, *Org. Lett.*, 2015, **17**, 2416–2419.
- 104 X. Lu, Y. Liu, B. Sun, B. Cindric and L. Deng, *J. Am. Chem. Soc.*, 2008, **130**, 8134–8135.
- 105 L. Hu, X. Lu and L. Deng, *J. Am. Chem. Soc.*, 2015, **137**, 8400–8403.
- 106 K. O'Reilly, M. K. Gupta, H. Gandhi, V. P. Kumar, K. S. Eccles, S. E. Lawrence and T. P. O'Sullivan, *Curr. Org. Chem.*, 2016, **20**, 2633–2638.
- 107 X. Lu and L. Deng, *Org. Lett.*, 2014, **16**, 2358–2361.
- 108 A. Lattanzi, *Adv. Synth. Catal.*, 2008, **350**, 1991–1995.
- 109 W. Zheng, L. Wojtas and J. Antilla, *Angew. Chem., Int. Ed.*, 2010, **49**, 6589–6591.



- 110 X. Feng, Y.-Q. Yuan, H.-L. Cui, K. Jiang and Y.-C. Chen, *Org. Biomol. Chem.*, 2009, **7**, 3660–3662.
- 111 T. J. Fisher and A. E. Mattson, *Org. Lett.*, 2014, **16**, 5316–5319.
- 112 E. D. Couch, T. J. Auvil and A. E. Mattson, *Eur. J. Chem.*, 2014, **20**, 8283–8287.
- 113 Y. Yang, F. Moinodeen, W. Chin, T. Ma, Z. Jiang and C.-H. Tan, *Org. Lett.*, 2012, **14**, 4762–4765.
- 114 A. G. Griesbeck, T. T. El-Idreesy and J. Lex, *Tetrahedron*, 2006, **62**, 10615–10622.
- 115 A. G. Griesbeck and A. Raabe, *Synlett*, 2009, **2009**, 1514–1516.
- 116 K. Gollnick and K. Knutzen-Mies, *J. Org. Chem.*, 1991, **56**, 4017–4027.
- 117 C.-H. Tung, Y.-Z. Chen, L.-Z. Wu, M.-L. Peng, D. Zhang and L.-P. Zhang, *Tetrahedron*, 2006, **62**, 10688–10693.
- 118 M. N. Alberti and M. Orfanopoulos, *Tetrahedron Lett.*, 2006, **62**, 10660–10675.
- 119 M. Stratakis and N. Sofikiti, *J. Chem. Res.*, 2002, **2002**, 374–375.
- 120 M. Stratakis, C. Raptis, N. Sofikiti, C. Tsandarakis, G. Kosmas, I.-P. Zaravinos, D. Kalaitzakis, D. Stavoulakis, C. Baskakis and A. Stathouloupoulou, *Tetrahedron*, 2006, **62**, 10623–10632.
- 121 M. Stratakis, C. Rabalakos, G. Mpourmpakis and G. E. Froudakis, *J. Org. Chem.*, 2003, **68**, 2839–2843.
- 122 M. Stratakis, D. Kalaitzakis, D. Stavroulakis, G. Kosmos and C. Tsangarakis, *Org. Lett.*, 2003, **5**, 3471–3474.
- 123 X. Li and V. Ramamurthy, *J. Am. Chem. Soc.*, 1996, **118**, 10666–10667.
- 124 R. J. Robbins and V. Ramamurthy, *Chem. Commun.*, 1997, **33**, 1071–1072.
- 125 C. Tung, Y. Chen, L. Wu and L. Zhang, *J. Org. Chem.*, 2005, **70**, 4676–4681.
- 126 P. H. Dussault, C. T. Eary, R. J. Lee and U. R. Zope, *J. Chem. Soc., Perkin Trans. 1*, 1999, 2189–2204.
- 127 M. Kimura, G. Lu, H. Iga, M. Tsunenaga, Z. Zhang and Z. Hu, *Tetrahedron Lett.*, 2007, **48**, 3109–3113.
- 128 M. Murakami, K. Sakita, K. Igawa and K. Tomooka, *Org. Lett.*, 2006, **8**, 4023–4026.
- 129 K. Tamooka, M. Murakami and K. Sakita, *Synthesis*, 2008, **10**, 1641–1645.
- 130 C. Xu, C. Schwartz, J. Raible and P. H. Dussault, *Tetrahedron*, 2009, **65**, 9680–9685.
- 131 P. Y. Andreev, *Russ. J. Appl. Chem.*, 2012, **85**, 1395–1398.
- 132 Y. J. Park, J. W. Park and C. H. Jun, *Acc. Chem. Res.*, 2008, **41**, 222–234.
- 133 W. Wei, C. Zhang, Y. Xu and X. Wan, *Chem. Commun.*, 2011, **47**, 10827–10829.
- 134 A. O. Terent'ev, A. T. Zdvizhkov, D. O. Levitsky, F. Fleury, R. A. Pototskiy, A. N. Kulakova and G. I. Nikishin, *Tetrahedron*, 2015, **71**, 8985–8990.
- 135 H. Yu and J. Shen, *Org. Lett.*, 2014, **16**, 3204–3207.
- 136 A. Banerjee, S. K. Santra, N. Khatun, W. Alia and B. K. Patel, *Chem. Commun.*, 2015, **51**, 15422–15425.
- 137 A. Bunge, H.-J. Hamann and J. Liebscher, *Tetrahedron Lett.*, 2009, **50**, 524–526.
- 138 A. Rieche, *Chem. Ber.*, 1931, **64**, 2328–2335.
- 139 R. C. Cusati, L. C. A. Barbosa, C. R. A. Maltha, A. J. Demuner, A. Oliveros-Bastidasc and A. A. Silva, *Pest Manage. Sci.*, 2014, **71**, 1037–1048.
- 140 A. O. Terent'ev, M. M. Platonov, Y. N. Ogibin and G. I. Nikishin, *Synth. Commun.*, 2007, **37**, 1281–1287.
- 141 K. Zmitek, M. Zupan, S. Stavber and J. Iskra, *J. Org. Chem.*, 2007, **72**, 6534–6540.
- 142 K. Zmitek, M. Zupan, S. Stavber and J. Iskra, *Org. Lett.*, 2006, **8**, 2491–2494.
- 143 N. Tada, L. Cui, H. Okubo, H. Miura and A. Itoh, *Chem. Commun.*, 2010, **46**, 1772–1774.
- 144 E. Rozhko, S. Solmi, F. Cavani, A. Albini, P. Righi and D. Ravelli, *J. Org. Chem.*, 2015, **80**, 6425–6431.
- 145 H.-X. Jin, Q. Zhang, H.-S. Kim, Y. Wataya, H.-H. Liu and Y. Wu, *Tetrahedron*, 2006, **62**, 7699–7711.
- 146 N. Chowdhury, M. Gangopadhyay, S. Karthik, N. D. P. Singh, M. Baidya and S. K. Ghosh, *J. Photochem. Photobiol., B*, 2014, **130**, 188–198.
- 147 B. Szechner, A. Jaromin, S. Parapini, N. Basilico, B. Grzeszczyk, B. Furman and M. Chmielewski, *Bioorg. Med. Chem.*, 2015, **23**, 3033–3039.
- 148 A. O. Terent'ev, A. V. Kutkin, N. A. Troizky, Y. N. Ogibin and G. I. Nikishin, *Synthesis*, 2005, **2005**, 2215–2219.
- 149 A. O. Terent'ev, A. M. Borisov, M. M. Platonov, Z. A. Starikova, V. V. Chernyshev, G. I. Nikishin and N. D. Zelinsky, *Synthesis*, 2009, **24**, 4159–4166.
- 150 A. O. Terent'ev, A. T. Zdvizhkov, A. N. Kulakova, R. A. Novikov, A. V. Arzumanyana and G. I. Nikishina, *RSC Adv.*, 2014, **4**, 7579–7587.
- 151 A. O. Terent'ev, M. M. Platonov, I. B. Krylov, V. V. Chernyshev and G. I. Nikishin, *Org. Biomol. Chem.*, 2008, **6**, 4435–4441.
- 152 A. O. Terent'ev, I. B. Krylov, D. A. Borisov and G. I. Nikishin, *Synthesis*, 2007, **19**, 2979–2986.
- 153 F. M. Guerra, E. Zubia, M. J. Ortega, F. J. Moreno-Dorado and G. M. Massanet, *Tetrahedron*, 2010, **66**, 157–163.
- 154 L. Cointeaux, J.-F. Berrien and J. Mayrargue, *Tetrahedron Lett.*, 2002, **43**, 6275–6277.
- 155 P. Dussault and A. Sahli, *J. Org. Chem.*, 1992, **57**, 1009–1012.
- 156 S. Baj and A. Siewniak, *Appl. Catal., A*, 2007, **321**, 175–179.
- 157 S. Baj and A. Siewniak, *Appl. Catal., A*, 2010, **385**, 208–213.
- 158 T. A. Foglia and L. S. Silbert, *Synthesis*, 1992, **1992**, 545–547.
- 159 Y. Akakabe, K. Matsui and T. Kajiwara, *Fish. Sci.*, 2001, **67**, 328–332.
- 160 Y. Akakabe, K. Matsui and T. Kajiwara, *Tetrahedron Lett.*, 1999, **40**, 1137–1140.
- 161 C. Dufour and M. Loonis, *Chem. Phys. Lipids*, 2005, **138**, 60–68.
- 162 P. H. Dussault, T. A. Anderson, M. R. Hayden, K. J. Koeller and Q. Jason Niu, *Tetrahedron*, 1996, **52**, 12381–12398.
- 163 G. Coffa, A. N. Imber, B. C. Maguire, G. Laxmikanthan, C. Schneider, B. J. Gaffney and A. R. Brash, *J. Biol. Chem.*, 2005, **280**, 38756–38766.
- 164 B. Gao, W. E. Boeglin and A. R. Brash, *Biochim. Biophys. Acta, Mol. Cell Biol. Lipids*, 2010, **1801**, 58–63.



- 165 Y. Zheng and A. R. Brash, *J. Biol. Chem.*, 2010, **285**, 39876–39887.
- 166 W. Boeglin, A. Itoh, Y. Zheng, G. Coffa, G. Howe and A. Brash, *Lipids*, 2008, **43**, 979–987.
- 167 N. Baba, K. Yoneda, S. Tahara, J. Iwasa, T. Kaneko and M. Matsuo, *J. Chem. Soc., Chem. Commun.*, 1990, 1281–1282.
- 168 M. Hamberg, C. Su and E. Oliw, *J. Biol. Chem.*, 1998, **273**, 13080–13088.
- 169 A. Andreou, C. Göbel, M. Hamberg and I. Feussner, *J. Biol. Chem.*, 2010, **285**, 14178–14186.
- 170 U. Hoch, W. Adam, R. Fell, C. R. Saha-Möller and P. Schreier, *J. Mol. Catal. A: Chem.*, 1997, **117**, 321–328.

